UNITED STATES SECURITIES AND EXCHANGE COMMISSION

WASHINGTON, D.C. 20549

			<u> </u>
		FORM 10-K	
(Mark One)			
\boxtimes	ANNUAL REPORT PURSUANT TO SECTION 13 OR 15(d)	OF THE SECURITIES EXCHANGE ACT OF	F 1934
		For the fiscal year ended December 31, 202	2
		or	
	TRANSITION REPORT PURSUANT TO SECTION 13 OR	15(d) OF THE SECURITIES EXCHANGE AC	T OF 1934
	For the transit	ion period from to	
		Commission File Number: 001-41546	
	•	Vitesse Energy, In	c.
	(Exact name of registrant as specified in its cha	rter)
	Delaware (State or other jurisdiction of incorporation or organization)		88-3617511 (I.R.S. Employer Identification No.)
	9200 E. Mineral Avenue, Suite 200 Centennial, Colorado		80112
	(Address of principal executive offices)		(Zip Code)
		(720) 361-2500	
		(Registrant's telephone number, including area code	
		Securities registered pursuant to Section 12(b) of the A	Let:
	Title of each class	Trading Symbol(s)	Name of each exchange on which registered
	Common Stock, par value \$0.01 per share	VTS	The New York Stock Exchange
	ndicate by check mark if the registrant is a well-known seasoned issuer, as defined indicate by check mark if the registrant is not required to file reports pursuant to Sec		Act; None
Ir		filed by Section 13 or 15(d) of the Securities Exchange Act	of 1934 during the preceding 12 months (or for such shorter period that the registrant was required
Ir			ale 405 of Regulation S-T (§ 232.405 of this chapter) during the preceding 12 months (or for suc
	ndicate by check mark whether the registrant is a large accelerated filer, an accele ller reporting company," and "emerging growth company" in Rule 12b-2 of the Ex		any, or an emerging growth company. See the definitions of "large accelerated filer," "accelerated
	Large accelerated filer	☐ Accelerated filer	
	Non-accelerated filer		
		Emerging growth company	
I Exchange A		ed not to use the extended transition period for complying	with any new or revised financial accounting standards provided pursuant to Section 13(a) of the
	ndicate by check mark whether the registrant has filed a report on and attestation the registered public accounting firm that prepared or issued its audit report. \Box	to its management's assessment of the effectiveness of its in	ternal control over financial reporting under Section 404(b) of the Sarbanes-Oxley Act (15 U.S.C

	If securities are registered pursuant to Section 12(b) of the Act, indicate by check mark whether the financial statements of the registrant included in the filing reflect the correction of an error to previously issued financial statements.
	Indicate by check mark whether any of those error corrections are restatements that required a recovery analysis of incentive-based compensation received by any of the registrant's executive officers during the relevant recovery period pursuant
to 8240.	10D-1(b).

Indicate by check mark whether the registrant is a shell company (as defined in Rule 12b-2 of the Exchange Act). Yes \square N \boxtimes

As of June 30, 2022 (the last business day of the registrant's second fiscal quarter), there was public market for the registrant's common stock. The registrant's common stock began trading on the New York Stock Exchange on January 17, 2023.

 $As of February 1, 2023, the \ registrant \ had \ 28,524,435 \ shares \ of \ common \ stock, \$0.01 \ par \ value \ per \ share, outstanding.$

DOCUMENTS INCORPORATED BY REFERENCE

None.

TABLE OF CONTENTS

		Cautionary Statement Concerning Forward-Looking Statements	4
		Glossary and Presentation	5
PART I			
	Items 1 and 2.	Business and Properties	9
	Item 1A.	Risk Factors	28
	Item 1B.	Unresolved Staff Comments	52
	Item 3.	Legal Proceedings	52
	Item 4.	Mine Safety Disclosures	52
PART II			
	Item 5.	Market for Registrant's Common Equity, Related Stockholder Matters and Issuer Purchases of Equity Securities	53
	Item 6.	Reserved	54
	Item 7.	Management's Discussion and Analysis of Financial Condition and Results of Operations	54
	Item 7A.	Quantitative and Qualitative Disclosures About Market Risk	72
	Item 8.	Financial Statements and Supplementary Data	74
	Item 9.	Changes in and Disagreements With Accountants on Accounting and Financial Disclosures	74
	Item 9A.	Control and Procedures	74
	Item 9B.	Other Information	74
	Item 9C.	Disclosure Regarding Foreign Jurisdiction that Prevent Inspections	74
PART III			
	Item 10.	Directors, Executive Officers and Corporate Governance	75
	Item 11.	Executive Compensation	81
	Item 12.	Security Ownership of Certain Beneficial Owner and Management and Related Stockholder Matters	86
	Item 13.	Certain Relationships and Related Transactions, and Director Independence	88
	Item 14.	Principal Accounting Fees and Services	92
PART IV			
	Item 15.	Exhibits, Financial Statement Schedules	93
	Item 16.	Form 10-K Summary	94
Signatures			

CAUTIONARY STATEMENT CONCERNING FORWARD-LOOKING STATEMENTS

The information in this Form 10-K contains statements which, to the extent they are not statements of historical or present fact, constitute "forward-looking statements" under the securities laws. These forward-looking statements are intended to provide management's current expectations or plans for our future operating and financial performance, based on assumptions currently believed to be valid. Forward-looking statements can be identified by the use of words such as "believe," "expect," "expectations," "plans," "strategy," "prospects," "estimate," "project," "target," "anticipate," "will," "should," "see," "guidance," "outlook," "confident" and other words of similar meaning in connection with a discussion of future operating or financial performance. Forward-looking statements may include, among other things, statements relating to future earnings, cash flow, results of operations, uses of cash, tax rates and other measures of financial performance or potential future plans, strategies or transactions of Vitesse, and other statements that are not historical facts. Forward-looking statements are not guarantees of future results and conditions, but rather are subject to numerous assumptions, risks, and uncertainties that may cause actual future results to be materially different from those contemplated, projected, estimated, or budgeted. Such assumptions, risks, uncertainties and other factors include, but are not limited to, the following:

- the timing and extent of changes in oil and natural gas prices;
- our ability to successfully implement our business plan;
- the pace of our operators' drilling and completion activity on our properties, including in connection with refrac campaigns and extended length three-mile lateral infills;
- our operators' ability to complete projects on time and on budget;
- · uncertainties about estimates of reserves, identification of drilling locations and the ability to add reserves in the future;
- · our ability to complete acquisitions;
- actions taken by third-party operators, processors, transporters and gatherers;
- natural disasters, adverse weather conditions, war (such as the ongoing military conflict in Ukraine), financial or political instability, casualty losses and other matters beyond our control;
- the impact of the COVID-19 pandemic and the measures implemented to contain it;
- changes in general economic conditions;
- our ability to achieve the benefits that we expect to achieve as an independent publicly traded company;
- the qualification of the Distribution and certain related transactions as tax-free under the Code;
- inflation;
- infrastructure constraints and related factors affecting our properties;
- competitive conditions in our industry;
- the effects of existing and future laws and governmental regulations;
- the availability and price of oil and natural gas to the consumer compared to the price of alternative and competing fuels:
- · operating hazards and other risks incidental to gathering, storing and transporting oil and natural gas;
- restrictions in our Revolving Credit Facility;
- · interest rates;
- the effects of ongoing or future litigation;
- · cyber-related risks;
- changes in insurance markets impacting costs and the level and types of coverage available;
- climate change and the physical and financial risks associated with fluctuating regional and global weather conditions or patterns;
- · energy efficiency and technology trends;
- competition from the same and alternative energy sources;
- changes in the availability and cost of capital;
- · large customer defaults;
- · labor relations; and
- · changes in tax status.

The above list of factors is not exhaustive. For additional information on identifying factors that may cause actual results to vary materially from those stated in forward-looking statements, see the discussion under the section Part I, Item 1A. Risk Factors. Any forward-looking statements, express or implied, included in this Annual Report on Form 10-K are expressly qualified in their entirety by this cautionary statement. This cautionary statement should also be considered in connection with any subsequent written or oral forward-looking statements that we or persons acting on our behalf may issue. Any forward-looking statement that we make in this Form 10-K speaks only as of the date on which it was made. Except as otherwise required by applicable law, we expressly disclaim any obligation to, update or alter our forward-looking statements, whether as a result of new information, subsequent events or otherwise.

GLOSSARY

In this Form 10-K, unless the context otherwise requires:

- "3B Energy" refers to 3B Energy, LLC, the holder of a minority of the equity interests in Vitesse Energy prior to the Pre-Spin-Off Transactions and an entity owned by Bob Gerrity, our Chief Executive Officer and Chairman of our Board, and Brian Cree, our President;
- "Amended and Restated Bylaws" refers to the bylaws of Vitesse effective as of January 13, 2023;
- "Amended and Restated Certificate of Incorporation" refers to the certificate of incorporation of Vitesse effective as of January 12, 2023;
- "Basin" refers to a large natural depression on the earth's surface in which sediments generally brought by water accumulate;
- the "Board" refers to our board of directors;
- "Bbl" refers to one stock tank barrel, of 42 U.S. gallons liquid volume, used herein in reference to oil, condensate or NGLs;
- "BLM" refers to the Bureau of Land Management;
- "Boe" refers to barrels of oil equivalent, calculated by converting natural gas to oil equivalent barrels at a ratio of six Mcf of natural gas to one Bbl of oil;
- "Boe/d" refers to one Boe per day;
- "Btu" refers to a British thermal unit, which is the quantity of heat required to raise the temperature of one pound of water by one degree Fahrenheit;
- "completion" refers to the process of preparing an oil and natural gas wellbore for production through the installation of permanent production equipment, as well as perforation and fracture stimulation to optimize production of oil, natural gas and/or NGLs;
- "condensate" refers to a mixture of hydrocarbons that exists in the gaseous phase at original reservoir temperature and pressure, but that, when produced, is in the liquid phase at surface pressure and temperature;
- "CAA" refers to the Clean Air Act;
- "Cawley" refers to Cawley, Gillespie & Associates, Inc.;
- "CERCLA" refers to the Comprehensive Environmental, Response, Compensation, and Liability Act;
- "CFTC" refers to the Commodities Futures Trading Commission;
- the "Code" refers to the Internal Revenue Code of 1986, as amended;
- the "Corps" refers to the United States Army Corps of Engineers;
- "COVID-19" refers to the SARS-CoV-2 novel coronavirus and known variants;
- "CWA" refers to the Federal Water Pollution Control Act of 1972;
- "DGCL" refers to the General Corporation Law of the State of Delaware;
- "differential" refers to an adjustment to the price of oil or natural gas from an established spot market price to reflect differences in the quality and/or location of oil or natural gas;
- the "Distribution" refers to the transaction on January 13, 2023 in which Jefferies distributed to its shareholders all outstanding shares of our common stock held by Jefferies;
- the "Distribution Date" refers to the date on which the Distribution occurred;
- the "Dodd-Frank Act" refers to the Dodd-Frank Wall Street Reform and Consumer Protection Act;
- the "DOI" refers to the Department of the Interior;
- "dry hole" refers to a well found to be incapable of producing oil and natural gas in sufficient quantities to justify completion;
- the "EPA" refers to the Environmental Protection Agency;
- the "ESA" refers to the Endangered Species Act;
- "ESG" refers to environmental, social and governance;
- "Exchange Act" refers to the Securities Exchange Act of 1934;
- "FERC" refers to the Federal Energy Regulatory Commission;
- "FTC" refers to the Federal Trade Commission;
- "GAAP" refers to accounting principles generally accepted in the United States;
- "Gerrity Bakken" refers to Gerrity Bakken, LLC, the holder of a minority of the equity interests in Vitesse Oil and an entity owned by Bob Gerrity, our Chief Executive Officer and a member of our Board;
- "GHGs" refer to greenhouse gases;
- "gross acres" refers to the total acres in which a working interest is owned;
- "gross wells" refers to the total wells in which a working interest is owned;
- "IPOs" refer to initial public offerings;
- "IRS" refers to the Internal Revenue Service;
- "IRS Ruling" refers to a private letter ruling being sought by Jefferies from the IRS;

- "Jefferies" refers to Jefferies Financial Group Inc. and its consolidated subsidiaries other than, for all periods following the Spin-Off, Vitesse, unless the context requires otherwise:
- "Jefferies Board" refers to Jefferies' board of directors;
- "Jefferies Capital Partners" refers to Jefferies Capital Partners V L.P. and Jefferies SBI USA Fund L.P., collectively, the holders of a majority of the equity interests in Vitesse Oil and entities in which Jefferies holds an indirect limited partner interest;
- "Jefferies Parties" refers to Jefferies and certain of its affiliates;
- "MBbls" refers to one thousand barrels of oil or NGLs;
- "MBoe" refers to one thousand barrels of oil equivalent;
- "Mcf" refers to one thousand cubic feet of natural gas;
- "MMBoe" refers to one million barrels of oil equivalent;
- "MMBtu" refers to one million British thermal units;
- "MMcf" refers to one million cubic feet of natural gas;
- "net acres" refers to the sum of the fractional working interests owned in gross acres (e.g., a 10% working interest in a lease covering 1,280 gross acres is equivalent to 128 net acres):
- "net wells" refers to wells that are deemed to exist when the sum of fractional ownership working interests in gross wells equals one;
- "NAAQS" refers to National Ambient Air Quality Standards;
- "NEPA" refers to the National Environmental Policy Act;
- "NGLs" refer to natural gas liquids;
- "NSPS" refers to New Source Performance Standards;
- "NYMEX" refers to the New York Mercantile Exchange;
- "NYSE" refers to the New York Stock Exchange;
- "OPEC" refers to the Organization of Petroleum Exporting Countries;
- "OPA" refers to the Oil Pollution Act of 1990;
- "OTC" refers to the over-the-counter market:
- "PDP" or "proved developed producing" refers to proved reserves that can be expected to be recovered through existing wells with existing equipment and operating methods;
- "PDNP" or "proved developed non-producing" refers to proved reserves that are developed behind pipe and are expected to be recovered from zones in existing wells that will require additional completion work or future recompletion prior to the start of production;
- "PHMSA" refers to the Pipeline and Hazardous Materials Safety Administration;
- "possible reserves" refers to the additional reserves which analysis of geoscience and engineering data suggest are less likely to be recoverable than probable reserves;
- "Pre-Spin-Off Transactions" refers to the series of transactions, including Vitesse's acquisitions of Vitesse Energy and Vitesse Oil, consummated prior to the Distribution:
- "Prior Revolving Credit Facility" refers to Vitesse Energy's Amended and Restated Credit Agreement, dated as of April 29, 2022, as amended from time to time, among Vitesse Energy, as borrower, Wells Fargo Bank, N.A., as administrative agent, and the lenders party thereto;
- "probable reserves" refers to the additional reserves which analysis of geoscience and engineering data indicate are less likely to be recovered than proved reserves but which, together with proved reserves, are as likely as not to be recovered;
- "productive well" refers to a well that is found to be capable of producing oil and natural gas in sufficient quantities such that proceeds from the sale of the production exceed production expenses and taxes;
- "proved developed reserves" refers to proved reserves that can be expected to be recovered through existing wells with existing equipment and operating methods or in which the cost of new equipment or operating methods is relatively minor compared to the cost of a new well;
- "proved reserves" refers to the quantities of oil and natural gas, which, by analysis of geoscience and engineering data, can be estimated with reasonable certainty to be economically producible, from a given date forward, from known reservoirs, and under existing economic conditions, operating methods, and government regulations, prior to the time at which contracts providing the right to operate expire, unless evidence indicates that renewal is reasonably certain, regardless of whether deterministic or probabilistic methods are used for the estimation. The project to extract the hydrocarbons must have commenced or the operator must be reasonably certain that it will commence the project within a reasonable time:
- "PUD" or "proved undeveloped" refers to proved reserves that are expected to be recovered from new wells on undrilled acreage, or from existing wells where a relatively major expenditure is required for development. Reserves on undrilled acreage are limited to those drilling units offsetting productive units that are reasonably certain of production when drilled. Undrilled locations can be classified as having undeveloped reserves only if a development plan has been adopted indicating that they are scheduled to be drilled within five years unless specific circumstances justify a longer

time. Under no circumstances shall estimates of proved undeveloped reserves be attributable to any acreage for which an application of fluid injection or other improved recovery technique is contemplated, unless such techniques have been proved effective by actual projects in the same reservoir or an analogous reservoir, or by other evidence using reliable technology establishing reasonable certainty:

- "RCRA" refers the Federal Resource Conservation and Recovery Act;
- "reserves" refers to estimated remaining quantities of oil and gas and related substances anticipated to be economically producible, as of a given date, by application of development projects to known accumulations. In addition, there must exist, or there must be a reasonable expectation that there will exist, the legal right to produce or a revenue interest in the production, installed means of delivering oil and gas or related substances to market, and all permits and financing required to implement the project;
- "Revolving Credit Facility" refers to Vitesse's Second Amended and Restated Credit Agreement, as amended from time to time, among Vitesse, as borrower, Wells Fargo Bank, N.A., as administrative agent, and the lenders party thereto, dated as of January 13, 2023;
- "SDWA" refers to the Safe Drinking Water Act;
- "SEC" refers to the Securities and Exchange Commission;
- "Securities Act" refers to Securities Act of 1933;
- "SOFR" refers to the Secured Overnight Financing Rate;
- the "Spin-Off" refers to our separation on January 13, 2023 from Jefferies and the creation of an independent, publicly traded company, Vitesse, through (1) the Pre-Spin-Off Transactions and (2) the Distribution;
- "Standardized Measure" refers to discounted future net cash flows estimated by applying year-end SEC prices (based on the 12-month unweighted arithmetic average of the first-day-of-the-month oil and natural gas prices for such year-end period) to the estimated future production of year-end proved reserves. Future cash flows are reduced by estimated future production and development costs, including asset retirement obligations, based on year-end costs to determine pre-tax cash inflows. Future income taxes, if applicable, are computed by applying the statutory tax rate to the excess of pre-tax cash flows over our tax basis in the oil and natural gas properties. Future net cash flows after income taxes are discounted using a 10% annual discount rate;
- "Treasury Regulations" refers to final, temporary, and (to the extent they can be relied upon) proposed regulations under the Code, as promulgated from time to time (including corresponding provisions and succeeding provisions);
- "Two-stream basis" refers to the reporting of production or reserve volumes of oil and wet natural gas, where the NGLs have not been removed from the natural gas stream, and the economic value of the NGLs is included in the wellhead natural gas price;
- "Vitesse," "we," "our," "us" and the "Company" (1) when used in the past tense, refer to Vitesse Energy and do not give effect to the consummation of the Pre-Spin-Off Transactions, and (2) when used in the present tense or future tense, refer to Vitesse Energy, Inc. and its consolidated subsidiaries and give effect to the consummation of the Pre-Spin-Off Transactions, in each case unless the context requires otherwise;
- "Vitesse Energy" refers to Vitesse Energy, LLC and its consolidated subsidiaries;
- "Vitesse Energy Finance" refers to Vitesse Energy Finance LLC, the holder of a majority of the equity interests in Vitesse Energy prior to the Pre-Spin-Off Transactions and an indirect wholly owned subsidiary of Jefferies;
- "Vitesse Energy MIUs" refers to management incentive units with respect to Vitesse Energy;
- "Vitesse Oil" refers to Vitesse Oil, LLC;
- "Vitesse Oil MIUs" refers to management incentive units with respect to Vitesse Oil;
- "Vitesse Oil Revolving Credit Facility" refers to Vitesse Oil's Credit Agreement, dated as of July 23, 2015, as amended from time to time, among Vitesse Oil, as borrower, Wells Fargo Bank, N.A., as administrative agent, and the lenders party thereto;
- "VOCs" refers to volatile organic compounds;
- "WOTUS" refers to the waters of the United States; and
- "WTI" refers to West Texas Intermediate.

PRESENTATION OF FINANCIAL AND OPERATING DATA

Unless otherwise indicated, the historical financial information presented in this Form 10-K is that of our predecessor, Vitesse Energy. Also, unless otherwise indicated all references to wells, working interest, royalty interest, or acreage are based on the published information available as of the date indicated, which may not be current. In addition, unless otherwise indicated, the reserve and operational data presented in this Form 10-K is with respect to only the assets of Vitesse Energy prior to giving effect to the Spin-Off. On November 30, 2021, our Board and the Board of Managers of our predecessor approved a change in our predecessor and our fiscal year end from November 30 to December 31. As a result, the 2022 fiscal year began on January 1, 2022 and ended on December 31, 2022 and there was a transition period from December 1, 2021 to December 31, 2021. Information covering such transition period is included in this Form 10-K.

INDUSTRY AND MARKET DATA

This Form 10-K includes information concerning our industry and the markets in which we operate that is based on information from public filings, internal company sources, various third-party sources and management estimates. Management's estimates regarding Vitesse's position, share and industry size are derived from publicly available information and our internal research, and are based on assumptions we made upon reviewing such data and our knowledge of such industry and markets, which we believe to be reasonable. While we are not aware of any misstatements regarding any industry data presented in this Form 10-K and believe such data to be accurate, we have not independently verified any data obtained from third-party sources and cannot assure you of the accuracy or completeness of such data. Such data involve uncertainties and are subject to change based on various factors, including those discussed in the section entitled "Part I, Item 1A, Risk Factors."

PART I

Items 1 and 2. Business and Properties

Overview

We are an independent energy company focused on returning capital to stockholders through owning financial interests as a non-operator in oil and natural gas wells. We engage in the acquisition, development and production of non-operated oil and natural gas properties in the United States that are generally operated by leading oil companies and are primarily in the Bakken and Three Forks formations in the Williston Basin of North Dakota and Montana. We also have properties in the Central Rockies, including the Denver-Julesburg Basin and the Powder River Basin. Since our inception, we have built a strong and diversified asset base through a combination of property acquisitions, development activities and the implementation of proprietary non-operating platforms and processes utilizing our extensive data resources. We believe the location and concentration of our assets in some of North America's leading unconventional oil and natural gas resource plays, along with our technical and data capabilities, provide us with acquisition and development opportunities that will result in significant long-term value.

Vitesse has historically created value by acquiring non-operated minority working and mineral interests in oil and natural gas properties, comprising producing wells, near-term development opportunities and undeveloped acreage, and partnering with premier operators with significant experience in developing and producing oil and natural gas in our core areas. Over the past eight years, we have executed on our technical, data driven, and financially disciplined acquisition and development strategy to build our core position in the Williston Basin and Central Rockies and grow our oil and natural gas production. During that time, we have focused on limiting our downside by maintaining conservative acquisition guidelines, limiting our debt leverage and opportunistically hedging our oil production. As a result, we have been able to preserve value when many independent energy companies were forced into financial recapitalizations and restructurings when commodity prices collapsed in 2014, 2018 and 2020.

With the current oil and natural gas price environment, we are focused on using our cash flow to provide returns of capital to stockholders and maintain or grow our oil and natural gas production by developing our extensive inventory of drilling locations and acquiring both producing wells and new development opportunities, while maintaining a strong balance sheet,.

We owned an average working interest of 2.6% in 5,338 gross (138.0 net) productive wells and royalty interests in an additional 1,005 productive wells as of December 31, 2022. We engage in oil and natural gas well development by participating on a proportionate basis alongside third-party interests in wells drilled and completed in spacing units that include our acreage. As of December 31, 2022, we owned a working interest in 237 gross (5.8 net) wells that were being drilled or completed, and an additional 421 gross (10.0 net) wells that had been permitted for future development by our operating partners. We rely on our operators to propose, permit and initiate the drilling and completion of wells. We assess each drilling and completion opportunity on a case-by-case basis and participate in wells that are expected to meet a desired return based upon estimates of recoverable oil and natural gas reserves, anticipated oil and natural gas prices, the expertise of the operator, and the anticipated completed well cost from each project, as well as other factors.

Our non-operated business model provides us with inherent flexibility regarding the cadence of capital deployment and the agility to allocate a portion of our cash flow to the drilling and completion opportunities that we believe will achieve the highest rate of return. We work with more than 35 experienced operators that provide technical insights and opportunities for additional acquisitions and continued development. In addition, our business model allows us to not be burdened with various contractual arrangements with respect to minimum drilling obligations, and we can avoid exploratory, upfront leasing and infrastructure costs customarily incurred by operators.

Our operators generally market and sell the oil and natural gas extracted from our wells. In addition, these operators coordinate the transportation of oil and natural gas production from wells in which we participate to appropriate pipelines or rail transport facilities pursuant to arrangements that such operators negotiate and maintain with various parties purchasing such production. The price at which our production is sold generally ties to a market spot price, and the differential between the market spot price and our realized sales price represents the embedded transportation and marketing costs of moving the oil and natural gas from the wellhead to the refinery or processing plant. The differential will fluctuate based on availability of pipeline, rail and other transportation methods.

Vitesse is led by a dedicated management team with extensive experience in the energy industry. Our management team includes Bob Gerrity, our Chief Executive Officer, a successful industry leader who was the founder and chief executive officer of Gerrity Oil & Gas Corporation, which pioneered low-cost "reserve manufacturing" in the Wattenberg field of Colorado during the 1990s. Gerrity Oil & Gas Corporation was one of the most active operators in the United States following its IPO in 1990, at times running more than 15 active drilling rigs and completing as many as 500 wells per year. Gerrity Oil & Gas Corporation merged with Snyder Oil Corporation to form Patina Oil & Gas Corporation in 1996, which was later merged with Noble Energy, Inc. in 2005. Today, these former assets comprise a material portion of Chevron Corporation's position in the Denver-Julesburg Basin.

Leveraging his prior experience and acknowledging the trend in advances in shale drilling and completion technologies, Mr. Gerrity believed the shale industry would transition to a reserve manufacturing phase marked by well-capitalized and efficient low-cost operators. In 2013, Mr. Gerrity and Brian Cree, our President and Chief Operating Officer, began to seek out non-operated lease and mineral interests with development opportunities in areas of the Williston Basin that were in the core of the field and operated by premier industry leaders, at which time Jefferies Capital Partners made an initial investment in Vitesse Oil to partially fund the acquisition of non-operated working and mineral interests primarily in undeveloped oil and natural gas assets. In 2014, Messrs. Gerrity and Cree began to see a growing number of acquisition and development opportunities in the Williston Basin, and Jefferies made a direct investment in Vitesse to support larger scale acquisition and development efforts. Since that time, Vitesse has completed over 130 acquisitions totaling approximately \$530 million and deployed over \$400 million in the development of oil and natural gas properties.

The following table provides a summary of certain information regarding our assets as of December 31, 2022, including proved reserves as prepared by our third-party independent reserve engineers, Cawley.

	AS OF DECEMBER 31, 2022									
	NET ACRES ₍₁₎	PRODUCTIVE WELLS (1) GROSS	NET	AVERAGE DAILY PRODUCTION (2) (Boe/d)	PROVED RESERVES (3) (MBoe)		PV-10 ⁽³⁾ (in thousands)	% OIL	% PROVED DEVELOPED	
Williston Basin	46,403	5,255	122	9,123	41,379	\$	1,099,090	70 %	60%	
Central Rockies (4)	197	83	16	1,253	2,418		80,894	58 %	91%	
Total	46,600	5,338	138	10,376	43,797	\$	1,179,984	70 %	62%	

- In addition, we have royalty interests in 1,005 productive wells, on 1,011 net royalty acres.
- Represents the average daily production for the twelve months ended December 31, 2022.
- Proved reserve quantities and related PV-10 values have been derived from a WTI oil price of \$94.14 per Bbl and Henry Hub natural gas price of \$6.36 per MMBtu, which were calculated using an average of the first-day-of-the-month price for each month within the 12 months ended December 31, 2022 as required by SEC and FASB guidelines. PV-10 is a non-GAAP financial measure that does not include the effects of income taxes on future net revenues, and are not intended to represent fair market value of our oil and natural gas properties. For a definition of and reconciliation of PV-10 to its nearest GAAP financial measure, see Part II. Item 7 Management Discussion and Analysis —Non-GAAP Financial Information Includes Denver-Julesburg and Powder River Basin assets, consisting primarily of wellbore only ownership.

In addition to the proved reserves shown in the table above, we believe our acreage includes over 200 net undeveloped drilling locations not currently classified as proved as of December 31, 2022, using the same pricing as above. We identify drilling locations based on our assessment of current geologic, engineering and land data. This includes current well spacing information per drilling and spacing unit derived from state agencies and our operators. We generally do not have evidence of our operators' long-term development plans, but we use a deterministic approach to define and allocate locations to proved, probable and possible reserves. While many of our undeveloped drilling locations qualify as geologic and engineering proved reserves, we limit our proved undeveloped reserves to those locations that are reasonably certain to be developed over the next five years.

The Spin-Off

On January 13, 2023, Jefferies completed the legal and structural separation of the Vitesse Energy from Jefferies. To affect the separation, first, Jefferies, among others, undertook certain Pre-Spin-Off Transactions described below:

- Certain members of management of Vitesse Energy transferred all of their equity interest in Vitesse Energy to Jefferies as repayment for prior loans;
- Jefferies and other holders of Vitesse Energy's equity interests transferred all of their interest in Vitesse Energy to us in exchange for newly issued shares of our common stock:
- Vitesse Oil equity holders transferred their interests to us in exchange for newly issued shares of our common stock (the "VO Transaction");
- Previous compensation agreements and compensation plans were eliminated and replaced with new compensation plans including the LTIP;
- We entered into a Revolving Credit Facility, which amended and restated the Prior Credit Facility, and used the proceeds to repay in full and terminate the Vitesse Oil Revolving Credit Facility and repay the Prior Credit Facility. Borrowings under the Revolving Credit Facility were \$53 million as of January 13, 2023.

Jefferies then distributed all of our outstanding common stock held by Jefferies to Jefferies' shareholders, and we became an independent, publicly traded company. After the Distribution, Jefferies does not own any shares of our common stock. In connection with the Spin-Off, we entered into certain agreements that governed, and will govern, our relationship with Jefferies,

including a Separation and Distribution Agreement and a Tax Matters Agreement. See "Part III, Item 13. Certain Relationships and Related Transactions, and Director Independence" for more detail. Also, in connection with the Spin-Off, Vitesse Energy became a wholly owned subsidiary of a taxable entity (Vitesse). Therefore, we will record the effects of income taxes within our consolidated financial statements which will include the consolidated results of operations of Vitesse Energy and Vitesse Oil, as well as reflect the basis differences between tax and financial accounting for the assets and liabilities. We anticipate establishing a deferred tax liability in the first quarter of 2023.

Business Strategy

Our business strategy is focused on creating long-term stockholder value through the acquisition, development and production of oil and natural gas assets at attractive rates of return, while maintaining a strong and conservative balance sheet and distributing a meaningful and growing portion of our free cash flow to our stockholders. The key elements of our business strategy include the following:

- Dividends to Stockholders. Our business plan focuses on building a diversified, low-leverage, free cash flow generating business that can deliver meaningful and growing dividends to our stockholders. We made cash distributions to our members totaling \$0.0 million, \$12.0 million, and \$36.0 million during the fiscal years ended November 30, 2020, November 30, 2021 and December 31, 2022, respectively, and \$6.0 million during the month ended December 31, 2021. In addition to the aforementioned cash distribution payments, during 2020, Jefferies realized close to \$25.0 million in hedging gains that were attributable to derivatives associated with our oil production, further demonstrating our commitment to returning value to our investors. We expect that Vitesse will initially pay quarterly cash dividends and dividend equivalents totaling approximately \$66.0 million per fiscal year.
- Growth through Value-Enhancing Acquisitions. We have been a consolidator and clearing house of non-operated working interests in various leading oil and natural gas shale plays in the United States, and we will continue that strategy and potentially pursue operated asset packages and other acquisition strategies going forward. Our near-term drilling acquisition strategy is centered around building a strong presence in our core basins by acquiring smaller non-operated lease and wellbore positions with direct exposure to near-term drilling activity. By virtue of their smaller footprint, these targeted acquisitions have been completed at a significant discount to the prices paid for contiguous acreage positions typically sought by larger producers and operators of oil and natural gas wells. Acquisitions such as these have been a significant driver of increasing our production. Over the last eight years, we have closed approximately 130 discrete acquisitions totaling more than \$530 million, and we intend to continue these activities, while at the same time evaluating and pursuing larger asset packages in both our current area of operations and other areas. We believe our disciplined acquisition strategy can responsibly add production, cash flow and scale to existing operations.
- Built to Last. From our inception, we have focused on creating a durable organization that generates strong financial returns and sustainable free cash flow through commodity cycles. Rather than primarily acquiring producing reserves, we have focused our efforts on acquiring an attractive inventory of undeveloped drilling locations that afford us flexibility in the face of oil and natural gas price fluctuations and taking advantage of technical improvements and cost reductions over time, supporting the sustainable generation of free cash flow. Our management team fosters a culture of innovation and continuous improvement, constantly looking for ways to improve our operations and technical and data analysis, and strengthen our organizational agility and adaptability.
- Risk Diversification. We seek to diversify our capital and operational risk through participation in a large number of oil and natural gas wells with multiple operators across multiple basins. We seek to diversify our risk by operator, formation, value concentration and commodity (oil and natural gas). As of December 31, 2022, we owned an average working interest of 2.6% in 5,338 gross (138.0 net) productive wells and royalty interests in an additional 1,005 productive wells, with more than 35 experienced operators that provide development and production activities on our oil and natural gas properties. We believe we can further diversify our risk over time with acquisitions in additional basins, focusing on accretive acquisitions of high-quality assets with experienced operators in the most prolific basins in the United States. During the twelve months ended December 31, 2022, our average production was 10,376 Boe per day, consisting of approximately 9,123 Boe per day in the Williston Basin and 1,253 Boe per day in the Central Rockies.
- Strong Balance Sheet and Financial Flexibility. We maintain financial strength and flexibility through the prudent management of our balance sheet and free cash flow. During 2020, 2021 and 2022, we were free cash flow positive and reduced our outstanding debt from \$104.0 million at November 30, 2019 to \$48.0 million at December 31, 2022, while distributing \$54.0 million to our investors. We maintain conservative indebtedness and a simple capital structure consisting of our Revolving Credit Facility and common stock. We intend to maintain the flexibility to manage our free cash flow by continuing to adhere to a target Net Debt to Adjusted EBITDA ratio (last twelve months) of less than 1.0. As of December 31, 2022, our Net Debt to Adjusted EBITDA ratio was 0.23. For the year ended December 31, 2022, we generated net income and Adjusted EBITDA of \$118.9 million and \$167.6 million, respectively. For definitions and reconciliations of Net Debt and Adjusted EBITDA to their most directly comparable

- financial measures in accordance with GAAP, see Part II. Item 7 Management Discussion and Analysis "Non-GAAP Financial Information."
- Hedging Strategy. To reduce our exposure to the volatility of oil prices and protect our ability to pay distributions, we have historically entered into hedging derivative instruments for a portion of our expected oil production, which have included swaps, collars, puts and other structures. We have bought oil futures both on an opportunistic basis when WTI prices have allowed us to lock in attractive rates of return on our asset base and upon acquisitions of larger producing assets to protect returns. We have not hedged natural gas production since March 2022 and do not expect to do so in the future due to the mismatch between our operators' pricing formulas and settlement mechanics on natural gas hedges. Our current hedged position mitigates our exposure to volatile oil prices, with approximately 31% of our expected oil production hedged through December 31, 2024 at an average price of \$77.42/Bbl. However, in the past, based on then-existing market conditions, we have hedged significantly higher percentages of our actual oil production. For further information see Part II. Item 7A Quantitative and Qualitative Disclosure about Market Risk "Commodity Price Risk."
- Responsible Stewards. We are committed to ESG initiatives and seek a culture of improvement in ESG practices. We work to provide safe, reliable and affordable energy in a responsible manner by partnering with responsible operators in our core areas, while being cognizant of the broader energy transition. The key tenets of our ESG philosophy are to identify opportunities to reduce our environmental impact, improve safety, invest in our employees, and support the communities in which we live and work while improving transparency and accountability. Our Board is majority independent and composed of experienced professionals with a strong background in the energy industry and more broadly in business.

Our Competitive Strengths

We believe that we will be able to successfully execute our business strategies because of the following competitive strengths:

- Every Decision is a Financial Decision. Our business culture encourages employees to think like owners and to make decisions with a long-term perspective. We have developed a systematic approach of responsibly reviewing acquisition and development opportunities. As part of our efforts to maximize returns, we have established a capital allocation framework with the objective of allocating capital to acquisitions and development of oil and natural gas properties to drive sustainability and growth in free cash flow, the repayment of debt and payment of stockholder dividends. This framework entails disciplined investment in capital expenditures and acquisitions, allowing us to distribute a significant portion of our cash flow to our stockholders. We also retain flexibility with respect to share repurchases, subject to approval from our Board and as conditions warrant. We will continue to evaluate and pursue profitable and accretive acquisition and consolidation opportunities that enhance stockholder value and build scale. As opportunities arise, we intend to identify and acquire additional acreage and producing assets to supplement our existing operations.
- Data and Technology Driven. Our proprietary data-driven approach allows for rapid multi-disciplinary evaluation to determine the most attractive acquisition and development opportunities. We created customized data systems (vLuminis) that are integrated, centralized and utilized by our employees so that decisions are based on a common base of information. We maintain real-time business intelligence dashboards to monitor operators, rigs, well performance, drilling and completion costs and production results. This data informs model forecasts, type curves and decisions about acquisition and development opportunities. We maintain responsive, basin-wide models that are updated in real time and incorporate historical data by operator and region. These models, along with our proprietary systems and platforms, provide necessary inputs and evaluation metrics, which allow us to make informed investment decisions based on forecasted production, operating expenses, type curves, drilling inventory, cash flow and other operational and financial outputs. As a result, we have the capability to process multiple opportunities quickly with the current team in place.
- Experienced Management and Industry Relationships. Vitesse's management team has developed deep and longstanding relationships with many of our operators, other working interest and mineral owners, investment banks, acquisition and divestiture companies and investors. A majority of our evaluated and executed acquisitions and transactions are self-sourced. We have become a preferred non-operator to some of the largest companies operating in the Williston Basin and Central Rockies given our track record of evaluating and acquiring non-operated oil and natural gas working interests, and being a responsible financial partner. As a result, we see broad deal flow from single wellbore near-term development acquisition opportunities to packages consisting of both producing and undeveloped assets worth hundreds of millions of dollars. Our management team has an over 30-year track record of creating value together at both private and public oil and natural gas companies.
- Proactive Asset Management Philosophy. Our experienced team of landmen and accountants review acquired assets to unlock incremental value. Many assets we acquire have title defects or other land related issues where deep analysis and consistent, quality diligence adds value in many areas, including increased working interest ownership and working capital management. Our long-term view provides the time to solve issues and find additional well

interests to increase the velocity of overall returns. This is enabled by strong departmental relationships with operators and accurate data management.

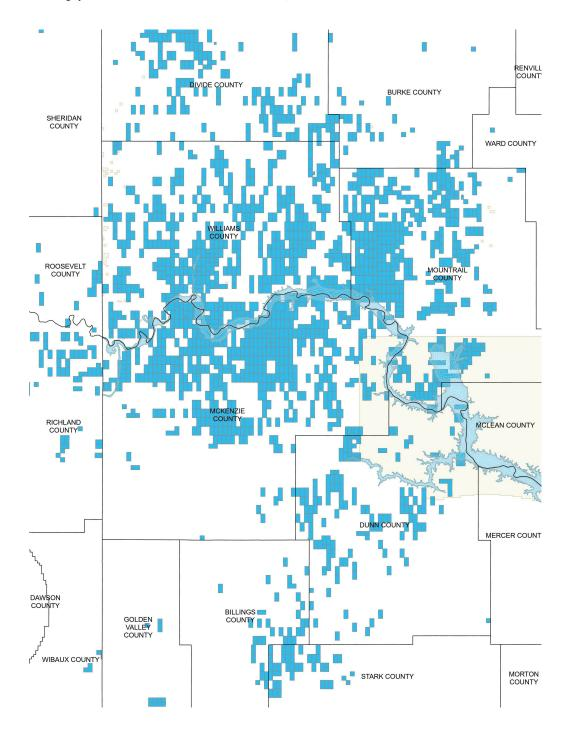
Our Properties

Williston Basin (North Dakota and Montana)

The Williston Basin stretches from western North Dakota into eastern Montana, with the majority of drilling activity conducted by our operators, all of which is horizontal, located in Dunn, McKenzie, Mountrail, and Williams Counties, North Dakota. Approximately 76% of our 46,403 net acres as of December 31, 2022 are in the above counties in the Bakken and Three Forks formations and approximately 99% of our acreage in the Williston Basin is held by production. As of December 31, 2022, we had a working interest in 5,255 gross (122.3 net) productive wells and royalty interests in an additional 1,005 productive wells. In addition to these productive wells, we had 205 gross (3.7 net) working interest wells that were being drilled or completed, and 417 gross (9.9 net) wells that have been permitted for future development by our operating partners. Our estimated proved reserves in North Dakota and Montana as of December 31, 2022 were 41,379 MBoe (70% oil), which represented 94% of our total estimated proved reserves and contributed average production of 9,123 Boe per day for the year ended December 31, 2022.

We have been active in the Williston Basin since 2014 and have seen our thesis for continued growth and expansion of the field come to fruition. The Williston Basin is a world class oil field and we expect to see continued growth in recoverable reserves for many years. We have a significant inventory of remaining undeveloped drilling locations that we expect to see developed over the next 15 to 25 years. In addition, we are seeing the early signs of incremental growth and development throughout the field from successful refrac programs, extended length three-mile lateral infills and consolidation of assets to more active and basin focused operators.

The map below illustrates our acreage position in the Williston Basin as of December 31, 2022.



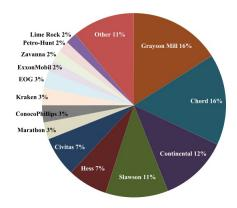
Denver-Julesburg Basin (Colorado and Wyoming)

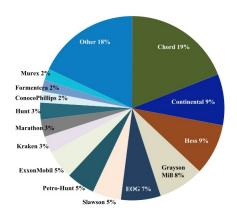
The Denver-Julesburg Basin is located in Northeast Colorado and Southeast Wyoming, with the majority of operator horizontal drilling activity located in Weld and Broomfield Counties, Colorado, and Laramie County, Wyoming. Our assets in this area primarily consist of wellbore only ownership and target the Codell formation and several productive zones within the Niobrara formation. We owned a working interest in 77 gross (14.7 net) productive wells as of December 31, 2022 operated primarily by Civitas Resources, Inc., PDC Energy, Inc., EOG Resources Inc. and Chevron Corporation. In addition to the productive wells, we have 32 gross (2.1 net) wells that were being completed by our operating partners as of December 31, 2022.

Powder River Basin (Wyoming)

Our Powder River Basin assets primarily target the Parkman, Sussex, Turner and Niobrara formations. We owned a working interest in 6 gross (1.0 net) productive wells as of December 31, 2022. In addition to these productive wells, we have 3 gross (0.1 net) wells that have been permitted for future drilling by our operators as of December 31, 2022

The diagrams below illustrate, by operator, our net production during the year ended December 31, 2022 and our working interest net acres as of December 31, 2022.





Net Production: 10,376 Boe/d

Working Interest Net Acres: 46,600

Reserves

Estimated Net Proved Reserves

The table below summarizes our estimated net proved reserves for the periods indicated based on reports prepared by Cawley, our third-party independent reserve engineer, except as otherwise described herein. In preparing its reports, Cawley evaluated properties representing our total proved reserves as of December 31, 2022 and November 30, 2021 and our proved developed reserves and a portion of our proved undeveloped reserves as of November 30, 2021 in accordance with the rules and regulations of the SEC applicable to companies involved in oil and natural gas producing activities. Cawley did not review a portion of our proved undeveloped reserves as of November 30, 2020, which are based on internal reserve estimates. Reserves as of December 31, 2021 represent our reserves as of November 30, 2021, which are based on a report prepared by Cawley, as adjusted for reserve activity during the one month period of December 1, 2021 to December 31, 2021, which reflect internal reserve estimates. Our estimated net proved reserves in the table below do not include probable or possible reserves and do not in any way include or reflect our commodity derivatives.

	AS OF DECEMI	AS OF DECEMBER 31,		BER 30,	
	2022	2021	2021	2020	
Estimated proved developed:					
Oil (MBbls)	17,290	17,612	17,764	17,84	
Natural gas (MMcf)	58,897	58,058	58,437	47,413	
Total (MBoe)	27,106	27,289	27,504	25,74	
Estimated proved undeveloped:					
Oil (MBbls)	13,155	11,785	11,765	15,26	
Natural gas (MMcf)	21,217	19,623	19,586	37,41	
Total (MBoe)	16,691	15,055	15,030	21,50	
Estimated total proved reserves:					
Oil (MBbls)	30,445	29,397	29,530	33,100	
Natural gas (MMcf)	80,114	77,681	78,023	84,82	
Total (MBoe)	43,797	42,344	42,534	47,24	
Percent proved developed	61.9 %	64.4 %	64.7 %	54.5 %	

Estimated net proved reserves as of December 31, 2022 were 43,797 MBoe, and we held working interests in 35.8 net proved undeveloped drilling locations included in such reserves as of December 31, 2022.

The table below sets forth summary information by reserve category with respect to estimated proved reserves volumes and related PV-10 values as of December 31, 2022.

	SEC PRICING PROVED RESERVES (1)								
	R	PV-10 (3)							
RESERVE CATEGORY	OIL (MBbls)	NATURAL GAS (MMcf)	TOTAL (MBoe)	%	AMOUNT (in thousands)	%			
PDP Properties	17,149	58,778	26,945	62 %	\$ 786,959	67 %			
PDNP Properties	141	119	161	%	6,577	%			
PUD Properties	13,155	21,217	16,691	38 %	386,448	33 %			
Total	30,445	80,114	43,797	100 %	\$1,179,984	100 %			

⁽¹⁾ Oil and natural gas reserve quantities and related discounted future net cash flows are valued as of December 31, 2022 based on average prices of \$94.14 per barrel of oil and \$6.36 per MMBtu of natural gas. Under SEC guidelines, these prices represent the average prices per barrel of oil and per MMBtu of natural gas at the beginning of each month in the twelve-month period prior to the end of the reporting period.

⁽²⁾ MBoe are computed based on a conversion ratio of one Boe for each barrel of oil and one Boe for every 6 Mcf of natural gas.

⁽³⁾ PV-10 is a non-GAAP financial measure that does not include the effects of income taxes on future net revenues, and are not intended to represent fair market value of our oil and natural gas properties. For a definition of and reconciliation of PV-10 to its nearest GAAP financial measure, see Part II. Item 7 Management Discussion and Analysis "Non-GAAP Financial Information."

Estimated Net Proved Undeveloped Reserves

As of December 31, 2022, we had approximately 16,691 MBoe of estimated net proved undeveloped reserves. Changes in estimated net proved undeveloped reserves that occurred from December 31, 2021 to December 31, 2022 were due to:

	MBoe
Balance at December 31, 2021	15,055
Acquisitions	414
Extensions, discoveries and other additions	1,810
Transfers to estimated proved developed reserves	(793)
Revisions	205
Balance at December 31, 2022	16,691

Notable changes in proved undeveloped reserves for the year ended December 31, 2022 included the following:

- Acquisitions: We acquired 0.4 MMBoe of proved undeveloped reserves related to 56 gross (1.3 net) uncompleted wells in the Williston Basin and Central Rockies during 2022.
- Extensions, discoveries and other additions: Total extensions and discoveries of 1.8 MMBoe were attributable to additions of proved undeveloped locations in the Williston Basin.
- Transfers to estimated proved developed reserves: Development costs of approximately \$15.1 million were incurred in connection with the development of locations that were classified as proved undeveloped reserves as of December 31, 2022, and 0.8 MMBoe of proved undeveloped reserves were converted to proved developed reserves during the period.
- Revisions: In 2022, revisions to previous estimates increased proved reserves by a net amount of 0.2 MMBoe. Included in these revisions were 0.2 MMBoe of upward adjustments caused by higher crude oil and natural gas prices, 0.3 MMBoe of upward adjustments attributable to well performance when comparing the Company's reserve estimates at December 31, 2022 to December 31, 2021, and 0.3 MMBoe of downward adjustments related to the removal of undeveloped drilling locations related to the SEC 5-year development rule.

We expect that our proved undeveloped reserves will continue to be converted to proved developed producing reserves as additional wells are drilled on our acreage. All locations comprising our remaining proved undeveloped reserves are forecast to be drilled within five years from initially being recorded in accordance with our development plan.

As of December 31, 2022, the PV-10 value of our proved undeveloped reserves amounted to approximately 33% of the PV-10 value of our total proved reserves. There are numerous uncertainties regarding undeveloped reserves. The development of these reserves is dependent upon a number of factors which include but are not limited to: financial targets such as drilling within cash flow or reducing debt, satisfactory rates of return on proposed drilling projects, and the level of drilling activity by operators in areas where we hold leasehold interests. With 67% of the PV-10 value of our total proved reserves supported by producing wells, we believe we will have sufficient cash flows and adequate liquidity to execute our development plan. PV-10 is a non-GAAP financial measure that does not include the effects of income taxes on future net revenues and is not intended to represent the fair market value of our oil and natural gas properties. For a definition of and reconciliation of PV-10 to its nearest GAAP financial measure, see Part II. Item 7 Management Discussion and Analysis "Non-GAAP Financial Information."

Independent Petroleum Engineers

We have engaged Cawley to prepare our estimated proved reserves. Cawley is an independent reservoir-evaluation consulting firm who evaluates oil and natural gas properties and independently certifies petroleum reserves quantities for various clients throughout the United States. Cawley has substantial experience calculating the reserves of various other companies with operations targeting the Bakken and Three Forks formations and, as such, we believe Cawley has sufficient experience to appropriately determine our reserves. Cawley utilizes proprietary technology, systems and data to calculate our reserves — commensurate with this experience. The reports of our estimated proved reserves in their entirety are based on the information we provide to them. Cawley is a Texas Registered Engineering Firm (F-693). The technical person at Cawley who is primarily responsible for overseeing the preparation of our reserves estimates is Todd Brooker, President. Mr. Brooker is a state of Texas Licensed Professional Engineer (License # 83462). He is also a member of the Society of Petroleum Engineers and has over 25 years of experience in oil and natural gas reservoir studies and evaluations.

In accordance with applicable requirements of the SEC, estimates of our net proved reserves and future net revenues are made using average prices at the beginning of each month in the 12-month period prior to the date of such reserve estimates and are held constant throughout the life of the properties.

The reserves set forth in the Cawley report for our properties are estimated by performance methods or analogy. In general, reserves attributable to producing wells and/or reservoirs are estimated by performance methods such as decline curve analysis

which utilizes extrapolations of historical production data. Reserves attributable to non-producing and undeveloped reserves included in our report are estimated by analogy.

To estimate economically recoverable oil and natural gas reserves and related future net cash flows, Cawley considers many factors and assumptions including, but not limited to, the use of reservoir parameters derived from geological, geophysical and engineering data which cannot be measured directly, economic criteria based on current costs and SEC pricing requirements, and forecasts of future production rates. Under the SEC regulations 210.4-10(a)(22)(v) and (26), proved reserves must be demonstrated to be economically producible based on existing economic conditions including the prices and costs at which economic productivity from a reservoir is to be determined as of the effective date of the report. With respect to the property interests we own, production and well tests from examined wells, normal direct costs of operating the wells or leases, other costs such as transportation and/or processing fees, production taxes, recompletion and development costs and product prices are based on the SEC regulations, geological maps, well logs, core analyses, and pressure measurements.

The reserve data set forth in the Cawley report represents only estimates, and should not be construed as being exact quantities. They may or may not be actually recovered, and if recovered, the actual revenues and costs could be more or less than the estimated amounts. Moreover, estimates of reserves may increase or decrease as a result of future operations.

Reservoir engineering is a subjective process of estimating underground accumulations of oil and natural gas that cannot be measured in an exact manner. There are numerous uncertainties inherent in estimating oil and natural gas reserves and their estimated values, including many factors beyond our control. The accuracy of any reserve estimate is a function of the quality of available data and of engineering and geologic interpretation and judgment. As a result, estimates of different engineers, including those used by us, may vary. In addition, estimates of reserves are subject to revision based upon actual production, results of future development and exploration activities, prevailing oil and natural gas prices, operating costs and other factors. The revisions may be material. Accordingly, reserve estimates are often different from the quantities of oil and natural gas that are ultimately recovered and are highly dependent upon the accuracy of the assumptions upon which they are based. See "Risk Factors—Risks Relating to our Business—Our estimated proved, probable and possible reserves are based on many assumptions that may prove to be inaccurate. Any material inaccuracies in these reserve estimates or underlying assumptions will materially affect the quantities and present value of our total reserves."

Internal Controls Over Reserves Estimation Process

We utilize Cawley, a third-party reservoir engineering firm, as our independent reserves evaluator for 100% of our proved reserves base. In addition, we employ an internal reserve engineering department, which is led by our Chief Engineer, who is responsible for overseeing the preparation of our reserves estimates. Our Chief Engineer has a B.S. in petroleum engineering from Texas A&M University, over twenty years of oil and gas experience, including 15 years with a focus on reserve evaluation, and additional experience with acquisitions, operations and production engineering in multiple basins.

Our reserve engineering department meets with our independent third-party engineering firm to review properties and discuss evaluation methods and assumptions used in the proved reserves estimates, in accordance with our prescribed internal control procedures. Our internal controls over the reserves estimation process include verification of input data, as well as management review, such as, but not limited to the following:

- comparison of historical expenses from the lease operating statements and workover authorizations for expenditure to the operating costs input;
- review of working interests and net revenue interests in our reserves database against our well ownership system;
- review of historical realized prices and differentials from index prices as compared to the differentials used in our reserves database;
- review of updated capital costs based on information from our operators and actual drilling and completion costs on recent activity;
- review of internal reserve estimates by well and by area by our internal reservoir engineer;
- discussion of material reserve variances among our internal reservoir engineer and our executive management; and
- review of a preliminary copy of the reserve report by executive management.

Production, Price and Production Expenses

The price that we receive for the oil and natural gas produced from wells in which we hold interests is largely a function of market supply and demand. Demand is impacted by general economic conditions, weather and other seasonal conditions, including hurricanes and tropical storms. Over or under supply of oil or natural gas can result in substantial price volatility. Oil supply in the United States has grown over the past few years, and the supply of oil could impact oil prices in the United States if the supply outstrips domestic demand. Historically, commodity prices have been volatile, and we expect that volatility to continue in the future. A substantial or extended decline in oil or natural gas prices or poor drilling results could have a material adverse effect on our financial position, results of operations, cash flows, quantities of oil and natural gas reserves that may be economically produced and our ability to access capital markets.

The table below sets forth information regarding our oil and natural gas production, realized prices and production costs for the periods indicated.

	YEAR ENDED DECEMBER 31,	MONTH ENDED DECEMBER 31,	YEAR ENDED NOVEMBER 30,		
-	2022 2021		2021	2020	
Production:					
Oil (MBbls)					
Williston Basin	2,257	199	2,226	2,44	
Central Rockies ⁽¹⁾	318	22	210	15:	
Total	2,575	221	2,436	2,59	
Natural gas (MMcf)					
Williston Basin	6,441	519	6,409	5,16	
Central Rockies ⁽¹⁾	833	63	656	44	
Total	7,274	582	7,065	5,60	
Total (MBoe)					
Williston Basin	3,331	285	3,295	3,30	
Central Rockies ⁽¹⁾	457	32	319	22	
Total	3,788	317	3,614	3,53	
Oil (Bbl) per day					
Williston Basin	6,182	6,408	6,097	6,68	
Central Rockies ⁽¹⁾	872	699	576	41	
Total	7,054	7,107	6,673	7,10	
Natural gas (Mcf) per day					
Williston Basin	17,646	16,754	17,560	14,10	
Central Rockies ⁽¹⁾	2,283	2,020	1,797	1,22	
Total	19,929	18,774	19,357	15,32	
Total (Boe) per day					
Williston Basin	9,123	9,200	9,024	9,03	
Central Rockies ⁽¹⁾	1,253	1,036	875	62	
Total	10,376	10,236	9,899	9,65	
erage Sales Prices:					
Oil (per Bbl)	\$ 94.16	\$ 69.18	\$ 62.34 5	35.22	
Effect of gain (loss) on realized oil derivative on average price (per Bbl)	(18.07)	(7.65)	(5.37)	10.45	
Oil Net of Realized Oil Derivatives (per Bbl)	76.09	61.53	56.97	45.67	
Natural gas and NGLs (per Mcf)	7.92	4.72	4.72	1.01	
Effect of gain (loss) on realized natural gas derivatives on average price (per Mcf)	(0.08)	0.02	(0.12)	_	
Natural gas and NGLs net of realized natural gas derivative (per Mcf)	7.84	4.74	4.60	1.01	
Realized price on a Boe basis excluding realized commodity derivatives	79.24	56.69	51.25	27.51	
Effect of gain (loss) on realized commodity derivatives on average prices (per					
Boe)	(12.45)	(5.28)	(3.85)	7.69	
Realized price on a Boe basis net of realized commodity derivatives	66.79	51.41	47.40	35.20	
erage Costs:					
Production expenses (per Boe)	\$ 13.02	\$ 11.95	\$ 12.15	11.81	
Production taxes (per Boe)	\$ 6.36	\$ 4.22	\$ 4.02 5	\$ 2.60	

⁽¹⁾ Includes Denver-Julesburg and Powder River Basin wells.

Drilling and Development Activity

The table below sets forth the number of gross and net productive and non-productive wells in which we owned a working interest drilled in the periods indicated. The number of wells drilled refers to the number of wells completed at any time during the period, regardless of when drilling was initiated.

	YEAR ENDED DEG	CEMBER 31,	MONTH ENDED 31,	DECEMBER	YEAR ENDED NOVEMBER 30,				
	2022		2021		2021		2020		
	GROSS	NET	GROSS	NET	GROSS	NET	GROSS	NET	
Exploratory Wells:									
Productive Oil	_	_	_	_	_	_	_	_	
Productive Natural gas	_	_	_	_	_	_	_	_	
Non-productive	_	_	_	_	_	_	_	_	
		_		_		_		_	
Development Wells:									
Productive Oil (1)	295	7.53	28	0.97	243	6.55	241	3.96	
Productive Natural gas	_	_	_	_	_	_	_	_	
Non-productive	_	_	_	_	_	_	_	_	
		_	_	_	_	_		_	
Total productive exploratory and development wells (1)	295	7.53	28	0.97	243	6.55	241	3.96	

⁽¹⁾ Includes royalty interests in 45 gross (0.09 net) wells drilled in the year ended December 31, 2022, 0 gross (0 net) wells drilled in the month ended December 31, 2021, 57 gross (0.08 net) wells drilled in the year ended November 30, 2021 and 39 gross (0.11 net) wells drilled in the war ended November 30, 2020.

The table below sets forth summary information by location with respect to estimated productive wells in which we owned a working interest as of December 31, 2022.

	AS C	AS OF DECEMBER 31, 2022					
	PRODUCTIVE WORKING WELLS						
	GROSS	NET	INTEREST				
ombined Total:							
Williston Basin	5,255	122	2.3 %				
Central Rockies (1)	83	16	19.3 %				
Total	5,338	138	2.6 %				
	AS C	AS OF DECEMBER 31, 2022					
		OF DECEMBER 31, 202	22				
	PRODUCTIVE ROYALTY INT	· · · · · · · · · · · · · · · · · · ·	AVERAGE ROYALTY				
		· · · · · · · · · · · · · · · · · · ·					
ombined Total:	PRODUCTIVE ROYALTY INT	EREST OIL WELLS	AVERAGE ROYALTY				
ombined Total: Williston Basin	PRODUCTIVE ROYALTY INT	EREST OIL WELLS	AVERAGE ROYALTY				
	PRODUCTIVE ROYALTY INT	TEREST OIL WELLS NET	AVERAGE ROYALTY INTEREST				
Williston Basin	PRODUCTIVE ROYALTY INT	TEREST OIL WELLS NET	AVERAGE ROYALTY INTEREST 0.3 %				

⁽¹⁾ Includes Denver-Julesburg and Powder River Basin wells.

As of December 31, 2022, we owned a working interest in 237 gross (5.8 net) wells that were being drilled or completed, and an additional 420 gross (10.0 net) wells that had been permitted for development by our operating partners.

Acreage

The table below sets forth our estimated gross and net undeveloped acreage by geographic area as of December 31, 2022.

	DEVELOPI ACREAG			UNDEVELOPED ACREAGE		REAGE	ROYALTY ACRES		
	GROSS	NET	GROSS	NET	GROSS	NET	GROSS	NET	
Williston Basin	1,591,712	44,008	60,157	2,395	1,651,869	46,403	107,227	1,010	
Central Rockies (1)	3,042	105	11,520	92	14,562	197	640	1	
Total	1,594,754	44,113	71,677	2,487	1,666,431	46,600	107,867	1,011	

⁽¹⁾ Includes Denver-Julesburg and Powder River Basin acreage.

Approximately 99% of our undeveloped acreage is held by production as of December 31, 2022, with 7,680 gross (41 net) acres and 640 gross (5 net) acres subject to potential expiration in 2024 and 2025, respectively.

Industry Operating Environment

We operate in a highly cyclical industry. Demand for oil and natural gas is cyclical and is subject to large and rapid fluctuations. This is primarily because the industry is driven by commodity demand and corresponding price increases. When oil and natural gas price increases occur, producers generally increase their capital expenditures, which generally results in greater revenues and profits. The increased capital expenditures also ultimately result in greater production, which historically has resulted in increased supplies and reduced prices. For these reasons, our results of operations may fluctuate from quarter-to-quarter and from year-to-year, and these fluctuations may distort period-to-period comparisons of our results of operations.

The global energy mix is also transitioning to cleaner lower carbon sources and our business is not immune to these trends. In our view, energy transition will play out over the coming decades and oil and natural gas will still be a dominant source for affordable and reliable energy. We see the quality of our asset base, depth of inventory and competitive economics carrying us profitably through this transition.

Development

We primarily engage in oil and natural gas development and production by participating on a proportionate basis alongside third-party interests in wells drilled and completed in spacing units that include our leasehold interests. In addition, we acquire wellbore interests in wells in which we do not hold the underlying leasehold interests from third parties unable or unwilling to participate in certain well proposals. We typically depend on our operators to propose, permit, and initiate the drilling and completion of wells. Prior to commencing drilling, our operators are required to provide all owners of working interests within the designated spacing unit the opportunity to participate in the drilling and completion costs and net revenues of the well to the extent of their pro-rata share of such interest within the spacing unit. We assess each drilling and completion opportunity on a case-by-case basis and participate in wells that are expected to meet a desired return based upon estimates of recoverable oil and natural gas, anticipated oil and natural gas prices, the expertise of the operator, and the anticipated completed well cost from each project, as well as other factors. Historically, we have participated pursuant to our working interest in a vast majority of the wells proposed to us. However, declines in oil prices typically reduce both the number of well proposals we receive and the proportion of well proposals in which we elect to participate. Our land, engineering and finance teams use our extensive database to make these economic decisions. Vitesse created customized data systems (vLuminis) that are integrated, centralized and utilized by our employees to evaluate development opportunities. These data systems maintain real time dashboards to monitor operators, rigs, well performance and costs. Given our large acreage footprint and substantial number of well participations, we believe we can make accurate economic drilling and completion decisions utilizing our data systems.

Historically, we have not managed our commodities marketing activities internally. Instead, our operators generally market and sell oil and natural gas produced from wells in which we have an interest. Our operators coordinate the transportation of our oil and natural gas production from our wells to appropriate pipelines or rail transport facilities pursuant to arrangements that they negotiate and maintain with various parties purchasing the production. We understand that our operating partners generally sell our production to a variety of purchasers at prevailing market prices under separately negotiated short-term contracts. Although we have historically relied on our operators for these activities, we may in the future seek to take a portion of our production in kind and internally manage the marketing activities for such production; however, this would be costly and inefficient based on our current average working interest ownership. The price at which our production is sold is generally tied to the spot market for oil or natural gas. The price at which our oil production is sold typically reflects a discount to the WTI benchmark price. This differential primarily represents the transportation costs in moving the oil from wellhead to refinery and will fluctuate based on availability of pipeline, rail and other transportation methods. The price at which our natural gas production is sold may reflect either a discount or premium to the NYMEX benchmark price.

Competition

Although we plan to focus on a target asset class and deal size where we believe that competition and costs are reduced as compared to the broader oil and natural gas industry, the acquisition market for non-operated and operated properties remains intensely competitive, and we will compete with other oil and natural gas companies for acquisitions, some of which have substantially greater resources than us and may be able to pay more for properties.

There are currently only two public companies with a focus on acquiring non-operated assets, with an enterprise value of approximately \$6 billion as of December 31, 2022. Public companies that directly manage and operate assets are potentially net sellers of non-operated assets, which makes them potential partners and sources of deals for us.

Other sources of competition might come from new IPOs, which is a market that has been largely unavailable to non-operators, as evidenced by the fact that in the last 10 years there has not been a single traditional IPO of a non-operated focused company. Special Purpose Acquisition Companies ("SPACs") that seek to take advantage of the non-operated market dynamic are another source of potential competition. New sources of capital like asset-backed securitizations and insurance company balance sheet investments have also made the non-operated sector a focus.

We believe our management is particularly suited to capitalize on this opportunity and generate attractive returns given our deep energy acquisition experience and relationships in the non-operated sector, which we believe will help us in deal-sourcing, asset selection, underwriting and financing.

Finally, the emerging impact of climate change activism, fuel conservation measures, governmental requirements for renewable energy resources, increasing demand for alternative forms of energy, and technological advances in energy generation devices may result in reduced demand for the oil and natural gas we produce.

Title to Our Properties

Prior to completing an acquisition of non-operated working or royalty interests, we perform a title review on each tract to be acquired. Our title review is meant to confirm the quantum of non-operated working and royalty interest owned by a prospective seller, the property's lease status and royalty amount as well as encumbrances or other related burdens.

In addition to our initial title work, operators often will conduct a thorough title examination prior to drilling a well. Should our title work uncover any further title defects, we will perform curative work with respect to such defects. We believe that the title to our assets is satisfactory in all material respects.

Our oil and natural gas properties are subject to customary royalty and other interests, liens under indebtedness, liens incident to operating agreements, liens for current taxes and other burdens, including other mineral encumbrances and restrictions. Indebtedness under our Revolving Credit Facility is secured by liens on substantially all our assets. We do not believe that any of these burdens materially interfere with the use of our properties or the operation of our business.

Seasonality

Winter weather events and conditions, such as ice storms, blizzards and freezing conditions, and lease stipulations can limit or temporarily halt the drilling and producing activities of our operators and other oil and natural gas operations. These constraints and the resulting shortages or high costs could delay or temporarily halt the operations of our operators and materially increase our operating and capital costs. Such seasonal anomalies can also pose challenges for meeting well drilling objectives and may increase competition for equipment, supplies and personnel during the spring and summer months, which could lead to shortages and increase costs or delay or temporarily halt our operators' operations.

Regulation and Environmental Matters

Our operations are subject to various rules, regulations and limitations impacting the oil and natural gas acquisition, development and production industry as a whole.

Regulation of Oil and Natural Gas Production

Our oil and natural gas development, production and related operations are subject to extensive rules and regulations promulgated by federal, state, tribal and local authorities and agencies. For example, North Dakota and Montana require permits for drilling operations, drilling bonds and reports concerning operations and impose other requirements relating to the development and production of oil and natural gas. Such states may also have statutes or regulations addressing conservation matters, including provisions for the unitization or pooling of oil and natural gas properties, limitations or prohibitions on the venting or flaring of natural gas, the location of wells, the method of drilling and casing wells, the surface use and restoration of properties upon which wells are drilled, the sourcing and disposal of water used in the process of drilling, completion and abandonment, the establishment of maximum rates of production from wells, and the regulation of spacing, plugging and abandonment of such wells. Moreover, the current presidential administration has indicated that it expects to impose additional federal regulations limiting access to and production from federal lands, although recent executive actions to pause drilling on federal lands have been subject to ongoing litigation. The effect of these regulations is to limit the amount of oil and natural gas that we can produce from our wells and to limit the number of wells or the locations at which we can drill. Moreover, many states

impose a production or severance tax with respect to the production and sale of oil, natural gas and NGLs within their jurisdictions. Failure to comply with any such rules and regulations can result in substantial penalties. The regulatory burden on the oil and natural gas industry will most likely increase our cost of doing business and may affect our profitability. Because such rules and regulations are frequently amended or reinterpreted, we are unable to predict the future cost or impact of complying with such laws. Significant expenditures may be required to comply with governmental laws and regulations and may have a material adverse effect on our financial condition and results of operations. Additionally, currently unforeseen environmental incidents may occur or past non-compliance with environmental laws or regulations may be discovered. Therefore, we are unable to predict the future costs or impact of compliance. Additional proposals and proceedings that affect the oil and natural gas industry are regularly considered by Congress, the states, FERC and the courts. We cannot predict when or whether any such proposals may become effective.

Regulation of Transportation of Oil

Sales of oil, condensate and NGLs are not currently regulated and are made at negotiated prices. Nevertheless, Congress could reenact price controls in the future. Our sales of oil are affected by the availability, terms and cost of transportation. The transportation of oil by common carrier pipelines is also subject to rate and access regulation. FERC regulates interstate oil pipeline transportation rates under the Interstate Commerce Act. In general, interstate oil pipeline rates must be cost-based, although settlement rates agreed to by all shippers are permitted and market- based rates may be permitted in certain circumstances. Effective January 1, 1995, FERC implemented regulations establishing an indexing system (based on inflation) for transportation rates for oil pipelines that allows a pipeline to increase its rates annually up to a prescribed ceiling, without making a cost-of-service filing. Every five years, FERC reviews the appropriateness of the index level in relation to changes in industry costs. On January 20, 2022, FERC established a new price index for the five-year period which commenced on July 1, 2021.

Intrastate oil pipeline transportation rates are subject to regulation by state regulatory commissions. The basis for intrastate oil pipeline regulation, and the degree of regulatory oversight and scrutiny given to intrastate oil pipeline rates varies from state to state. Insofar as effective interstate and intrastate rates are equally applicable to all comparable shippers, we believe that the regulation of oil transportation rates will not affect our operations in any way that is of material difference from those of our competitors who are similarly situated.

Further, interstate and intrastate common carrier oil pipelines must provide service on a non-discriminatory basis. Under this open access standard, common carriers must offer service to all similarly situated shippers requesting service on the same terms and under the same rates. When oil pipelines operate at full capacity, access is generally governed by pro-rationing provisions set forth in the pipelines' published tariffs. Accordingly, we believe that access to oil pipeline transportation services generally will be available to us to the same extent as to our similarly situated competitors.

Regulation of Transportation and Sales of Natural Gas

Historically, the transportation and sale for resale of natural gas in interstate commerce has been regulated by FERC under the Natural Gas Act of 1938, the Natural Gas Policy Act of 1978 and regulations issued under those statutes. In the past, the federal government has regulated the prices at which natural gas could be sold. While sales by producers of natural gas can currently be made at market prices, Congress could reenact price controls in the future.

Onshore gathering services, which occur upstream of FERC jurisdictional transmission services, are regulated by the states. Although FERC has set forth a general test for determining whether facilities perform a non-jurisdictional gathering function or a jurisdictional transmission function, FERC's determinations as to the classification of facilities is done on a case-by-case basis. State regulation of natural gas gathering facilities generally includes various safety, environmental and, in some circumstances, nondiscriminatory take requirements. Although such regulation has not generally been affirmatively applied by state agencies, natural gas gathering may receive greater regulatory scrutiny in the future.

Intrastate natural gas transportation and facilities are also subject to regulation by state regulatory agencies, and certain transportation services provided by intrastate pipelines are also regulated by FERC. The basis for intrastate regulation of natural gas transportation and the degree of regulatory oversight and scrutiny given to intrastate natural gas pipeline rates and services varies from state to state. Insofar as such regulation within a particular state will generally affect all intrastate natural gas shippers within the state on a comparable basis, we believe that the regulation of similarly situated intrastate natural gas transportation in any states in which we operate and ship natural gas on an intrastate basis will not affect our operations in any way that is of material difference from those of our competitors. Like the regulation of interstate transportation rates, the regulation of intrastate transportation rates affects the marketing of natural gas that we produce, as well as the revenues we receive for sales of our natural gas.

Environmental Matters

Our operations and properties are subject to extensive and changing federal, state and local laws and regulations relating to environmental protection, including the generation, storage, handling, emission, transportation and discharge of materials into the

environment, and relating to safety and health. The recent trend in environmental legislation and regulation is generally toward stricter standards, and this trend will likely continue. These laws and regulations may:

- require the acquisition of a permit or other authorization before construction or drilling commences and for certain other activities;
- limit or prohibit construction, drilling and other activities on certain lands lying within wilderness and other protected areas; and
- impose substantial liabilities for pollution resulting from our operations.

The permits required for our operations may be subject to revocation, modification and renewal by issuing authorities. Governmental authorities have the power to enforce their rules and regulations, and violations can be subject to fines, injunctions, or both. In the opinion of management, we are in substantial compliance with current applicable environmental laws and regulations, and have no known material commitments for capital expenditures to comply with existing environmental requirements. Nevertheless, changes in existing environmental laws and regulations or in interpretations thereof could have a significant impact on our company, as well as the oil and natural gas industry in general.

CERCLA, and comparable state statutes impose strict, joint and several liability on owners and operators of sites and on persons who disposed of or arranged for the disposal of "hazardous substances" found at such sites. It is not uncommon for the neighboring landowners and other third parties to file claims for personal injury and property damage allegedly caused by the hazardous substances released into the environment. RCRA, and comparable state statutes, govern the disposal of "solid waste" and "hazardous waste" and authorize the imposition of substantial fines and penalties for noncompliance. Although CERCLA currently excludes petroleum from its definition of "hazardous substance," state laws affecting our operations may impose clean-up liability relating to petroleum and petroleum related products. In addition, although the RCRA classifies certain oil field wastes as "non-hazardous," such exploration and production wastes could be reclassified as hazardous wastes thereby making such wastes subject to more stringent handling and disposal requirements. Recent regulation and litigation that has been brought against others in the industry under the RCRA concern liability for earthquakes that were allegedly caused by injection of oil field wastes.

The ESA seeks to ensure that activities do not jeopardize endangered or threatened animal, fish and plant species, nor destroy or modify the critical habitat of such species. Under the ESA, exploration and production operations, as well as actions by federal agencies, may not significantly impair or jeopardize a covered species or its habitat. The ESA provides for criminal penalties for willful violations of the ESA. Other statutes that provide protection to animal and plant species and that may apply to our operators' activities include, but are not necessarily limited to, the Fish and Wildlife Coordination Act, the Fishery Conservation and Management Act, the Migratory Bird Treaty Act and the National Historic Preservation Act. Although we believe that our operators are in substantial compliance with such statutes, any change in these statutes or any reclassification of a species as endangered or threatened could subject our company (directly or indirectly through our operators) to significant expenses to modify our operations or could force discontinuation of certain operations altogether.

The CAA controls air emissions from oil and natural gas production and natural gas processing operations, among other sources. EPA regulations under the CAA include NSPS for the oil and natural gas source category to address emissions of sulfur dioxide and VOCs, NAAQS for certain criteria pollutants and a separate set of emission standards to address hazardous air pollutants frequently associated with oil and natural gas production and processing activities.

On November 2, 2021, EPA proposed to revise and add to the NSPS program rules. These rules, if adopted, could have a significant impact on the upstream and midstream oil and natural gas sectors. The proposed rule would impose further restrictions on methane and VOC emissions for new and modified facilities in the oil and natural gas sector. The proposed rules also would regulate, for the first time under the NSPS program, existing oil and natural gas facilities. Specifically as it concerns existing sources, the EPA's proposed new rule would require states to implement plans that meet or exceed federally established emission reduction guidelines for oil and natural gas facilities. EPA issued a supplemental proposed rule strengthening and expanding the proposed methane regulations on November 11, 2022. Separately, the BLM has proposed its own rules on methane emissions and waste prevention for operations on federal lands. Additionally, various states and groups of states have adopted or are considering adopting legislation, regulations or other regulatory initiatives that are focused on such areas as greenhouse gas cap and trade programs, carbon taxes, reporting and tracking programs, and restriction of emissions. At the international level, the United Nations-sponsored Paris Agreement calls for parties to set and achieve individually-determined greenhouse gas emission reduction goals every five years after 2020. While the United States withdrew from the Paris Agreement effective November 4, 2020, President Biden recommitted the United States to the Paris Agreement on January 20, 2021.

These regulations and proposals and any other new regulations requiring the installation of more sophisticated pollution control equipment or restrictions on operations could have a material adverse impact on our business, results of operations and financial condition.

The CWA imposes restrictions and controls on the discharge of produced waters and other pollutants into WOTUS. Permits must be obtained to discharge pollutants into state and federal waters and to conduct construction activities in waters and wetlands. The

CWA and certain state regulations prohibit the discharge of produced water, sand, drilling fluids, drill cuttings, sediment and certain other substances related to the oil and natural gas industry into certain coastal and offshore waters without an individual or general National Pollutant Discharge Elimination System discharge permit. In addition, the CWA and analogous state laws require individual permits or coverage under general permits for discharges of storm water runoff from certain types of facilities. The meaning of WOTUS has been heavily litigated and the subject of rulemaking in recent years. EPA and the Corps latest WOTUS definition will take effect on March 20, 2023. The Supreme Court is also expected to rule on certain aspects of the definition in mid-2023. Regardless, the applicable WOTUS definition affects what CWA permitting or other regulatory obligations may be triggered during development and operation of our properties, and changes to the WOTUS definition could cause delays in development and/or increase the cost of development and operation of our properties. Some states also maintain groundwater protection programs that require permits for discharges or operations that may impact groundwater conditions.

The OPA amends and augments the oil spill provisions of the CWA and imposes certain duties and liabilities on certain "responsible parties" related to the prevention of oil spills and damages resulting from such spills in or threatening waters of the United States or adjoining shorelines. For example, operators of certain oil and natural gas facilities must develop, implement and maintain facility response plans, conduct annual spill training for certain employees and provide varying degrees of financial assurance. Owners or operators of a facility, vessel or pipeline that is a source of an oil discharge or that poses the substantial threat of discharge is one type of "responsible party" who is liable. The OPA applies joint and several liability, without regard to fault, to each liable party for oil removal costs and a variety of public and private damages. As such, a violation of the OPA has the potential to adversely affect our business.

The CAA, CWA and comparable state statutes provide for civil, criminal and administrative penalties for unauthorized discharges of oil and other pollutants and impose liability on parties responsible for those discharges, for the costs of cleaning up any environmental damage caused by the release and for natural resource damages resulting from the release.

The underground injection of oil and natural gas wastes are regulated by the Underground Injection Control program authorized by the SDWA. The primary objective of injection well operating requirements is to ensure the mechanical integrity of the injection apparatus and to prevent migration of fluids from the injection zone into underground sources of drinking water. Substantially all of the oil and natural gas production in which we have interest is developed from unconventional sources that require hydraulic fracturing as part of the completion process. Hydraulic fracturing involves the injection of water, sand and chemicals under pressure into a wellbore to create cracks in the deeprock formation to stimulate gas production. Legislation to amend the SDWA to repeal the exemption for hydraulic fracturing from the definition of "underground injection" and require federal permitting and regulatory control of hydraulic fracturing, as well as legislative proposals to require disclosure of the chemical constituents of the fluids used in the fracturing process, were proposed in recent sessions of Congress. Congress continues to consider legislation to amend the SDWA to address hydraulic fracturing operations. In addition, in 2020, the Supreme Court held that the CWA requires a discharge permit if the addition of pollutants through groundwater is the "functional equivalent" of a direct discharge from the point source into navigable waters. Costs may be associated with the treatment of wastewater and/or developing and implementing storm water pollution prevention plans. If in the future CWA permitting is required for saltwater injection wells as a result of the 2020 Supreme Court ruling, the costs of permitting and compliance for injection well operations by the companies that operate the Properties could increase.

Scrutiny of hydraulic fracturing activities continues in other ways. The federal government is currently undertaking several studies of hydraulic fracturing's potential impacts. Several states, including Montana and North Dakota where our properties are located, have also proposed or adopted legislative or regulatory restrictions on hydraulic fracturing. A number of municipalities in other states, including Colorado, have enacted bans on hydraulic fracturing. In Colorado, the Colorado Supreme Court has ruled the municipal bans were preempted by state law. However, the Colorado legislature subsequently enacted "SB 101" that gave significant local control over oil and natural gas well head operations. Municipalities in Colorado have enacted local rules restricting oil and natural gas operations based on SB 101. We cannot predict whether any other legislation will ever be enacted and if so, what its provisions would be. If additional levels of regulation and permits were required through the adoption of new laws and regulations at the federal or state level, it could lead to delays, increased operating costs and process prohibitions that would materially adversely affect our revenue and results of operations.

The NEPA establishes a national environmental policy and goals for the protection, maintenance and enhancement of the environment and provides a process for implementing these goals within federal agencies. A major federal agency action having the potential to significantly impact the environment requires review under NEPA. Many of the activities of our third-party operators are covered under NEPA. Some activities are subject to robust NEPA review which could lead to delays and increased costs that could materially adversely affect our revenues and results of operations. Other activities are covered under categorical exclusions which results in a shorter NEPA review process. In April 2022, the Biden Administration finalized a rule to undue changes to NEPA enacted under the Trump Administration. The April 2022 rule promulgation is considered phase one of a two-phase review of the 2020 NEPA Rule that was announced by the Biden Administration to emphasize the need to review federal actions for climate change and environmental justice impacts, among other factors. These new and (if enacted) additional

anticipated changes to the NEPA review process would affect the assessment of projects ranging from oil and gas leasing to development on public and Indian lands.

Climate Change

Significant studies and research have been devoted to climate change, and climate change has developed into a major political issue in the United States and globally. Certain research suggests that greenhouse gas emissions contribute to climate change and pose a threat to the environment. Recent scientific research and political debate has focused in part on carbon dioxide and methane incidental to oil and natural gas exploration and production.

In response to findings that emissions of carbon dioxide, methane, and other GHGs present an endangerment to public health and the environment, the EPA has adopted regulations under existing provisions of the CAA that, among other things, require preconstruction and operating permits for GHG emissions from certain large stationary sources that already emit conventional pollutants above a certain threshold. In addition, the EPA has adopted rules requiring the monitoring and reporting of GHG emissions from specified onshore and offshore oil and gas production sources in the United States on an annual basis, which may include operations on our properties. More recently, in January 2023, the Council on Environmental Quality released updated guidance for agency consideration of GHG emissions and climate change impacts in environmental reviews, which includes, among other recommendations, best practices for analyzing and communicating climate change effects.

Congress has from time to time considered legislation to reduce emissions of GHGs. Most recently, in August 2022, Congress passed, and President Biden signed, the Inflation Reduction Act of 2022. The Inflation Reduction Act of 2022 establishes a program designed to reduce methane emissions from certain oil and natural gas facilities, which includes a charge on methane emissions above certain thresholds. In addition, a number of state and regional efforts have emerged that are aimed at tracking or reducing GHG emissions by means of cap and trade programs. These programs typically require major sources of GHG emissions to acquire and surrender emission allowances in return for emitting those GHGs. Although it is not possible at this time to predict how legislation or new regulations that may be adopted to address GHG emissions would impact us, any future laws and regulations imposing reporting obligations on, or limiting emissions of GHGs from, operators' equipment and operations could require them to incur costs to reduce emissions of GHGs associated with their operations. For example, although EPA regulations implementing the methane charge requirements associated with the Inflation Reduction Act of 2022 have not yet been developed, the future implementation of these requirements could result in direct costs for our operators based on methane emissions above set thresholds or require capital expenditure by our operators to reduce their emissions. In addition, substantial limitations on GHG emissions could adversely affect demand for the oil and gas produced from our properties. For a more detailed discussion of the risks associated with climate change legislation or regulation, see Part I. Item 1A Risk Factors Risks Relating to Legal and Regulatory Matters—The adoption of climate change legislation or restricting emissions of carbon dioxide, methane, and other greenhouse gases could result in increased operating costs and reduced demand for the oil and natural gas we produce."

In addition, spurred by increasing concerns regarding climate change, the oil and natural gas industry faces growing demand for corporate transparency and a demonstrated commitment to sustainability goals. The industry could also be impacted by governmental initiatives aimed at encouraging fuel conservation and a shift to alternative energy sources. For more information, see Part I. Item 1A, Risk Factors, Risks Relating to our Business—Increased attention to ESG matters may impact our business" and "—Fuel conservation measures and related governmental initiatives, technological advances and negative shift in market perception towards the oil and natural gas industry could reduce demand for oil and natural gas."

Finally, climate changes may have significant physical effects, such as increased frequency and severity of storms, freezes, floods, drought, hurricanes and other climatic events; if any of these effects were to occur, they could have an adverse effect on the operations of our operating partners, and ultimately, our business.

Human Capital Management

As of December 31, 2022, we had 40 full time employees. We may hire additional personnel as appropriate. We also may use the services of independent consultants and contractors to perform various professional services. We are focused on attracting, engaging, developing, retaining and rewarding top talent. We strive to enhance the economic and social well-being of our employees and the communities in which we operate. We are committed to providing a welcoming, inclusive environment for our workforce, with excellent training and career development opportunities to enable employees to thrive and achieve their career goals.

Corporate Information

The Company's corporate website can be found at https://vitesse-vts.com/. The Company makes available free of charge at this website (under the "Investor Relations – SEC Filings" caption) copies of its reports filed or furnished pursuant to Section 13(a) or 15(d) of the Exchange Act, including its Annual Reports on Form 10-K, its Quarterly Reports on Form 10-Q, and its Current Reports on Form 8-K. In addition to its reports filed or furnished with the SEC, the Company publicly discloses material information from time to time in its press releases and Investor presentations, all of which are accessible through the website under the heading "Investor Relations" and the subheading "News & Events." The Company's Code of Business Conduct and

Ethics, Corporate Governance Guidelines, and the charters of the Audit, Compensation, Nominating, Governance and Environmental and Social Responsibility Committees of the Board of Directors are available on the Company's website under the heading "Investor Relations", the subheading "Governance," and the subheading "Governance Documents." References to the Company's website in this Form 10-K are provided as a convenience and do not constitute, and should not be deemed, an incorporation by reference of the information contained on, or available through, the website, and such information should not be considered part of this Form 10-K.

Office Locations

Our principal executive offices are located at 9200 E Mineral Ave, Suite 200, Centennial, CO 80112. Our current office space consists of approximately 15,000 square feet of leased space. We entered into a new office lease agreement in December 2022 which commences in October 2023 for approximately 22,000 square feet of leased space located at 5619 DTC Parkway, Suite 150, Greenwood Village, CO 80111. We believe the new office space will be sufficient to meet our needs as well as support future growth as necessary.

Item 1A. Risk Factors

You should carefully consider the following risks and other information in this Form 10-K. The following risks have generally been separated into five groups: risks relating to our common stock, risks relating to our business, risks relating to our indebtedness, risks relating to the recent Spin-Off and risks relating to legal and regulatory matters. If any of the following events actually occur, our business, financial condition and results of operations could be materially adversely affected, the trading price of our common stock could decline and you could lose all or part of your investment. Additional risks and uncertainties that we do not presently know about or currently believe are not material may also adversely affect our business, financial condition and results of operations.

Summary Risk Factors

We believe that the risks associated with our business, and consequently the risks associated with an investment in our equity or debt securities, fall within the following categories:

Risks Relating to Our Common Stock

- Vitesse is an emerging growth company and the information we provide stockholders may be different from information provided by other public companies, which may result in a less active trading market for our common stock and higher volatility in our stock price.
- Although we expect to pay dividends, we cannot provide assurance that we will pay dividends on our common stock, and our indebtedness may limit our ability to pay dividends on our common stock.
- Certain provisions in our Amended and Restated Certificate of Incorporation, Amended and Restated Bylaws and Delaware law may discourage takeovers.
- Your percentage ownership in Vitesse may be diluted in the future.
- Our Amended and Restated Certificate of Incorporation designate the Court of Chancery of the State of Delaware as the sole and exclusive forum for certain types of actions and proceedings that may be initiated by our stockholders, which could may limit our stockholders' ability to obtain a favorable judicial forum for disputes with us or our directors, officers or other employees.

Risks Relating to Our Business

- Oil and natural gas prices are volatile. Extended declines in oil and natural gas prices have adversely affected, and could in the future adversely affect, our business, financial position, results of operations and cash flow.
- Due to previous declines in oil and natural gas prices, we have in the past taken writedowns of our oil and natural gas properties. We may be required to record further writedowns of our oil and natural gas properties in the future.
- Our estimated proved reserves are based on many assumptions that may prove to be inaccurate. Any material inaccuracies in these reserve estimates or underlying assumptions will materially affect the quantities and present value of our total reserves.
- The present value of future net cash flows from our proved reserves is not necessarily the same as the current market value of our estimated proved reserves.
- As a non-operator, the successful development of our assets relies extensively on third parties, which could have an adverse effect on our results of operations.
- We could experience periods of higher costs as activity levels fluctuate or if oil and natural gas prices rise. These increases could reduce our profitability, cash flow, and ability to complete development activities as planned.
- The development of our proved undeveloped reserves may take longer and may require higher levels of capital expenditures than we currently anticipate. Therefore, these undeveloped reserves may not be ultimately developed or produced.
- Our acquisition strategy will subject us to certain risks associated with the inherent uncertainty in evaluating properties for which we have limited information.
- The majority of our producing properties are located in the Williston Basin, making us vulnerable to risks associated with operating in one major geographic area.
- The loss of any member of our management team, upon whose knowledge, relationships with industry participants, leadership and technical expertise we rely could diminish our ability to conduct our operations and harm our ability to execute our business plan.
- Deficiencies of title to our interests could significantly affect our financial condition.
- Inflation could adversely impact our ability to control our costs, including the operating expenses and capital costs of our operators.
- Our derivatives activities could adversely affect our profitability, cash flow, results of operations and financial condition.

Asset retirement costs may be difficult to predict and may be substantial. Unplanned costs could divert resources from other projects.

Risks Relating to Our Indebtedness

- Any significant reduction in the borrowing base under our Revolving Credit Facility may negatively impact our liquidity and could adversely affect our business and financial results.
- Our Revolving Credit Facility and other agreements governing indebtedness may contain operating and financial restrictions that may restrict our business and financing activities.
- Our ability to pay dividends to our stockholders is restricted by applicable laws and regulations and limited by requirements under our Revolving Credit Facility.
- Variable rate indebtedness could subject us to interest rate risk, which could cause our debt service obligations to increase significantly.
- We may be adversely affected by developments in the SOFR market, changes in the methods by which SOFR is determined or the use of alternative reference rates
- Our business plan requires the expenditure of significant capital, which we may be unable to obtain on favorable terms or at all.

Risks Relating to the Recent Spin-Off

- If the Distribution does not qualify as a transaction that is tax-free for U.S. federal income tax purposes, Jefferies and holders of Jefferies common stock who received shares of Vitesse common stock in connection with the Spin-Off could be subject to significant tax liability.
- We agreed to numerous restrictions to preserve the non-recognition treatment of the Distribution, which may reduce our strategic and operating flexibility.
- We could have an indemnification obligation to Jefferies in certain circumstances if the Distribution were determined not to qualify for tax-free treatment for U.S. federal tax purposes, or in certain other circumstances, which could materially adversely affect our business, financial condition and results of operations.
- We may be unable to achieve some or all of the benefits that we expect to achieve from the Spin-Off, which could materially adversely affect our business, financial condition and results of operations.
- Our management and accounting systems may not be adequately prepared to meet the reporting and other requirements to which we have become subject following the Spin-Off, and we have and will continue to incur increased costs as a result of being an independent publicly traded company.
- Certain members of management and directors may face actual or potential conflicts of interest.

Risks Relating to Legal and Regulatory Matters

- The current presidential administration, acting through the executive branch and/or in coordination with Congress, already has ordered or proposed, and could enact additional rules and regulations that restrict our ability to acquire federal leases in the future and/or impose more onerous permitting and other costly environmental, health and safety requirements.
- Taxable gain or loss on the sale of our common stock could be more or less than expected.
- The IRS Forms 1099-DIV that our stockholders receive from their brokers may over-report dividend income with respect to our common stock for U.S. federal income tax purposes, which may result in a stockholder's overpayment of tax. In addition, failure to report dividend income in a manner consistent with the IRS Forms 1099-DIV may cause the IRS to assert audit adjustments to a stockholder's U.S. federal income tax return. For non-U.S. holders of our common stock, brokers or other withholding agents may overwithhold taxes from dividends paid, in which case a stockholder generally would have to timely file a U.S. tax return or an appropriate claim for refund to claim a refund of the overwithheld taxes.
- Our business involves the selling and shipping by rail of oil, which involves risks of derailment, accidents and liabilities associated with cleanup and damages, as well as potential regulatory changes that may adversely impact our business, financial condition or results of operations.
- Some stockholders might be deemed to have received a taxable distribution as a result of our repurchase of our own stock.
- Our derivative activities expose us to potential regulatory risks.
- Federal and state legislative and regulatory initiatives relating to hydraulic fracturing could result in increased costs and additional operating restrictions or delays.

We describe these and other risks in much greater detail below.

Risks Relating to Our Common Stock

An active, liquid trading market for our common stock may not develop, which may limit your ability to sell your shares.

The Spin-Off occurred in January 2023. Therefore, there has been a public market for our common stock for a short period of time. Although we have listed our common stock on the NYSE under the symbol "VTS," an active trading market for our common stock may not be sustained. A public trading market having the desirable characteristics of depth, liquidity and orderliness depends upon the existence of willing buyers and sellers at any given time, such existence being dependent upon the individual decisions of buyers and sellers over which neither we nor any market maker has control. The failure of an active and liquid trading market to develop and continue would likely have a material adverse effect on the value of our common stock. An inactive market may also impair our ability to raise capital to continue to fund operations by issuing shares and may impair our ability to acquire other companies or assets by using our shares as consideration.

We cannot predict the prices at which our common stock may trade. The market price of our common stock may fluctuate widely, depending on many factors, some of which may be beyond our control, including:

- actual or anticipated fluctuations in our business, financial condition and results of operations due to factors related to our business;
- competition in the oil and natural gas industry and our ability to compete successfully;
- success or failure of our business strategies;
- our ability to retain and recruit qualified personnel;
- our quarterly or annual earnings, or those of other companies in our industry;
- our level of indebtedness, our ability to make payments on or service our indebtedness and our ability to obtain financing as needed;
- announcements by us or our competitors of significant acquisitions or dispositions;
- changes in accounting standards, policies, guidance, interpretations or principles;
- the failure of securities analysts to cover our common stock;
- changes in earnings estimates by securities analysts or our ability to meet those estimates;
- the operating and stock price performance of other comparable companies;
- investor perception of our company and the oil and natural gas industry;
- overall market fluctuations, including the cyclical nature of the oil and natural gas market;
- results from any material litigation or government investigation;
- changes in laws and regulations (including tax laws and regulations) affecting our business; and
- general economic conditions, credit and capital market conditions and other external factors.

Furthermore, our business profile and market capitalization may not fit the investment objectives of some Jefferies shareholders and, as a result, these Jefferies shareholders may sell their shares of our common stock. Low trading volume for our stock may occur if, among other reasons, an active trading market does not develop. This would amplify the effect of the above factors on our stock price volatility.

Vitesse is an emerging growth company and the information we provide stockholders may be different from information provided by other public companies, which may result in a less active trading market for our common stock and higher volatility in our stock price.

Vitesse is an "emerging growth company" as defined by the Jumpstart Our Business Startups Act of 2012. We will continue to be an emerging growth company until the earliest to occur of the following:

- the last day of the fiscal year in which our total annual gross revenues first meet or exceed \$1.235 billion (as adjusted for inflation);
- the date on which we have, during the prior three-year period, issued more than \$1.0 billion in non-convertible debt;
- the last day of the fiscal year in which we (1) have an aggregate worldwide market value of common stock held by non-affiliates of \$700 million or more (measured at the end of each fiscal year) as of the last business day of our most recently completed second fiscal quarter and (2) have been a reporting company under the Exchange Act for at least one year (and filed at least one annual report under the Exchange Act); or
- the last day of the fiscal year following the fifth anniversary of the date of the first sale of our common stock pursuant to an effective registration statement under the

For as long as we are an emerging growth company, we may take advantage of certain exemptions from various reporting requirements that are applicable to other public companies that are not emerging growth companies, including, but not limited to:

- not being required to comply with the auditor attestation requirements in the assessment of our internal control over financial reporting under Section 404(b) of the Sarbanes-Oxley Act of 2002;
- exemption from new or revised financial accounting standards applicable to public companies until such standards are also applicable to private companies;

- reduced disclosure obligations regarding executive compensation in our periodic reports, proxy statements and registration statements; and
- exemptions from the requirement of holding a nonbinding advisory vote on executive compensation and stockholder approval on golden parachute compensation not
 previously approved.

We may choose to take advantage of some or all of these reduced burdens. For example, we have taken advantage of the reduced disclosure obligations regarding executive compensation in this Annual Report on Form 10-K. For as long as we take advantage of the reduced reporting obligations, the information we provide stockholders may be different from information provided by other public companies. In addition, it is possible that some investors will find our common stock less attractive as a result of these elections, which may result in a less active trading market for our common stock and higher volatility in our stock price.

In addition, we may take advantage of the extended transition period that allows an emerging growth company to delay the adoption of certain accounting standards until those standards would otherwise apply to private companies. Our election to use the extended transition period permitted by this election may make it difficult to compare our financial statements to those of non-emerging growth companies and other emerging growth companies that have opted out of the extended transition period and who will comply with new or revised financial accounting standards.

Although we expect to pay dividends, we cannot provide assurance that we will pay dividends on our common stock, and our indebtedness may limit our ability to pay dividends on our common stock.

The timing, declaration, amount of and payment of future dividends, if any, to stockholders will fall within the discretion of our Board. Our Board's decisions regarding the payment of future dividends, if any, will depend upon many factors, including our financial condition, earnings, capital requirements of our business, covenants associated with certain of our debt service obligations, legal requirements or limitations, industry practice, and other factors deemed relevant by our Board. We have not adopted, and do not currently expect to adopt, a separate written dividend policy to reflect our Board's policy. For more information, see Part II, Item 5, Market for Registrant's Common Equity, Related Stockholder Matters and Issuer Purchases of Equity Securities, "Dividend Policy." For a description of the covenants limiting our ability to pay dividends and distributions, see "—Our ability to pay dividends to our stockholders is restricted by applicable laws and regulations and limited by requirements under our Revolving Credit Facility." There can be no assurance that we will pay a dividend in the future or continue to pay any dividend if we do commence paying dividends.

Certain provisions in our Amended and Restated Certificate of Incorporation, Amended and Restated Bylaws and Delaware law may discourage takeovers.

Several provisions of our Amended and Restated Certificate of Incorporation, Amended and Restated Bylaws and Delaware law may discourage, delay or prevent a merger or acquisition that is opposed by our Board. These include provisions that:

- prevent our stockholders from calling a special meeting or acting by written consent;
- require advance notice of any stockholder nomination for the election of directors or any stockholder proposal;
- provide for a plurality voting standard in contested director elections;
- authorize only our Board to fill director vacancies and newly created directorships;
- authorize our Board to adopt, amend or repeal our Amended and Restated Bylaws without stockholder approval; and
- authorize our Board to issue one or more series of "blank check" preferred stock.

In addition, Section 203 of the DGCL, prohibits a Delaware corporation from engaging in a business combination with any interested stockholder for a period of three years following the date the person became an interested stockholder, subject to certain exceptions. In general, Section 203 of the DGCL defines an "interested stockholder" as an entity or person who, together with the entity's or person's affiliates, beneficially owns, or is an affiliate of the corporation and within three years prior to the time of determination of interested stockholder status did own, 15% or more of the outstanding voting stock of the corporation. A Delaware corporation may "opt out" of these provisions with an express provision in its certificate of incorporation. We have not opted out of Section 203 of the DGCL in our Amended and Restated Certificate of Incorporation.

These and other provisions of our Amended and Restated Certificate of Incorporation, Amended and Restated Bylaws and Delaware law may discourage, delay or prevent certain types of transactions involving an actual or a threatened acquisition or change in control of us including unsolicited takeover attempts, even though the transaction may offer our stockholders the opportunity to sell their shares of our common stock at a price above the prevailing market price.

Your percentage ownership in Vitesse may be diluted in the future.

Your percentage ownership in Vitesse may be diluted in the future because of the settlement or exercise of equity-based awards that have been granted and will continue to grant to our directors, officers and other employees under our equity incentive plan. In addition, we may issue equity as all or part of the consideration paid for acquisitions and strategic investments that we may make in the future or as necessary to finance our ongoing operations.

In addition, our Amended and Restated Certificate of Incorporation authorizes us to issue, without the approval of our stockholders, one or more classes or series of preferred stock having such designation, powers, preferences and relative, participating, optional and other special rights, including preferences over our common stock with respect to dividends and distributions, as our Board may generally determine. The terms of one or more classes or series of preferred stock could dilute the voting power or reduce the value of our common stock. For example, we could grant the holders of preferred stock the right to elect some number of the members of our Board in all events or upon the happening of specified events, or the right to veto specified transactions. Similarly, the repurchase or redemption rights or liquidation preferences that we could assign to holders of preferred stock could affect the residual value of our common stock.

Our Amended and Restated Certificate of Incorporation designates the Court of Chancery of the State of Delaware as the sole and exclusive forum for certain types of actions and proceedings that may be initiated by our stockholders, which could limit our stockholders' ability to obtain a favorable judicial forum for disputes with us or our directors, officers or other employees.

Our Amended and Restated Certificate of Incorporation provides that, in all cases to the fullest extent permitted by law, unless we consent in writing to the selection of an alternative forum, the Court of Chancery of the State of Delaware will be the sole and exclusive forum for:

- any derivative action or proceeding brought on our behalf;
- any action or proceeding asserting a claim of breach of a fiduciary duty owed by any current or former director, officer or other employee or stockholder of our company to us or our stockholders;
- any action or proceeding asserting a claim arising pursuant to, or seeking to enforce any right, obligation or remedy under, any provision of Delaware law or our Amended and Restated Certificate of Incorporation or our Amended and Restated Bylaws (with respect to each, as may be amended from time to time); or
- any action or proceeding asserting a claim governed by the internal affairs doctrine or any other action asserting an "internal corporate claim" as that term is defined in Section 115 of the DGCL.

However, if the Court of Chancery of Delaware does not have jurisdiction, the action or proceeding may be brought in any other state or U.S. federal court located within the State of Delaware. Further, our Amended and Restated Certificate of Incorporation provides that, unless we consent in writing to the selection of an alternative forum, to the fullest extent permitted by law, the U.S. federal district courts are the sole and exclusive forum for any complaint asserting a cause of action arising under U.S. federal securities laws.

Any person holding, purchasing or otherwise acquiring any interest in shares of capital stock of us will be deemed to have notice of and have consented to this provision and deemed to have waived any argument relating to the inconvenience of the forum in connection with any action or proceeding described in this provision. This provision may limit a stockholder's ability to bring a claim in a judicial forum that it finds favorable for disputes with us or our directors, officers or other employees, which may discourage such lawsuits. Alternatively, if a court of competent jurisdiction were to find this provision of our Amended and Restated Certificate of Incorporation inapplicable to, or unenforceable in respect of, one or more of the specified types of actions or proceedings, we may incur additional costs associated with resolving such matters in other jurisdictions.

Risks Relating to Our Business

Oil and natural gas prices are volatile. Extended declines in oil and natural gas prices have adversely affected, and could in the future adversely affect, our business, financial position, results of operations and cash flow.

The oil and natural gas markets are very volatile, and we cannot predict future oil and natural gas prices. Oil and natural gas prices have fluctuated significantly, including periods of rapid and material decline, in recent years. The prices we receive for our oil and natural gas production heavily influence our production, revenue, cash flows, profitability, reserve bookings and access to capital. Although we seek to mitigate volatility and potential declines in oil and natural gas prices through derivative arrangements that hedge a portion of our expected production, this merely seeks to mitigate (not eliminate) these risks, and such activities come with their own risks.

The prices we receive for our oil and natural gas production and the levels of our production depend on numerous factors beyond our control. These factors include, but are not limited to, the following:

- changes in global supply and demand for oil and natural gas;
- changes in NYMEX WTI oil prices and NYMEX Henry Hub natural gas prices;
- the volatility and uncertainty of regional pricing differentials;
- future repurchases (or additional possible releases) of oil from the strategic petroleum reserve by the United States Department of Energy;
- the actions of OPEC and other major oil producing countries;
- worldwide and regional economic, political and social conditions impacting the global supply and demand for oil and natural gas, which may be driven by various risks including war, terrorism, political unrest, or health epidemics (such as the global COVID-19 coronavirus outbreak);

- the price and quantity of imports of foreign oil and natural gas;
- political and economic conditions, including embargoes, in oil-producing countries or affecting other oil-producing activity;
- the outbreak or escalation of military hostilities, including between Russia and Ukraine, and the potential destabilizing effect such conflicts may pose for the European continent or the global oil and natural gas markets;
- inflation:
- the level of global oil and natural gas exploration, production activity and inventories;
- changes in U.S. energy policy;
- weather conditions;
- outbreak of disease;
- technological advances affecting energy consumption;
- domestic and foreign governmental taxes, tariffs and/or regulations;
- proximity and capacity of processing, gathering, and storage facilities, oil and natural gas pipelines and other transportation facilities;
- the price and availability of competitors' supplies of oil and natural gas in captive market areas; and
- the price and availability of alternative fuels.

These factors and the volatility of the energy markets make it extremely difficult to predict oil and natural gas prices. A substantial or extended decline in oil or natural gas prices, such as the significant and rapid decline that occurred in 2020, has resulted in and could result in future impairments of our proved oil and natural gas properties and may materially and adversely affect our future business, financial condition, results of operations, liquidity or ability to finance planned capital expenditures. To the extent oil and natural gas prices received from production are insufficient to fund planned capital expenditures, we may be required to reduce spending or borrow or issue additional equity to cover any such shortfall. Lower oil and natural gas prices may limit our ability to comply with the covenants under our Revolving Credit Facility and/or limit our ability to access borrowing availability thereunder, which is dependent on many factors including the value of our proved reserves.

Drilling for and producing oil and natural gas are high risk activities with many uncertainties that could adversely affect our financial condition or results of operations.

Our operators' drilling activities are subject to many risks, including the risk that they will not discover commercially productive reservoirs. Drilling for oil or natural gas can be uneconomical, not only from dry holes, but also from productive wells that do not produce sufficient revenues to be commercially viable. In addition, drilling and producing operations on our acreage may be curtailed, delayed or canceled by our operators as a result of other factors, including:

- declines in oil or natural gas prices;
- infrastructure limitations, such as the natural gas gathering and processing constraints experienced in the Williston Basin in 2019;
- the high cost, shortages or delays of equipment, materials and services;
- unexpected operational events, pipeline ruptures or spills, adverse weather conditions and natural disasters, facility or equipment malfunctions, and equipment failures or accidents;
- title problems:
- pipe or cement failures and casing collapses;
- lost or damaged oilfield development and services tools;
- laws, regulations, and other initiatives related to environmental matters, including those addressing alternative energy sources, the phase-out of fossil fuel vehicles and the risks of global climate change;
- compliance with environmental and other governmental requirements;
- increases in severance taxes;
- regulations, restrictions, moratoria and bans on hydraulic fracturing;
- unusual or unexpected geological formations, and pressure or irregularities in formations;
- loss of drilling fluid circulations;
- environmental hazards, such as oil, natural gas or well fluids spills or releases, pipeline or tank ruptures and discharges of toxic gas;
- fires, blowouts, craterings and explosions;
- uncontrollable flows of oil, natural gas or well fluids;
- pipeline capacity curtailments; and
- demand from investors to return capital to investors and/or conduct share repurchases.

In addition to causing curtailments, delays and cancellations of drilling and producing operations, many of these events can cause substantial losses, including personal injury or loss of life, damage to or destruction of property, natural resources and equipment, pollution, environmental contamination, loss of wells and regulatory penalties. We ordinarily maintain insurance against various losses and liabilities arising from our operations; however, insurance against all operational risks is not available to us.

Additionally, we may elect not to obtain insurance if we believe that the cost of available insurance is excessive relative to the perceived risks presented. Losses could therefore occur for uninsurable or uninsured risks or in amounts in excess of existing insurance coverage. The occurrence of an event that is not fully covered by insurance could have a material adverse impact on our business activities, financial condition and results of operations.

Due to previous declines in oil and natural gas prices, we have in the past taken writedowns of our oil and natural gas properties. We may be required to record further writedowns of our oil and natural gas properties in the future.

In 2020, we were required to write down the carrying value of certain of our oil and natural gas properties, and further writedowns could be required in the future. Under the successful efforts method of accounting, costs associated with the acquisition, drilling, and equipping of successful exploratory wells and costs of successful and unsuccessful development wells are capitalized and depleted, net of estimated salvage values, using the units-of-production method on the basis of a reasonable aggregation of properties within a common geological structural feature or stratigraphic condition, such as a reservoir or field. Exploration, geological and geophysical costs, delay rentals, and drilling costs of unsuccessful exploratory wells are charged to expense as incurred. The sale of a partial interest in a proved property is accounted for as a cost recovery, and no gain or loss is recognized as long as this treatment does not significantly affect the units-of-production amortization rate. A gain or loss is recognized for all other sales of proved properties.

We review our oil and natural gas properties for impairment whenever events and circumstances indicate a decline in the recoverability of their carrying value. We estimate the expected future cash flows of our oil and natural gas properties and compare such cash flows to the carrying amount of the proved oil and natural gas properties to determine if the amount is recoverable. If the carrying amount exceeds the estimated undiscounted future cash flows, we will adjust our proved oil and natural gas properties to estimated fair value. The factors used to estimate fair value include estimates of reserves, future oil and natural gas prices adjusted for basis differentials, future production estimates, anticipated capital expenditures, and a discount rate commensurate with the risk associated with realizing the projected cash flows. The discount rate is a rate that management believes is representative of current market conditions and includes estimates for a risk premium and other operational risks.

A continued period of low prices may force us to incur further material write-downs of our oil and natural gas properties, which could have a material effect on the value of our properties and cause the value of our securities to decline. Additionally, impairments would occur if we were to experience sufficient downward adjustments to our estimated proved reserves or the present value of estimated future net revenues. An impairment recognized in one period may not be reversed in a subsequent period even if higher oil and natural gas prices increase the cost center ceiling applicable to the subsequent period. We have in the past and could in the future incur additional impairments of oil and natural gas properties which may be material.

We have incurred net losses in the past, in part due to fluctuations in oil and gas prices, and we may incur such losses again in the future.

We had net income of \$118.9 million, net income of \$18.1 million, net loss of \$8.9 million and net loss of \$7.4 million during the years ended December 31, 2022, November 30, 2021 and 2020 and the month ended December 31, 2021, respectively. To the extent our production is not hedged, we are exposed to declines in oil and natural gas prices, and our derivative arrangements may be inadequate to protect us from continuing and prolonged declines in oil and natural gas prices. In prior periods, such declines have led to net losses. For example, our net loss for the year ended November 30, 2020 was largely caused by a decrease in oil and natural gas revenue, due primarily to a decrease in the average realized oil and natural gas prices. Unrealized hedging losses on commodity derivatives attributable to significant increases in oil prices may also cause a net loss for a given period.

In addition, fluctuations in oil and natural gas prices have impacted our unit-based compensation expense for prior periods and may impact our stock-based compensation expense. For example, in prior periods we have experienced increases to our unit-based compensation expense primarily due to increased oil and natural gas prices causing the estimated fair value of the liabilities associated with such unit-based compensation to increase, which contributed to net losses recorded during such periods. As a result of the foregoing and other factors, we may continue to incur net losses in the future.

Our estimated proved reserves are based on many assumptions that may prove to be inaccurate. Any material inaccuracies in these reserve estimates or underlying assumptions will materially affect the quantities and present value of our total reserves.

Determining the amount of oil and natural gas recoverable from various formations involves significant complexity and uncertainty. No one can measure underground accumulations of oil or natural gas in an exact way. Oil and natural gas reserve engineering requires subjective estimates of underground accumulations of oil and/or natural gas and assumptions concerning future oil and natural gas prices, production levels, and operating, and development costs. Some of our reserve estimates are made without the benefit of a lengthy production history and are less reliable than estimates based on a lengthy production history. As a result, estimated quantities of proved reserves and projections of future production rates and the timing of development expenditures may prove to be inaccurate.

We routinely make estimates of oil and natural gas reserves in connection with managing our business and preparing reports to our lenders and investors, including in some cases estimates prepared by our internal reserve engineers and professionals that are

not reviewed or audited by an independent reserve engineering firm. We make these reserve estimates using various assumptions, including assumptions as to oil and natural gas prices, development schedules, drilling and operating expenses, capital expenditures, taxes and availability of funds. Some of these assumptions are inherently subjective, and the accuracy of our reserve estimates relies in part on the ability of our management team, reserve engineers and other advisors to make accurate assumptions. Any significant variance from these assumptions by actual figures could greatly affect our estimates of total reserves, the economically recoverable quantities of oil and natural gas attributable to any particular group of properties, the classifications of reserves based on risk of recovery, and estimates of the future net cash flows. Numerous changes over time to the assumptions on which our reserve estimates are based result in the actual quantities of oil and natural gas our operators ultimately recover being different from our reserve estimates. Any significant variance could materially affect the estimated quantities and present value of reserves shown in this Form 10-K, subsequent reports we file with the SEC or other company materials.

Our future success depends on our ability to replace reserves.

Because the rate of production from oil and natural gas properties generally declines as reserves are depleted, our future success depends upon our ability to economically find or acquire and produce additional oil and natural gas reserves. Except to the extent that we acquire additional properties containing proved reserves, conduct successful development activities or, through engineering studies, identify additional behind-pipe zones or secondary recovery reserves, our proved reserves will decline as our reserves are produced. We have added significant net wells and production from wellbore-only acquisitions, where we don't hold the underlying leasehold interest that would entitle us to participate in future wells. Future oil and natural gas production, therefore, is highly dependent upon our level of success in acquiring or finding additional reserves that are economically recoverable. We cannot assure you that we will be able to find or acquire and develop additional reserves at an acceptable cost.

We may acquire significant amounts of unproved property to further our development efforts. Development and drilling and production activities are subject to many risks, including the risk that no commercially productive reservoirs will be discovered. We seek to acquire both proved and producing properties as well as undeveloped acreage that we believe will enhance growth potential and increase our earnings over time. However, we cannot assure you that all of these properties will contain economically viable reserves or that we will not abandon existing properties. Additionally, we cannot assure you that unproved reserves or undeveloped acreage that we acquire will be profitably developed, that new wells drilled on our properties will be productive or that we will recover all or any portion of our capital in our properties and reserves.

The present value of future net cash flows from our proved reserves is not necessarily the same as the current market value of our estimated proved reserves.

We base the estimated discounted future net cash flows from our proved reserves using Standardized Measure and PV-10, each of which uses specified pricing and cost assumptions. However, actual future net cash flows from our oil and natural gas properties will be affected by factors such as the volume, pricing and duration of our hedging contracts; actual prices we receive for oil and natural gas; our actual operating costs in producing oil and natural gas; the amount and timing of our capital expenditures; the amount and timing of actual production; and changes in governmental regulations or taxation. For example, our estimated proved reserves as of December 31, 2022 were calculated under SEC rules by applying year-end SEC prices based on the twelve-month unweighted arithmetic average of the first day of the month oil and natural gas prices for such year end of \$94.14 per Bbl and \$6.36 per MMBtu, which for certain periods during this time were substantially different from the available market prices. In addition, the 10% discount factor we use when calculating discounted future net cash flows may not be the most appropriate discount factor based on interest rates in effect from time to time and risks associated with us or the oil and natural gas industry in general. Any material inaccuracies in these reserve estimates or underlying assumptions will materially affect the quantities and present value of our reserves, which could adversely affect our business, results of operations and financial condition.

Our business depends on transportation and processing facilities and other assets that are owned by third parties.

The marketability of our oil and natural gas depends in part on the availability, proximity and capacity of pipeline systems, processing facilities, oil trucking fleets and rail transportation assets owned by third parties. The lack of available capacity on these systems and facilities, whether as a result of proration, growth in demand outpacing growth in capacity, physical damage, scheduled maintenance, legal or other reasons such as suspension of service due to legal challenges (see below regarding the Dakota Access Pipeline), could result in a substantial increase in costs, declines in realized oil and natural gas prices, the shut-in of producing wells or the delay or discontinuance of development plans for our properties. In recent periods, we experienced significant delays and production curtailments, and declines in realized natural gas prices, that we believe were due in part to natural gas gathering and processing constraints in the Williston Basin. The negative effects arising from these and similar circumstances may last for an extended period of time. In many cases, operators are provided only with limited, if any, notice as to when these circumstances will arise and their duration. In addition, our wells may be drilled in locations that are serviced to a limited extent, if at all, by gathering and transportation pipelines, which may or may not have sufficient capacity to transport production from all of the wells in the area. As a result, we rely on third-party oil trucking to transport a significant portion of our production to third-party transportation pipelines, rail loading facilities and other market access points. In addition, the third

parties on whom operators rely for transportation services are subject to complex federal, state, tribal, and local laws that could adversely affect the cost, manner, or feasibility of conducting business on our oil and natural gas properties. Further, concerns about the safety and security of oil and gas transportation by pipeline may result in public opposition to pipeline development and increased regulation of pipelines by PHMSA. In recent years, PHMSA has increased regulation of onshore gas transmission systems, hazardous liquids pipelines, and gas gathering systems. For example, in November 2021, PHMSA issued a final rule that extended pipeline safety requirements to onshore gas gathering pipelines, and therefore could result in less capacity to transport our products by pipeline. Further, although we do not expect to incur direct costs as a result of increased PHMSA regulation, additional regulation could impact rates charged by our operators and impact their ability to enter into gathering and transportation agreements, which costs could be passed through to us.

The Dakota Access Pipeline (the "DAPL"), a major pipeline transporting oil from the Williston Basin, is subject to ongoing litigation that could threaten its continued operation. In July 2020, a federal district court vacated the DAPL's easement to cross the Missouri River at Lake Oahe and ordered the pipeline be shut down pending the completion of an environmental impact statement ("EIS") to determine whether the DAPL poses a threat to the Missouri River and drinking water supply of the Standing Rock Sioux Reservation. The shut-down order was later reversed on appeal and the DAPL currently remains in operation while the Corps conducts the review, which is currently anticipated to be completed in the spring of 2023. Following completion of the EIS, the Corps will determine whether to grant the DAPL an easement to cross the Missouri River at Lake Oahe or to shut down the pipeline. Moreover, the EIS or the Corps' decision with respect to an easement may subsequently be challenged in court. As a result, a shut-down remains possible, and there is no guarantee that the DAPL will be permitted to continue operations following the completion of the EIS. Any significant curtailment in gathering system or pipeline capacity, or the unavailability of sufficient third-party trucking or rail capacity, could adversely affect our business, results of operations and financial condition.

Seasonal weather conditions, which may be impacted by climate change, may adversely affect our operators' ability to conduct drilling and completion activities and to sell oil and natural gas for periods of time, in some of the areas where our properties are located.

Seasonal weather conditions can limit drilling and completion activities, selling oil and natural gas, and other operations in some of our operating areas. In the Williston Basin, drilling and other oil and natural gas activities on our properties can be adversely affected during the winter months by severe winter weather and drilling on our properties is generally performed during the summer and fall months. These seasonal constraints can pose challenges for meeting well drilling objectives and increase competition for equipment, supplies and personnel during the summer and fall months, which could lead to shortages and increase costs or delay operations. Additionally, many municipalities impose weight restrictions on the paved roads that lead to jobsites due to the muddy conditions caused by spring thaws. This could limit access to jobsites and operators' ability to service wells in these areas.

The frequency and severity of severe winter weather conditions which impact our business activities may also be impacted by the effects of climate change. Energy needs could increase or decrease as a result of extreme weather conditions depending on the duration and magnitude of any such climate changes. Increased energy use due to weather changes may require us to invest in order to serve increased demand. A decrease in energy use due to weather changes may affect our financial condition through decreased revenues. To the extent the frequency of extreme weather events increases, this could increase our operators' costs. If any of these results occur, it could have an adverse effect on our assets and cause us to incur costs in preparing for and responding to them. If any such effects were to occur, our financial condition and results of operations would be materially adversely affected.

As a non-operator, the successful development of our assets relies extensively on third parties, which could have an adverse effect on our results of operations.

We have only participated in wells operated by third parties. The success of our business operations depends on the timing of drilling activities and success of our third-party operators. If our operators are not successful in the development, exploitation, production and exploration activities relating to our leasehold interests, or are unable or unwilling to perform, our financial condition and results of operations would be adversely affected.

These risks are heightened in a low oil and natural gas price environment, which may present significant challenges to our operators. The challenges and risks faced by our operators may be similar to or greater than our own, including with respect to their ability to service their debt, remain in compliance with their debt instruments and, if necessary, access additional capital. Oil and natural gas prices and/or other conditions have in the past and may in the future cause oil and natural gas operators to file for bankruptcy. The insolvency of an operator of any of our properties, the failure of an operator of any of our properties to adequately perform operations or an operator's breach of applicable agreements could reduce our production and revenue and result in our liability to governmental authorities for compliance with environmental, safety and other regulatory requirements, to the operator's suppliers and vendors and to royalty owners under oil and natural gas leases jointly owned with the operator or another insolvent owner.

Our operators will make decisions in connection with their operations (subject to their contractual and legal obligations to other owners of working interests), which may not be in our best interests. We may have no ability to exercise influence over the operational decisions of our operators, including the setting of capital expenditure budgets and drilling locations and schedules. Dependence on our operators could prevent us from realizing our target returns for those locations. The success and timing of development activities by our operators will depend on a number of factors that will largely be outside of our control, including oil and natural gas prices and other factors generally affecting the oil and natural gas industry's operating environment; the timing and amount of capital expenditures; their expertise and financial resources; approval of other participants in drilling wells; selection of technology; and the rate of production of reserves, if any.

The inability of one or more of our operators to meet their obligations to us may adversely affect our financial results.

Our exposures to credit risk are, in part, through receivables resulting from the sale of our oil and natural gas production, which operators market on our behalf to energy marketing companies, refineries and their affiliates. We are subject to credit risk due to the relative concentration of our oil and natural gas receivables with a limited number of operators. This concentration may impact our overall credit risk since these entities may be similarly affected by changes in economic and other conditions. A low oil and natural gas price environment may strain our operators, which could heighten this risk. The inability or failure of our operators to meet their obligations to us or their insolvency or liquidation may adversely affect our financial results.

We could experience periods of higher costs as activity levels fluctuate or if oil and natural gas prices rise. These increases could reduce our profitability, cash flow, and ability to complete development activities as planned.

An increase in oil and natural gas prices or other factors could result in increased development activity and investment in our areas of operations, which may increase competition for and cost of equipment, labor and supplies. Shortages of, or increasing costs for, experienced drilling crews and equipment, labor or supplies could restrict our operators' ability to conduct desired or expected operations. In addition, capital and operating costs in the oil and natural gas industry have generally risen during periods of increasing oil and natural gas prices as producers seek to increase production in order to capitalize on higher oil and natural gas prices. In situations where cost inflation exceeds oil and natural gas price inflation, our profitability and cash flow, and our operators' ability to complete development activities as scheduled and on budget, may be negatively impacted. Any delay in the drilling of new wells or significant increase in drilling costs could reduce our revenues and profitability.

The development of our proved undeveloped reserves may take longer and may require higher levels of capital expenditures than we currently anticipate. Therefore, these undeveloped reserves may not be ultimately developed or produced.

Approximately 38% of our estimated net proved reserves volumes were classified as proved undeveloped as of December 31, 2022. Development of undeveloped reserves may take longer and require higher levels of capital expenditures than we currently anticipate. Delays in the development of our reserves or increases in costs to drill and develop such reserves will reduce the PV-10 value of our estimated proved undeveloped reserves and future net revenues estimated for such reserves and may result in some projects becoming uneconomic. In addition, delays in the development of reserves could cause us to have to reclassify our proved undeveloped reserves as unproved reserves.

Our acquisition strategy will subject us to certain risks associated with the inherent uncertainty in evaluating properties for which we have limited information.

We intend to continue to expand our operations in part through acquisitions. Our decision to acquire a property will depend in part on the evaluation of data obtained from production reports and engineering studies, geophysical and geological analyses and seismic and other information, the results of which are often inconclusive and subject to various interpretations. Also, our reviews of acquired properties are inherently incomplete because it generally is not economically feasible to perform an in-depth review of the individual properties involved in each acquisition. Even a detailed review of records and properties may not necessarily reveal existing or potential problems, nor will it permit us to become sufficiently familiar with the properties to assess fully their deficiencies and potential recoverable reserves. On-site inspections are often not performed on properties being acquired, and environmental matters, such as subsurface contamination, are not necessarily observable even when an on-site inspection is undertaken. Any acquisition involves other potential risks, including, among other things:

- the validity of our assumptions about reserves, future production, revenues and costs;
- a decrease in our liquidity by using a significant portion of our cash from operations or borrowing capacity to finance acquisitions;
- a significant increase in our interest expense or financial leverage if we incur additional debt to finance acquisitions;
- the ultimate value of any contingent consideration agreed to be paid in an acquisition;
- dilution to stockholders if we use equity as consideration for, or to finance, acquisitions;
- the assumption of unknown liabilities, losses or costs for which we are not indemnified or for which our indemnity is inadequate;
- geological risk, which refers to the risk that hydrocarbons may not be present or, if present, may not be recoverable economically;

- an inability to hire, train or retain qualified personnel to manage and operate our growing business and assets; and
- an increase in our costs or a decrease in our revenues associated with any potential royalty owner or landowner claims or disputes, or other litigation encountered in connection with an acquisition.

We may also acquire multiple assets in a single transaction. Portfolio acquisitions via joint-venture or other structures are more complex and expensive than single project acquisitions, and the risk that a multiple-project acquisition will not close may be greater than in a single-project acquisition. An acquisition of a portfolio of projects may result in our ownership of projects in geographically dispersed markets which place additional demands on our ability to manage such operations. A seller may require that a group of projects be purchased as a package, even though one or more of the projects in the portfolio does not meet our strategic objectives. In such cases, we may attempt to make a joint bid with another buyer, and such other buyer may default on its obligations.

Further, we may acquire properties subject to known or unknown liabilities and with limited or no recourse to the former owners or operators. As a result, if liability were asserted against us based upon such properties, we may have to pay substantial sums to dispute or remedy the matter, which could adversely affect our profitability. Unknown liabilities with respect to assets acquired could include, for example: liabilities for clean-up of undiscovered or undisclosed environmental contamination; claims by developers, site owners, vendors or other persons relating to the asset or project site; liabilities incurred in the ordinary course of business; and claims for indemnification by general partners, directors, officers and others indemnified by the former owners of the asset or project sites.

We may be unable to successfully integrate any assets we may acquire in the future into our business or achieve the anticipated benefits of such acquisitions.

Our ability to achieve the anticipated benefits of any future acquisitions will depend in part upon whether we can integrate the acquired assets into our existing business in an efficient and effective manner. We may not be able to accomplish this integration process successfully. The successful acquisition of producing properties requires an assessment of several factors, including:

- recoverable reserves:
- future oil and natural gas prices and their appropriate differentials;
- availability and cost of transportation of production to markets;
- availability and cost of drilling equipment and of skilled personnel;
- development and operating costs including access to water and potential environmental and other liabilities; and
- regulatory, permitting and similar matters.

The accuracy of these assessments is inherently uncertain. In connection with these assessments, we have performed reviews of the subject properties that we believe to be generally consistent with industry practices. The reviews are based on our analysis of historical production data, assumptions regarding capital expenditures and anticipated production declines without review by an independent petroleum engineering firm. Data used in such reviews are typically furnished by the seller or obtained from publicly available sources. Our review may not reveal all existing or potential problems or permit us to fully assess the deficiencies and potential recoverable reserves for all of the acquired properties, and the reserves and production related to the acquired properties may differ materially after such data is reviewed by an independent petroleum engineering firm or further by us. On-site inspections will not always be performed on every well, and environmental problems are not necessarily observable even when an onsite inspection is undertaken. Even when problems are identified, the seller may be unwilling or unable to provide effective contractual protection against all or a portion of the underlying deficiencies. We are often not entitled to contractual indemnification for environmental liabilities and acquire properties on an "as is" basis, and, as is the case with certain liabilities associated with the assets acquired in our recent acquisitions, we are entitled to indemnification for only certain operational liabilities. The integration process may be subject to delays or changed circumstances, and we can give no assurance that our recently acquired assets will perform in accordance with our expectations or that our expectations with respect to integration or cost savings as a result of such acquisitions will materialize.

The majority of our producing properties are located in the Williston Basin, making us vulnerable to risks associated with operating in one major geographic area.

Our oil and natural gas properties are focused on the Williston Basin, which means our current producing properties and new drilling opportunities are geographically concentrated in that area. Because our oil and natural gas properties are not as diversified geographically as some of our competitors, our profitability may be disproportionately exposed to the effect of any regional events, including fluctuations in prices of oil and natural gas produced from the wells in the region, natural disasters, restrictive governmental regulations, transportation capacity constraints, weather, curtailment of production or interruption of transportation and processing, and any resulting delays or interruptions of production from existing or planned new wells.

The loss of any member of our management team, upon whose knowledge, relationships with industry participants, leadership and technical expertise we rely could diminish our ability to conduct our operations and harm our ability to execute our business plan.

Our success depends heavily upon the continued contributions of those members of our management team whose knowledge, relationships with industry participants, leadership and technical expertise would be difficult to replace. In particular, our ability to successfully acquire additional properties, to increase our reserves, to participate in drilling opportunities and to identify and enter into commercial arrangements depends on developing and maintaining close working relationships with industry participants. In addition, our ability to select and evaluate suitable properties and to consummate transactions in a highly competitive environment is dependent on our management team's knowledge and expertise in the industry. To continue to develop our business, we rely on our management team's knowledge and expertise in the industry and will use our management team's relationships with industry participants to enter into strategic relationships. The members of our management team may terminate their employment with our company at any time. If we were to lose members of our management team, we may not be able to replace the knowledge or relationships that they possess and our ability to execute our business plan could be materially harmed.

Deficiencies of title to our leased interests could significantly affect our financial condition.

We typically do not incur the expense of a title examination prior to acquiring oil and natural gas leases or undivided interests in oil and natural gas leases or other developed rights. If an examination of the title history of a property reveals that an oil or natural gas lease or other developed rights have been purchased in error from a person who is not the owner of the mineral interest desired, our interest would substantially decline in value or be eliminated. In such cases, the amount paid for such oil or natural gas lease or leases or other developed rights may be lost. It is generally our practice not to incur the expense of retaining lawyers to examine the title to the mineral interest to be acquired. Rather, we typically rely upon the judgment of our own oil and natural gas landmen who conduct due diligence and perform the fieldwork in examining records in the appropriate governmental or county clerk's office before attempting to acquire a lease or other developed rights in a specific mineral interest.

Prior to drilling an oil or natural gas well, however, it is the normal practice in the oil and natural gas industry for the company acting as the operator of the well to obtain a title examination of the spacing unit within which the proposed oil or natural gas well is to be drilled to ensure there are no obvious deficiencies in title to the well. Frequently, as a result of such examinations, certain curative work must be done to correct deficiencies in the marketability of the title, such as obtaining affidavits of heirship or causing an estate to be administered. Such curative work entails expense, and the operator may elect to proceed with a well despite defects to the title identified in the title opinion. Furthermore, title issues may arise at a later date that were not initially detected in any title review or examination. Any one or more of the foregoing could require us to reverse revenues previously recognized and potentially negatively affect our cash flows and results of operations. Our failure to obtain perfect title to our leaseholds may adversely affect our current production and reserves and our ability in the future to increase production and reserves.

We conduct business in a highly competitive industry.

The oil and natural gas industry is highly competitive. The key areas in respect of which we face competition include: acquisition of assets offered for sale by other companies; access to capital (debt and equity) for financing and operational purposes; purchasing, leasing, hiring, chartering or other procuring of equipment by our operators that may be scarce; and employment of qualified and experienced skilled management and oil and natural gas professionals.

Competition in our markets is intense and depends, among other things, on the number of competitors in the market, their financial resources, their degree of geological, geophysical, engineering and management expertise and capabilities, their pricing policies, their ability to develop properties on time and on budget, their ability to select, acquire and develop reserves and their ability to foster and maintain relationships with the relevant authorities.

Our competitors also include those entities with greater technical, physical and financial resources. Finally, companies and certain private equity firms not previously investing in oil and natural gas may choose to acquire reserves to establish a firm supply or simply as an investment. Any such companies will also increase market competition which may directly affect us. If we are unsuccessful in competing against other companies, our business, results of operations, financial condition or prospects could be materially adversely affected.

The COVID-19 pandemic has had, and may continue to have, an adverse effect on our financial condition and results of operations.

We face risks related to public health crises, including the COVID-19 pandemic. The effects of the COVID-19 pandemic, including travel bans, prohibitions on group events and gatherings, shutdowns of certain businesses, curfews, shelter-in-place orders and recommendations to practice social distancing in addition to other actions taken by both businesses and governments, resulted in a significant and swift reduction in international and U.S. economic activity. The collapse in the demand for oil caused by this unprecedented global health and economic crisis contributed to the significant decrease in oil prices in 2020 and had and could in the future continue to have an adverse impact on our financial condition and results of operations. Since the beginning of 2021, the distribution of COVID-19 vaccines progressed and many government-imposed restrictions were relaxed or rescinded. However, we continue to monitor the effects of the pandemic on our operations. As a result of COVID-19, our operations, and

those of our operators, have and may continue to experience delays or disruptions and temporary suspensions of operations. In addition, our results of operations and financial condition have been and may continue to be adversely affected by COVID-19.

The extent to which our operating and financial results are affected by COVID-19 will depend on various factors and consequences beyond our control, such as the emergence of more contagious and harmful variants of the COVID-19 virus, the duration and scope of the pandemic, additional actions by businesses and governments in response to the pandemic, and the speed and effectiveness of responses to combat the virus. COVID-19, and the volatile regional and global economic conditions stemming from the pandemic, could also aggravate the other risk factors that we identify herein. While the effects of the COVID-19 pandemic have lessened in the United States, we cannot predict the duration or future effects of the pandemic, or more contagious and harmful variants of the COVID-19 virus, and such effects may adversely affect our results of operations and financial condition in a manner that is not currently known to us or that we do not currently consider to present significant risks to our operations.

The ongoing military conflict between Ukraine and Russia has caused unstable market and economic conditions and is expected to have additional global consequences, such as heightened risks of cyberattacks. Our business, financial condition, and results of operations may be materially adversely affected by the negative global and economic impact resulting from the military conflict in Ukraine or any other geopolitical tensions.

U.S. and global markets are experiencing volatility and disruption following the escalation of geopolitical tensions and the start of the military conflict between Russia and Ukraine. On February 24, 2022, a full-scale military invasion of Ukraine by Russian troops began. Although the length and impact of the ongoing military conflict is highly unpredictable, the military conflict in Ukraine has led to market disruptions, including significant volatility in oil and natural gas prices, credit and capital markets, as well as supply chain disruptions. Various of Russia's actions have led to sanctions and other penalties being levied by the United States, the European Union, and other countries, as well as other public and private actors and companies, against Russia and certain other geographic areas, including restrictions on imports of Russian oil, LNG and coal. These disruptions in the oil and natural gas markets have caused, and could continue to cause, significant volatility in energy prices, which could have a material effect on our business. Additional potential sanctions and penalties have also been proposed and/or threatened.

In addition, the United States and other countries have imposed sanctions on Russia which increases the risk that Russia, as a retaliatory action, may launch cyberattacks against the United States, its government, infrastructure and businesses. On March 21, 2022, the Biden Administration issued warnings about the potential for Russia to engage in malicious cyber activity against the United States in response to the economic sanctions that have been imposed.

Prolonged unfavorable economic conditions or uncertainty as a result of the military conflict between Russia and Ukraine may adversely affect our business, financial condition, and results of operations. Any of the foregoing may also magnify the impact of other risks described in this Form 10-K.

Inflation could adversely impact our ability to control our costs, including the operating expenses and capital costs of our operators.

Although inflation in the United States has been relatively low in recent years, it rose significantly beginning in the second half of 2021 and has continued to rise in 2022. This is believed to be the result of the economic impact from the COVID-19 pandemic, including the effects of global supply chain disruptions and government stimulus packages, among other factors. Global, industry-wide supply chain disruptions caused by the COVID-19 pandemic have resulted in shortages in labor, materials and services. Such shortages have resulted in inflationary cost increases for labor, materials and services and could continue to cause costs to increase as well as scarcity of certain products and raw materials. We have experienced drilling and completion cost increases of approximately 10% between 2021 and 2022, and we cannot predict the extent of any future increases. To the extent elevated inflation remains, our operators may experience further cost increases for their operations, including oilfield services, labor costs, and equipment if drilling activity in our operators' areas of operations increases. Higher oil and natural gas prices may cause the costs of materials and services to continue to rise. We cannot predict any future trends in the rate of inflation and a significant increase in inflation, to the extent we are unable to recover higher costs through higher oil and natural gas prices and revenues, would negatively impact our business, financial condition and results of operations.

Our derivatives activities could adversely affect our profitability, cash flow, results of operations and financial condition.

To achieve more predictable cash flows and reduce our exposure to adverse fluctuations in the price of oil and natural gas, we enter into derivative instrument contracts for a portion of our expected production, which may include swaps, collars, puts and other structures. See Part II, Item 7A, Quantitative and Qualitative Disclosure About Market Risk, "Commodity Price Risk." By using derivative instrument contracts to reduce our exposure to adverse fluctuations in the price of oil and natural gas, we could limit the benefit we would receive from increases in the prices for oil and natural gas, which could have an adverse effect on our profitability, cash flow, results of operations and financial condition. Likewise, to the extent our production is not hedged, we are exposed to declines in oil and natural gas prices, and our derivative arrangements may be inadequate to protect us from continuing and prolonged declines in oil and natural gas prices. In accordance with applicable accounting principles, we are required to record our derivatives at fair market value, and they are included on our balance sheet as assets or liabilities and in our

statements of operations as gain (loss) on commodity derivatives, net. Accordingly, our earnings may fluctuate significantly as a result of changes in the fair market value of our derivative instruments. In addition, while intended to mitigate the effects of volatile oil and natural gas prices, our derivatives transactions may limit our potential gains and increase our potential losses if oil and natural gas prices were to rise substantially over the price established by the hedge.

Our actual future production may be significantly higher or lower than we estimate at the time we enter into derivative contracts for such period. If the actual amount of production is higher than we estimate, we will have greater oil and natural gas price exposure than we intended. If the actual amount of production is lower than the notional amount that is subject to our derivative financial instruments, we might be forced to satisfy all or a portion of our derivative transactions without the benefit of the cash flow from our sale of the underlying physical commodity, resulting in a substantial diminution of our liquidity. As a result of these factors, our hedging activities may not be as effective as we intend in reducing the volatility of our cash flows, and in certain circumstances may actually increase the volatility of our cash flows. In addition, such transactions may expose us to the risk of loss in certain circumstances, including instances in which a counterparty to our derivative contracts is unable to satisfy its obligations under the contracts; our production is less than expected; or there is a widening of price differentials between delivery points for our production and the delivery point assumed in the derivative arrangement. Disruptions in the financial markets could lead to sudden decreases in a counterparty's liquidity, which could make it unable to perform under the terms of the contracts, and we may not be able to realize the benefit of the contracts. We are unable to predict sudden changes in a counterparty's creditworthiness or ability to perform. Even if we do accurately predict sudden changes, our ability to negate the risk may be limited depending upon market conditions.

Asset retirement costs may be difficult to predict and may be substantial. Unplanned costs could divert resources from other projects.

We are responsible for costs associated with plugging, abandoning and reclaiming wells, pipelines and other facilities that we use for production of oil and natural gas reserves. Abandonment and reclamation of these facilities and the costs associated therewith is often referred to as "asset retirement." We accrue a liability for asset retirement costs associated with our wells, but have not established any cash reserve account for these potential costs in respect of any of our properties. It may be difficult for us to predict such asset retirement costs. If asset retirement is required before economic depletion of our properties or if our estimates of the costs of asset retirement exceed the value of the reserves remaining at any particular time to cover such asset retirement costs, we may have to draw on funds from other sources to satisfy such costs, which may be substantial. The use of other funds to satisfy such asset retirement costs could impair our ability to dedicate our capital to other areas of our business.

We depend on computer and telecommunications systems, and failures in our systems or cyber security threats, attacks or other disruptions could significantly disrupt our business operations.

We have entered into agreements with third parties for hardware, software, telecommunications and other information technology services in connection with our business. In addition, we have developed or may develop proprietary software systems, management techniques and other information technologies incorporating software licensed from third parties. It is possible that we, or these third parties, could incur interruptions from cyber security attacks, computer viruses or malware, or that third-party service providers could cause a breach of our data. We believe that we have positive relations with our related vendors and maintain adequate anti-virus and malware software and controls; however, any interruptions to our arrangements with third parties for our computing and communications infrastructure or any other interruptions to, or breaches of, our information systems could lead to data corruption, communication interruption, loss of sensitive or confidential information or otherwise significantly disrupt our business operations. Although we utilize various procedures and controls to monitor these threats and mitigate our exposure to such threats, there can be no assurance that these procedures and controls will be sufficient in preventing security threats from materializing. Furthermore, various third-party resources that we rely on, directly or indirectly, in the operation of our business (such as pipelines and other infrastructure) could suffer interruptions or breaches from cyber-attacks or similar events that are entirely outside our control, and any such events could significantly disrupt our business operations and/or have a material adverse effect on our results of operations. To our knowledge we have not experienced any material losses relating to cyber-attacks; however, there can be no assurance that we will not suffer material losses in the future.

In addition, our operators face various security threats, including cyber security threats to gain unauthorized access to sensitive information or to render data or systems unusable, threats to the security of their facilities and infrastructure or third-party facilities and infrastructure, such as processing plants and pipelines, and threats from terrorist acts. If any of these security breaches were to occur, they could lead to losses of sensitive information, critical infrastructure or capabilities essential to operations and could have a material adverse effect on our financial position, results of operations or cash flows. The U.S. government has issued warnings that U.S. energy assets may be the future targets of terrorist organizations. These developments subject operations on our oil and natural gas properties to increased risks. Any future terrorist attack at our operators' facilities, or those of their purchasers or vendors, could have a material adverse effect on our financial condition and operations.

Decarbonization measures and related governmental initiatives, technological advances and negative shift in market perception towards the oil and natural gas industry could reduce demand for oil and natural gas.

Decarbonization measures, alternative fuel requirements, increasing consumer demand for alternatives to oil and natural gas, technological advances in fuel economy and energy generation devices, and the increased competitiveness of alternative energy sources could reduce demand for oil and natural gas. Additionally, the increased competitiveness of alternative energy sources (such as wind, solar, geothermal, tidal, fuel cells and biofuels) could reduce demand for oil and natural gas and, therefore, our revenues.

Our business could also be impacted by governmental initiatives to encourage the conservation of energy or the use of alternative energy sources. For example, in November 2021, the Biden Administration released "The Long-Term Strategy of the United States: Pathways to Net-Zero Greenhouse Gas Emissions by 2050," which establishes a roadmap to net zero emissions in the United States by 2050 through, among other things, improving energy efficiency; decarbonizing energy sources via electricity, hydrogen, and sustainable biofuels; eliminating subsidies provided to the fossil fuel industry; reducing non-CO2 GHG emissions, such as methane and nitrous oxide; and increasing the emphasis on climate-related risks across government agencies and economic sectors. In addition, in August 2022, Congress passed, and President Biden signed, the Inflation Reduction Act of 2022. The Inflation Reduction Act of 2022 includes a variety of clean-energy tax credits and establishes a program designed to reduce methane emissions from oil and gas operations. These initiatives or similar state or federal initiatives to reduce energy consumption or encourage a shift away from fossil fuels could reduce demand for hydrocarbons and have a material adverse effect on our earnings, cash flows and financial condition.

Additionally, certain segments of the investor community have recently expressed negative sentiment towards investing in the oil and natural gas industry. Recent equity returns in the sector versus other industry sectors have led to lower oil and natural gas representation in certain key equity market indices. Some investors, including certain pension funds, university endowments and family foundations, have stated policies to reduce or eliminate their investments in the oil and natural gas sector based on social and environmental considerations. Furthermore, certain other stakeholders have pressured commercial and investment banks to stop funding oil and natural gas projects. With the continued volatility in oil and natural gas prices, and the possibility that interest rates will continue to rise in the near term, increasing the cost of borrowing, certain investors have emphasized capital efficiency and free cash flow from earnings as key drivers for energy companies, especially shale producers. This may also result in a reduction of available capital funding for potential development projects, further impacting our future financial results.

The impact of the changing demand for oil and natural gas services and products, together with a change in investor sentiment, may have a material adverse effect on our business, financial condition, results of operations and cash flows. Furthermore, if we are unable to achieve the desired level of capital efficiency or free cash flow within the timeframe expected by the market, our stock price may be adversely affected.

Increased attention to ESG matters may impact our business.

Increasing attention to climate change, increasing societal expectations on companies to address climate change, increasing investor and societal expectations regarding voluntary ESG disclosures, and increasing consumer demand for alternatives to oil and natural gas may result in increased costs, reduced demand for our products, reduced profits, increased investigations and litigation, and negative impacts on our access to capital markets. Increasing attention to climate change and any related negative public perception regarding our industry, for example, may result in demand shifts for natural gas and oil products, increased litigation risk, and increased regulatory, legislative and judicial scrutiny, which may, in turn, lead to new state and federal safety and environmental laws, regulations, guidelines and enforcement interpretations.

In addition, organizations that provide information to investors on corporate governance and related matters have developed ratings processes for evaluating companies on their approach to ESG matters. Such ratings are used by some investors to inform their investment and voting decisions. Unfavorable ESG ratings and recent activism directed at shifting funding away from companies with energy-related assets could lead to increased negative investor sentiment toward us and our industry and to the diversion of investment to other industries, which could have a negative impact on our stock price and our access to and costs of capital. Also, institutional lenders may, of their own accord, elect not to provide funding for fossil fuel energy companies based on climate change related concerns, which could affect our access to capital for potential growth projects.

Risks Relating to Our Indebtedness

Any significant reduction in the borrowing base under our Revolving Credit Facility may negatively impact our liquidity and could adversely affect our business and financial results.

Availability under our Revolving Credit Facility is subject to a borrowing base, with scheduled semiannual and other elective borrowing base redeterminations based upon, among other things, projected revenues from, and asset values of, the oil and natural gas properties securing the Revolving Credit Facility. As a result of these borrowing base redeterminations, the lenders under the Revolving Credit Facility are able to unilaterally determine and adjust the borrowing base and the borrowings permitted to be outstanding under our Revolving Credit Facility. Reductions in estimates of our producing oil and natural gas reserves could result in a reduction of our borrowing base thereunder. The same could also arise from other factors, including but not limited to lower commodity prices or production; operating difficulties; changes in oil and natural gas reserve engineering; increased operating and/or capital costs; lending requirements or regulations; or other factors affecting our lenders' ability or willingness to

lend (including factors that may be unrelated to our company). Any significant reduction in our borrowing base could result in a default under current and/or future debt instruments, negatively impact our liquidity and our ability to fund our operations and, as a result, could have a material adverse effect on our financial position, results of operations and cash flow. Further, if the outstanding borrowings under our Revolving Credit Facility were to exceed the borrowing base as a result of any such redetermination, we could be required to repay the excess. If we do not have sufficient funds and we are otherwise unable to arrange new financing, we may have to sell significant assets or take other actions. Any such sale or other actions could have a material adverse effect on our business and financial results.

Our Revolving Credit Facility and other agreements governing indebtedness may contain operating and financial restrictions that may restrict our business and financing activities.

Our Revolving Credit Facility contains a number of restrictive covenants that impose operating and financial restrictions on us, including restrictions on our ability to, among other things: declare or pay any dividend or make any other distributions on, purchase or redeem our equity interests; make loans or certain investments; make certain acquisitions; incur or guarantee additional indebtedness or issue certain types of equity securities; incur liens; transfer or sell assets; create subsidiaries; consolidate, merge or transfer all or substantially all of our assets; and engage in transactions with our affiliates. For a description of the covenants limiting our ability to pay dividends and distributions, see "—Our ability to pay dividends to our stockholders is restricted by applicable laws and regulations and limited by requirements under our Revolving Credit Facility." In addition, the Revolving Credit Facility requires us to maintain compliance with certain financial covenants and other covenants. As a result of these covenants, we could be limited in the manner in which we conduct our business, and we may be unable to engage in favorable business activities or finance future operations or capital needs.

Our ability to comply with some of these covenants and restrictions may be affected by events beyond our control. If market or other economic conditions deteriorate, our ability to comply with these covenants may be impaired. A failure to comply with the covenants, ratios or tests in our Revolving Credit Facility or any other indebtedness could result in an event of default under our Revolving Credit Facility, which, if not cured or waived, could have a material adverse effect on our business, financial condition and results of operations. If an event of default under our Revolving Credit Facility occurs and remains uncured, the lenders thereunder would not be required to lend any additional amounts to us and could elect to declare all borrowings outstanding, together with accrued and unpaid interest and fees, to be immediately due and payable. If the payment of debt were accelerated, cash flows from our operations may be insufficient to repay such debt in full and our stockholders could experience a partial or total loss of their investment. Our Revolving Credit Facility contains customary events of default, including the occurrence of a change in control.

An event of default or an acceleration under our Revolving Credit Facility could result in an event of default and an acceleration under other existing or future indebtedness. Conversely, an event of default or an acceleration under any other existing or future indebtedness could result in an event of default and an acceleration under our Revolving Credit Facility. In addition our obligations under the Revolving Credit Facility are collateralized by perfected liens and security interests on substantially all of our assets and if we default thereunder the lenders could seek to foreclose on our assets.

We may not be able to generate enough cash flow to meet our debt obligations or to pay dividends to our stockholders.

Our earnings and cash flow may vary significantly from year to year due to the cyclical nature of our industry. As a result, the amount of debt that we can service in some periods may not be appropriate for us in other periods. Additionally, our future cash flow may be insufficient to meet our debt obligations and commitments, or to permit us to pay dividends to our stockholders. Any insufficiency could negatively impact our business. A range of economic, competitive, business and industry factors will affect our future financial performance, and, as a result, our ability to generate cash flow from operations and to pay our debt or dividends. Many of these factors, such as oil and natural gas prices, economic and financial conditions in our industry and the global economy or competitive initiatives of our competitors, are beyond our control.

If we do not generate enough cash flow from operations to satisfy our debt obligations, we may have to undertake alternative financing plans, such as refinancing or restructuring our debt; selling assets; reducing or delaying capital investments; or seeking to raise additional capital. However, we cannot assure you that undertaking alternative financing plans, if necessary, would allow us to meet our debt obligations or pay dividends. Our inability to generate sufficient cash flow to satisfy our debt obligations or pay dividends, or to obtain alternative financing, could materially and adversely affect our business, financial condition, results of operations and prospects.

Our ability to pay dividends to our stockholders is restricted by applicable laws and regulations and limited by requirements under our Revolving Credit Facility.

Holders of our common stock are only entitled to receive such cash dividends as our Board, in its sole discretion, may declare out of funds legally available for such payments. We made cash distributions to our members totaling \$0.0 million and \$12.0 million during the years ended November 30, 2020 and 2021, respectively, and \$6.0 million and \$36.0 million during the one month and year ended December 31, 2021 and 2022, respectively. We cannot assure you that we will pay dividends in the future. Our Board

may change the timing and amount of any future dividend payments or eliminate the payment of future dividends to our stockholders at its discretion, without notice to our stockholders. Any future determination relating to our dividend policy will be dependent on a variety of factors, including our financial condition, earnings, legal requirements, our general liquidity needs, and other factors that our Board deems relevant. Our ability to declare and pay dividends to our stockholders is subject to certain laws, regulations, and policies, including minimum capital requirements and, as a Delaware corporation, we are subject to certain restrictions on dividends under the DGCL. Under the DGCL, our Board may not authorize payment of a dividend unless it is either paid out of our surplus, as calculated in accordance with the DGCL, or if we do not have a surplus, it is paid out of our net profits for the fiscal year in which the dividend is declared and/or the preceding fiscal year. Finally, our ability to pay dividends to our stockholders is limited by covenants in the Revolving Credit Facility and may be limited by covenants in any debt agreements that we may enter into in the future. Under our Revolving Credit Facility, we are permitted to make cash distributions without limit to our equity holders if (i) no event of default or borrowing base deficiency (i.e., outstanding debt (including loans and letters of credit) exceeds the borrowing base) then exists or would result from such distribution and (ii) after giving effect to such distribution, (a) our total outstanding credit usage does not exceed 80% of the least of (the following collectively referred to as "Commitments"): (1) \$500 million, (2) our then-effective borrowing base, and (3) the theneffective aggregate amount of our lenders' commitments and (b) as of the date of such distribution, the EBITDAX Ratio does not exceed 1.50 to 1.00. If our EBITDAX Ratio does not exceed 2.25 to 1.00, and if our total outstanding credit usage does not exceed 80% of the Commitments, we may also make distributions if our distributable free cash flow (as defined under the Revolving Credit Facility) is greater than \$0 and we have delivered a certificate to our lenders attesting to the foregoing. The summaries above do not purport to be complete and you are encouraged to read the Revolving Credit Facility, which is filed as an exhibit to this Annual Report on Form 10-K, for greater detail with respect to these provisions. As a consequence of these various limitations and restrictions, we may not be able to make, or may have to reduce or eliminate at any time, the payment of dividends on our common stock. If as a result, we are unable to pay dividends, investors may be forced to rely on sales of their common stock after price appreciation, which may never occur, as the only way to realize a return on their investment. Any change in the level of our dividends or the suspension of the payment thereof could have a material adverse effect on the market price of our common stock.

Variable rate indebtedness could subject us to interest rate risk, which could cause our debt service obligations to increase significantly.

Our Revolving Credit Facility uses SOFR as a reference rate for borrowings. Borrowings under our Revolving Credit Facility may bear interest at variable rates and expose us to interest rate risk. If interest rates increase and we are unable to effectively hedge our interest rate risk, our debt service obligations on the variable rate indebtedness would increase even if the amount borrowed remained the same, and our net income and cash available for servicing our indebtedness would decrease.

We may be adversely affected by developments in the SOFR market, changes in the methods by which SOFR is determined or the use of alternative reference rates.

In 2017, the U.K. Financial Conduct Authority announced that it intended to phase out LIBOR, and in 2021, it announced that all LIBOR settings will either cease to be provided by any administrator or no longer be representative immediately after December 31, 2021, in the case of one-week and two-month U.S. Dollar settings, and immediately after June 30, 2023, in the case of the remaining U.S. Dollar settings. The Federal Reserve also has advised banks to cease entering into new contracts that use U.S. Dollar LIBOR as a reference rate. The Alternative Refinance Rate Committee, a committee convened by the Federal Reserve that includes major market participants, has identified SOFR, a new index calculated by short-term repurchase agreements, backed by U.S. Treasury securities, as its preferred alternative rate for LIBOR in the U.S. Although SOFR appears to be the preferred replacement rate for U.S. Dollar LIBOR, it is unclear if other benchmarks may emerge. The consequences of these developments cannot be entirely predicted, and there can be no assurance that they will not result in financial market disruptions, significant increases in benchmark interest rates, substantially higher financing costs or a shortage of available debt financing, any of which could have an adverse effect on our business, financial position and results of operations, and our ability to pay dividends on our common stock.

Our business plan requires the expenditure of significant capital, which we may be unable to obtain on favorable terms or at all.

Our acquisition and development activities require substantial capital expenditures. Historically, we have funded our capital expenditures through a combination of cash flow from operations, borrowings under our credit facilities and equity issuances. Cash reserves, cash from operations and borrowings under our Revolving Credit Facility may not be sufficient to fund our continuing operations and business plan and goals. We may require additional capital and we may be unable to obtain such capital if and when required. If our access to capital were limited due to numerous factors, which could include a decrease in operating cash flow due to lower oil and natural gas prices or decreased production or deterioration of the credit and capital markets, we would have a reduced ability to develop our properties, replace our reserves and pursue our business plan and goals. We may not be able to incur additional debt under our Revolving Credit Facility, issue debt or equity, engage in asset sales or access other methods of financing on acceptable terms or at all. If the amount of capital we are able to raise from financing activities, together with our cash from operations, is not sufficient to satisfy our capital requirements, we may not be able to implement our business

plan and may be required to scale back our operations, sell assets at unattractive prices or obtain financing on unattractive terms, any of which could adversely affect our business, results of operations and financial condition.

Risks Relating to the Recent Spin-Off

If the Distribution does not qualify as a transaction that is tax-free for U.S. federal income tax purposes, Jefferies and holders of Jefferies common stock who received shares of Vitesse common stock in connection with the Spin-Off could be subject to significant tax liability.

In connection with the Spin-Off, Jefferies' received (1) the IRS Ruling and (2) an opinion of Morgan, Lewis & Bockius LLP, each substantially to the effect that, subject to the limitations specified therein and the accuracy of and compliance with certain representations, warranties and covenants, the Distribution, together with certain related transactions, qualified as a tax-free "reorganization" for U.S. federal income tax purposes under Section 368(a)(1)(D) of the Code and the Distribution qualified as a tax-free distribution within the meaning of Section 355 of the Code.

Although the IRS Ruling is generally binding on the IRS, the continuing validity of the IRS Ruling is subject to the accuracy of the factual representations made in the ruling request. In addition, Jefferies obtained an opinion of Morgan, Lewis & Bockius LLP as described above. In rendering its opinion, Morgan, Lewis & Bockius LLP relied on (1) customary representations and covenants made by Jefferies and Vitesse and (2) specified assumptions, including an assumption regarding the completion of the Distribution and certain related transactions in the manner contemplated by the transaction agreements. If any of those representations, covenants or assumptions are inaccurate, Morgan, Lewis & Bockius LLP's opinion may not be valid and the tax consequences of the Distribution and certain related transactions could differ from those described above.

Notwithstanding the receipt of the IRS Ruling and tax opinion, there can be no assurance that the IRS or a court will not take a contrary position and the consequences of the Distribution and certain related transactions to Jefferies and the holders of Jefferies common stock could be materially different from, and worse than, the U.S. federal income tax consequences described above.

If it were determined that the Distribution, together with certain related transactions, did not qualify as a tax-free "reorganization" within the meaning of Section 368(a)(1)(D) of the Code and the Distribution did not qualify as a distribution to which Section 355 of the Code applies, Jefferies would generally be subject to tax as if it sold the Vitesse common stock in a transaction taxable to Jefferies, which could result in a material tax liability. In addition, Jefferies shareholders who are U.S. holders would generally, for U.S. federal income tax purposes, be treated as receiving a distribution in an amount equal to the fair market value of our common stock received, which could result in a material tax liability.

We agreed to numerous restrictions to preserve the non-recognition treatment of the Distribution, which may reduce our strategic and operating flexibility.

We agreed in the Tax Matters Agreement to covenants and indemnification obligations that address compliance with Section 355(e) of the Code. These covenants and indemnification obligations may limit our ability to pursue strategic transactions or engage in new businesses or other transactions that may otherwise maximize the value of our business, and might discourage or delay a strategic transaction that our stockholders may consider favorable, including share repurchases, stock issuances, certain asset dispositions and other strategic transactions. To preserve the tax-free treatment of the Distribution, and in addition to our indemnity obligations described above, the Tax Matters Agreement restricts us, for the two-year period following the Distribution, except in specific circumstances, from: (1) entering into any transaction pursuant to which all or a specified portion of our stock would be acquired, whether by merger or otherwise, (2) issuing equity securities in a manner that could reasonably be expected to have adverse consequences under Section 355(e) of the Code, (3) repurchasing shares of our stock other than in certain open-market transactions, (4) ceasing to actively conduct certain of our businesses or (5) taking or failing to take any other action that prevents the Distribution and certain related transactions from qualifying as a transaction that is generally tax-free for U.S. federal income tax purposes under Sections 355 and 368(a)(1)(D) of the Code. For more information, see Part III, Item 13, Certain Relationships and Related Transactions, and Director Independence.

We could have an indemnification obligation to Jefferies in certain circumstances if the Distribution were determined not to qualify for tax-free treatment for U.S. federal tax purposes, or in certain other circumstances, which could materially adversely affect our business, financial condition and results of operations.

In connection with the Spin-Off, we entered into a Tax Matters Agreement with Jefferies. The terms of the Tax Matters Agreement require us to indemnify Jefferies and certain related parties for certain taxes and losses that (i) result primarily from, individually or in the aggregate, the breach of certain representations and warranties made by us (including in connection with the receipt by Jefferies of the IRS Ruling or the opinion of Morgan, Lewis & Bockius LLP regarding the tax treatment of the Distribution) or covenants made by us (applicable to actions or failures to act by us and our subsidiaries following the completion of the Distribution), (ii) are attributable to actions we take following the Distribution and result from the failure of the transfer of the Vitesse Energy equity interests to Vitesse, together with the Distribution, to qualify as (a) a reorganization described in Section 355(a) and Section 368(a)(1)(D) of the Code, (b) a transaction in which the stock distributed thereby is "qualified property" for purposes of Sections 355(c) and 361(c) of the Code, or (c) a transaction in which Jefferies, Vitesse and the holders of Jefferies common stock recognize no income or gain for U.S. federal income tax purposes pursuant to Sections 355, 361 and 1032 of the Code, including, as a result of the application of Section 355(e) of the Code to the Distribution as a result of a 50% or

greater change in ownership as described below, or (iii) are attributable to taxes with respect to Vitesse Energy or Vitesse Oil for tax periods or portions thereof ending before the Distribution, including as may arise on audit.

Even if the Distribution were otherwise to qualify as a tax-free transaction under Section 368(a)(1)(D) and Section 355 of the Code, the Distribution would be taxable to Jefferies (but not to Jefferies' shareholders) pursuant to Section 355(e) of the Code if there were a 50% or greater change in beneficial ownership of either Jefferies or Vitesse as part of a plan or series of related transactions that included the Distribution. For this purpose, any acquisitions of Jefferies or our common stock during the four-year period beginning on the date that begins two years before the date of the Distribution are presumed to be part of such a plan, although we or Jefferies may rebut that presumption. The U.S. federal income tax rules for determining whether there has been a 50% or greater change in beneficial ownership of Jefferies and Vitesse, and the period during which that change is measured, are complex and include the aggregation and attribution rules of Section 355(e)(4)(C) of the Code. The Distribution itself does not give rise to a change in beneficial ownership, and public trading of the stock of Jefferies or Vitesse by small stockholders does not give rise to a change in beneficial ownership, but many other transactions could do so. Such transactions may include (but are not limited to) acquisitions by Vitesse or Jefferies using its own stock, the merger or consolidation of Vitesse or Jefferies with or into another company, redemptions, recapitalizations, stock dividends, and sales or issuances of stock.

Any such indemnification obligation could materially adversely affect our business, financial condition and results of operations. For more information, see Part III, Item 13, Certain Relationships and Related Transactions, and Director Independence.

We may be unable to achieve some or all of the benefits that we expect to achieve from the Spin-Off, which could materially adversely affect our business, financial condition and results of operations.

We believe that, as an independent, publicly traded company, we are able to, among other things, more effectively articulate a clear investment proposition to attract a long-term investor base suited to our business, growth profile and capital allocation priorities. However, we may not achieve the anticipated benefits from the Spin-Off for a variety of reasons, including, among other things:

- we may be more susceptible to market fluctuations, the risk of takeover by third parties and other adverse events because our business will be less diversified than Jefferies' businesses prior to the Spin-Off;
- the Spin-Off required us to incur significant costs, including accounting, tax, legal and other professional services costs, recruiting and relocation costs associated with hiring key senior management personnel who are new to our company, costs to retain key management personnel, tax costs and costs to shared systems and other unforeseen dis-synergy costs; and
- under the terms of the Tax Matters Agreement that we entered into with Jefferies, we will be restricted from taking certain actions that could cause the Spin-Off or other related transactions to fail to qualify as a tax-free transaction and these restrictions may limit us for a period of time from pursuing certain strategic transactions and equity issuances or engaging in other transactions that might increase the value of our business.

If we fail to achieve some or all of the benefits that we expect to achieve as an independent company, or do not achieve them in the time we expect, our business, financial condition and results of operations could be materially adversely affected.

Our management and accounting systems may not be adequately prepared to meet the reporting and other requirements to which we have become subject following the Spin-Off, and we have and will continue to incur increased costs as a result of being an independent publicly traded company.

As an independent public company, we are subject to the reporting requirements of the Exchange Act, the Sarbanes-Oxley Act of 2002 and the Dodd-Frank Act and are required to prepare our financial statements according to the rules and regulations required by the SEC. These reporting and other obligations place significant demands on our management and on administrative and operational resources. Moreover, to comply with these requirements, we have had to implement additional financial and management controls, reporting systems and procedures, and may need to hire additional accounting and finance staff. We expect to incur additional annual expenses related to these requirements. If our financial and management controls, reporting systems, information technology and procedures are not adequately prepared, our ability to comply with our financial reporting requirements and other rules that apply to reporting companies under the Exchange Act could be impaired. We have also incurred additional expenses in order to obtain new director and officer liability insurance.

Other significant changes may occur in our cost structure, management, financing and business operations as a result of operating as an independent publicly traded company. As such, our historical financial data may not be indicative of our future performance as an independent, publicly traded company. For additional information about our past financial performance and the basis of presentation of our financial statements, see Part II, Item 7, Management's Discussion and Analysis of Financial Condition and Results of Operations and our historical consolidated financial statements and the notes thereto included in the section entitled "Index to Financial Statements."

Federal and state fraudulent transfer laws and New York and Delaware corporate law may permit a court to void the Distribution and related transactions, which could have a material adverse effect on our business, financial condition and results of operations.

In connection with the Distribution, Jefferies undertook the Pre-Spin-Off Transactions which, along with the Distribution, may be subject to challenge under federal and state fraudulent conveyance and transfer laws as well as under New York or Delaware corporate law. Under applicable laws, any transaction, contribution or distribution contemplated as part of the Distribution could be voided as a fraudulent transfer or conveyance if, among other things, the transferor received less than reasonably equivalent value or fair consideration in return and the transferor was insolvent or rendered insolvent by reason of the transfer.

We cannot be certain as to the standards a court would use to determine whether any entity involved in the Distribution was insolvent at the relevant time. In general, however, a court would look at various facts and circumstances related to the entity in question, including evaluation of whether:

- the sum of its debts, including contingent and unliquidated liabilities, was greater than the fair saleable value of all of its assets;
- the present fair saleable value of its assets was less than the amount that would be required to pay its probable liability on its existing debts, including contingent liabilities, as they become absolute and mature; or
- it could pay its debts as they become due.

If a court were to find that any transaction, contribution or distribution involved in the Distribution was a fraudulent transfer or conveyance, the court could void the transaction, contribution or distribution. In addition, the Distribution could also be voided if a court were to find that it is not a legal distribution or dividend under New York or Delaware corporate law. The resulting complications, costs and expenses of either finding could have a material adverse effect on our business, financial condition and results of operations.

Certain members of management and directors may face actual or potential conflicts of interest.

Certain members of the management and directors of each of Jefferies and Vitesse may own common stock in both companies and Ms. Linda Adamany and Messrs. Brian Friedman and Joseph Steinberg, members of our Board, will also continue to serve on the Jefferies Board, and may be required to recuse themselves from deliberations relating to arrangements between us and Jefferies in the future. This ownership and directorship overlap could create, or appear to create, potential conflicts of interest when the management and directors of one company face decisions that could have different implications for themselves and the other company. For example, potential conflicts of interest could arise in connection with the resolution of any dispute regarding the terms of the agreements governing the separation and our relationship with Jefferies. These agreements include the Separation and Distribution Agreement, the Tax Matters Agreement and any commercial or service agreements between the parties or their affiliates. Potential conflicts of interest may also arise out of any commercial arrangements that we or Jefferies may enter into in the future. For more information, see Part III, Item 13, Certain Relationships and Related Transactions, and Director Independence, "Other Transactions and Relationships with Related Persons."

Risks Relating to Legal and Regulatory Matters

The current presidential administration, acting through the executive branch and/or in coordination with Congress, already has ordered or proposed, and could enact additional rules and regulations that restrict our ability to acquire federal leases in the future and/or impose more onerous permitting and other costly environmental, health and safety requirements.

We are affected by the adoption of laws, regulations and policy directives that, for economic, environmental protection or other policy reasons, could curtail exploration and development drilling for oil and natural gas. For example, in January 2021, President Biden signed an Executive Order directing the DOI to temporarily pause new oil and natural gas leases on federal lands and waters pending completion of a comprehensive review of the federal government's existing oil and natural gas leasing and permitting program. The order was subsequently blocked by a federal district court within 13 protesting states, including Montana. The DOI's comprehensive review of the federal leasing program resulted in a reduction in the volume of onshore land held for lease and an increased royalty rate. In addition, in November 2021, the EPA proposed a new rule that would impose more stringent methane emissions standards for new and modified sources in the oil and natural gas industry, and to regulate existing sources in the oil and natural gas industry for the first time. A supplemental proposed rule, strengthened and expanded the proposed rule was published in November 2022. For existing sources, the current proposed rule would require each state to incorporate the emission guidelines proposed by the EPA or to adopt their own standards that achieve the same degree of emissions limitations. Further, in September 2021, President Biden publicly announced the Global Methane Pledge, an international pact that aims to reduce global methane emissions to at least 30% below 2020 levels by 2030. These efforts, among others, are intended to support the current presidential administration's stated goal of addressing climate change. Other actions that could be pursued by Congress or the Biden Administration include imposing more restrictive laws and regulations pertaining to permitting, limitations on GHG emissions, increased requirements for financial assurance and bonding for decommissioning liabilities, and carbon taxes. For example, i

designed to reduce methane emissions from certain oil and natural gas facilities. Any of these administrative or Congressional actions could adversely affect our financial condition and results of operations by restricting the lands available for development and/or access to permits required for such development, or by imposing additional and costly environmental, health and safety requirements.

Potential future legislation or the imposition of new or increased taxes or fees may generally affect the taxation of natural gas and oil exploration and development companies and may adversely affect our operations and cash flows.

From time to time, legislation has been proposed that would, if enacted into law, make significant changes to U.S. tax laws, including certain key U.S. federal income tax provisions currently available to oil and natural gas companies. Such legislative changes have included, but not been limited to, (1) the repeal of the percentage depletion allowance for natural gas and oil properties, (2) the elimination of current deductions for intangible drilling and development costs, and (3) an extension of the amortization period for certain geological and geophysical expenditures. Although these provisions were largely unchanged in the most recent federal tax legislation, certain of these changes were considered for inclusion in the proposed "Build Back Better Act" and Congress could consider, and could include, some or all of these proposals as part of future tax reform legislation. Moreover, other more general features of any additional tax reform legislation, including changes to cost recovery rules, may be developed that also would change the taxation of oil and natural gas companies. It is unclear whether these or similar changes will be enacted in future legislation and, if enacted, how soon any such changes could take effect. The passage of any legislation as a result of these proposals or any similar changes in U.S. federal income tax laws could eliminate or postpone certain tax deductions that currently are available with respect to oil and natural gas development or increase costs, and any such changes could have an adverse effect on our financial position, results of operations and cash flows.

Additionally, states in which we operate or own assets may impose new or increased taxes or fees on natural gas and oil extraction. The passage of any legislation as a result of these proposals and other similar changes in U.S. federal income tax laws or the imposition of new or increased taxes or fees on natural gas and oil extraction could adversely affect our operations and cash flows.

Taxable gain or loss on the sale of our common stock could be more or less than expected.

If a stockholder sells our common stock, the stockholder will recognize gain or loss equal to the difference between the amount realized and the holder's tax basis in the shares of common stock sold. A stockholder's basis in our common stock may be adjusted during the course of its holding for various reasons, including being lowered as a result of certain distributions on our common stock, to the extent such distributions exceed our current and accumulated earnings and profits. In such a case, such excess will be treated as a tax free return of capital and will reduce a stockholder's tax basis in our common stock. Such reduction in basis, to the extent that it shall occur, will result in a corresponding increase in the amount of gain, or a corresponding decrease in the amount of loss, recognized by the stockholder upon the sale of our common stock.

The IRS Forms 1099-DIV that our stockholders receive from their brokers may over-report dividend income with respect to our common stock for U.S. federal income tax purposes, which may result in a stockholder's overpayment of tax. In addition, failure to report dividend income in a manner consistent with the IRS Forms 1099-DIV may cause the IRS to assert audit adjustments to a stockholder's U.S. federal income tax return. For non-U.S. holders of our common stock, brokers or other withholding agents may overwithhold taxes from dividends paid, in which case a stockholder generally would have to timely file a U.S. tax return or an appropriate claim for refund to claim a refund of the overwithheld taxes.

Distributions we pay with respect to our common stock will constitute "dividends" for U.S. federal income tax purposes only to the extent of our current and accumulated earnings and profits. Distributions we pay in excess of our earnings and profits will not be treated as "dividends" for U.S. federal income tax purposes; instead, they will be treated first as a tax-free return of capital to the extent of a stockholder's tax basis in their common stock and then as capital gain realized on the sale or exchange of such stock. We may be unable to timely determine the portion of our distributions that is a "dividend" for U.S. federal income tax purposes, which may result in a stockholder's overpayment of tax with respect to distribution amounts that should have been classified as a tax-free return of capital. In such a case, a stockholder generally would have to timely file an amended U.S. tax return or an appropriate claim for refund to obtain a refund of the overpaid tax.

For a U.S. holder of our common stock, the IRS Forms 1099-DIV received from brokers may not be consistent with our determination of the amount that constitutes a "dividend" for U.S. federal income tax purposes or a stockholder may receive a corrected IRS Form 1099-DIV (and may therefore need to file an amended U.S. federal, state or local income tax return). We will attempt to timely notify our stockholders of available information to assist with income tax reporting (such as posting the correct information on our website). However, the information that we provide to our stockholders may be inconsistent with the amounts reported by a broker on IRS Form 1099-DIV, and the IRS may disagree with any such information and may make audit adjustments to a stockholder's tax return.

For a non-U.S. holder of our common stock, "dividends" for U.S. federal income tax purposes will be subject to withholding of U.S. federal income tax at a 30% rate (or such lower rate as may be specified by an applicable income tax treaty) unless the

dividends are effectively connected with the conduct of a U.S. trade or business. In the event that we are unable to timely determine the portion of our distributions that constitute a "dividend" for U.S. federal income tax purposes, or a stockholder's broker or withholding agent chooses to withhold taxes from distributions in a manner inconsistent with our determination of the amount that constitutes a "dividend" for such purposes, a stockholder's broker or other withholding agent may overwithhold taxes from distributions paid. In such a case, a stockholder generally would have to timely file a U.S. tax return or an appropriate claim for refund in order to obtain a refund of the overwithheld tax

Some stockholders might be deemed to have received a taxable distribution as a result of our repurchase of our own stock.

Under certain circumstances, where a corporation repurchases its own stock, certain stockholders whose stocks have not been redeemed might be deemed to have received a taxable distribution. We do not currently know if any contemplated repurchase of our stocks would satisfy the circumstances under which such potential tax liability may arise. While we believe that any currently contemplated repurchase of our stocks, even if it were to satisfy such circumstances, would be an "isolated redemption" which would not result in taxable income to the non-redeemed stockholders, we have not requested, nor do we intend to request, a ruling to that effect. The IRS may disagree with this position, and a successful challenge by the IRS may thus result in taxable income to such non-redeemed stockholders.

Our business involves the selling and shipping by rail of oil, which involves risks of derailment, accidents and liabilities associated with cleanup and damages, as well as potential regulatory changes that may adversely impact our business, financial condition or results of operations.

A portion of our oil production is transported to market centers by rail. Derailments in North America of trains transporting oil have caused various regulatory agencies and industry organizations, as well as federal, state and municipal governments, to focus attention on transportation by rail of flammable liquids. Any changes to existing laws and regulations, or promulgation of new laws and regulations, including any voluntary measures by the rail industry, that result in new requirements for the design, construction or operation of tank cars used to transport oil could increase our costs of doing business and limit our ability to transport and sell our oil at favorable prices at market centers throughout the United States, the consequences of which could have a material adverse effect on our financial condition, results of operations and cash flows. In addition, any derailment of oil involving oil that we have sold or are shipping may result in claims being brought against us that may involve significant liabilities.

Our derivative activities expose us to potential regulatory risks.

The FTC, FERC and the CFTC have statutory authority to monitor certain segments of the physical and futures energy commodities markets. These agencies have imposed broad regulations prohibiting fraud and manipulation of such markets. With regard to derivative activities that we undertake with respect to oil, natural gas or other energy commodities, we are required to observe the market-related regulations enforced by these agencies. Failure to comply with such regulations, as interpreted and enforced, could have a material adverse effect on our business, results of operations and financial condition.

Legislative and regulatory developments could have an adverse effect on our ability to use derivative instruments to reduce the effect of volatile oil and natural gas price, interest rate and other risks associated with our business.

The Dodd-Frank Act contains measures aimed at increasing the transparency and stability of the OTC derivatives market and preventing excessive speculation. On January 14, 2021, the CFTC published a final rule imposing position limits for certain futures and options contracts in various commodities (including oil and gas) and for swaps that are their economic equivalents, though certain types of derivative transactions are exempt from these limits, provided that such derivative transactions satisfy the CFTC's requirements for certain enumerated "bona fide" derivative transactions. The CFTC also has adopted final rules regarding aggregation of positions, under which a party that controls the trading of, or owns ten percent or more of the equity interests in, another party will have to aggregate the positions of the controlled or owned party with its own positions for purposes of determining compliance with position limits unless an exemption applies. The CFTC's aggregation rules are now in effect, although CFTC staff has granted relief until August 12, 2022 from various conditions and requirements in the final aggregation rules. These rules may affect both the size of the positions that we may hold and the ability or willingness of counterparties to trade with us, potentially increasing the costs of transactions. Moreover, such changes could materially reduce our access to derivative opportunities, which could adversely affect revenues or cash flow during periods of low oil and natural gas prices.

The CFTC also has designated certain interest rate swaps and credit default swaps for mandatory clearing and the associated rules also will require us, in connection with covered derivative activities, to comply with clearing and trade-execution requirements or to take steps to qualify for an exemption to such requirements. Although we believe we qualify for the end-user exception from the mandatory clearing requirements for swaps entered to mitigate its commercial risks, the application of the mandatory clearing and trade execution requirements to other market participants, such as swap dealers, may change the cost and availability of the swaps that we use. If our swaps do not qualify for the commercial end-user exception, or if the cost of entering into uncleared swaps becomes prohibitive, we may be required to clear such transactions. The ultimate effect of these rules and any additional regulations on our business is uncertain.

The full impact of the Dodd-Frank Act and related regulatory requirements on our business will not be known until the regulations are fully implemented and the market for derivatives contracts has adjusted. In addition, it is possible that the current presidential administration could expand regulation of the OTC derivatives market and the entities that participate in that market through either the Dodd-Frank Act or the enactment of new legislation. Regulations issued under the Dodd-Frank Act (including any further regulations implemented thereunder) and any new legislation also may require certain counterparties to our derivative instruments to spin off some of their derivative activities to a separate entity, which may not be as creditworthy as the current counterparty. Such legislation and regulations could significantly increase the cost of derivative contracts (including from swap recordkeeping and reporting requirements and through requirements to post collateral which could adversely affect our available liquidity), materially alter the terms of derivative contracts, reduce the availability of derivatives to protect against risks we encounter, reduce our ability to monetize or restructure our existing derivative contracts, and increase our exposure to less creditworthy counterparties. We maintain an active hedging program related to oil and natural gas price risks. Such legislation and regulations could reduce trading positions and the market-making activities of our counterparties. If we reduce our use of derivatives as a result of legislation and adversely affect our ability to plan for and fund capital expenditures or to make payments on our debt obligations. Finally, the Dodd-Frank Act was intended, in part, to reduce the volatility of oil and natural gas prices, which some legislators attributed to speculative trading in derivatives and commodity instruments related to oil and natural gas. Our revenues could therefore be adversely affected if a consequence of the legislation and regulations is to lo

Our business is subject to complex federal, state, and local laws, as well as other laws and regulations that could adversely affect the cost, manner or feasibility of doing business.

Our operational interests, as operated by our third-party operators, are regulated extensively at the federal, state, tribal and local levels. Environmental and other governmental laws and regulations have increased the costs to plan, design, drill, install, operate and abandon oil and natural gas wells. Under these laws and regulations, our company (either directly or indirectly through our operators) could also be liable for personal injuries, property and natural resource damage and other damages. Failure to comply with these laws and regulations may result in the suspension or termination of our business and subject us to administrative, civil and criminal penalties. Moreover, public interest in environmental protection has increased in recent years, and environmental organizations have opposed, with some success, certain drilling projects.

Part of the regulatory environment in which we do business includes, in some cases, legal requirements for obtaining environmental assessments, environmental impact studies and/or plans of development before commencing drilling and production activities. In addition, our activities are subject to the regulations regarding conservation practices and protection of correlative rights. These regulations affect our business and limit the quantity of natural gas we may produce and sell. A major risk inherent in the drilling plans in which we participate is the need for our operators to obtain drilling permits from state and local authorities. Delays in obtaining regulatory approvals or drilling permits, the failure to obtain a drilling permit for a well or the receipt of a permit with unreasonable conditions or costs could have a material adverse effect on the development of our properties. Additionally, the oil and natural gas regulatory environment could change in ways that might substantially increase the financial and managerial costs of compliance with these laws and regulations and, consequently, adversely affect our profitability. At this time, we cannot predict the effect of this increase on our results of operations. Furthermore, we may be put at a competitive disadvantage to larger companies in our industry that can spread these additional costs over a greater number of wells and larger operating staff.

Failure to comply with federal, state and local environmental laws and regulations could result in substantial penalties and adversely affect our business.

All phases of the oil and natural gas business can present environmental risks and hazards and are subject to a variety of federal, state and municipal laws and regulations. Environmental laws and regulations, among other things, restrict and prohibit spills, releases or emissions of various substances produced in association with oil and natural gas operations, and require that wells and facility sites be operated, maintained, abandoned and reclaimed to the satisfaction of applicable regulatory authorities. There is risk of incurring significant environmental costs and liabilities as a result of the handling of petroleum hydrocarbons and wastes, air emissions and wastewater discharges related to our business, and historical operations and waste disposal practices. Failure to comply with these laws and regulations may result in the assessment of administrative, civil and criminal penalties, loss of our leases, incurrence of investigatory or remedial obligations and the imposition of injunctive relief. Additionally, our operators may be subject to operational restrictions or additional expenses regarding compliance with laws and regulations to protect endangered species, sensitive habitat, or other natural resources, which in turn could adversely impact our results of operations.

Environmental legislation and regulations are evolving in a manner we expect may result in stricter standards and enforcement, larger fines and liability and potentially increased capital expenditures and operating costs. The discharge of oil, natural gas or other pollutants into the air, soil or water may give rise to liabilities to governments and third parties and may require us to incur costs to remedy such discharge, regardless of whether we were responsible for the release or contamination and regardless of

whether our operators met previous standards in the industry at the time they were conducted. In addition, claims for damages to persons, property or natural resources may result from environmental and other impacts of operations on our properties. The application of new or more stringent environmental laws and regulations to our business may cause us to curtail production or increase the costs of our production or development activities.

Federal and state legislative and regulatory initiatives relating to hydraulic fracturing could result in increased costs and additional operating restrictions or delays.

Hydraulic fracturing involves the injection of water, sand and chemicals under pressure into formations to fracture the surrounding rock and stimulate production. Hydraulic fracturing is used extensively by our third-party operators. The hydraulic fracturing process is typically regulated by state oil and natural gas commissions. However, in April 2012, the EPA issued regulations specifically applicable to the oil and natural gas industry that require operators to significantly reduce VOC emissions from gas wells that are hydraulically fractured through the use of "green completions" to capture natural gas that would otherwise escape into the air. The EPA issued additional regulations in 2016 targeting methane and VOC emissions from new, modified and reconstructed oil and natural gas wells that have been hydraulically fractured. Then in November 2021, the EPA proposed rules to further reduce methane and VOC emissions from new and existing sources in the oil and natural gas sector. From time to time, there have also been various other proposals to regulate hydraulic fracturing at the federal level. Any federal or state legislative or regulatory changes with respect to hydraulic fracturing could cause us to incur substantial compliance costs or result in operational delays, and the consequences of any failure to comply by us or our third-party operators could have a material adverse effect on our financial condition and results of operations.

In addition, in response to concerns relating to recent seismic events near underground disposal wells used for the disposal by injection of flowback and produced water or certain other oilfield fluids resulting from oil and natural gas activities (so-called "induced seismicity"), regulators in some states have imposed, or are considering imposing, additional requirements in the permitting of produced water disposal wells or otherwise to assess any relationship between seismicity and the use of such wells. States may, from time to time, develop and implement plans directing certain wells where seismic incidents have occurred to restrict or suspend disposal well operations. These developments could result in additional regulation and restrictions on the use of injection wells by our operators to dispose of flowback and produced water and certain other oilfield fluids. Increased regulation and attention given to induced seismicity also could lead to greater opposition to, and litigation concerning, oil and natural gas activities utilizing injection wells for waste disposal. Until such pending or threatened legislation or regulations are finalized and implemented, it is not possible to estimate their impact on our business.

Any of the above risks could impair our ability to manage our business and have a material adverse effect on our operations, cash flows and financial position.

The adoption of climate change legislation or regulations restricting emissions of carbon dioxide, methane, and other greenhouse gases could result in increased operating costs and reduced demand for the oil and natural gas we produce.

The oil and natural gas industry is affected from time to time in varying degrees by political developments and a wide range of federal, tribal, state and local statutes, rules, orders and regulations that may, in turn, affect the operations and costs of the companies engaged in the oil and natural gas industry. In response to findings that emissions of carbon dioxide, methane, and other GHGs present an endangerment to public health and the environment, the EPA has adopted regulations under existing provisions of the CAA that, among other things, require preconstruction and operating permits for GHG emissions from certain large stationary sources that already emit conventional pollutants above a certain threshold. In addition, the EPA has adopted rules requiring the monitoring and reporting of GHG emissions from specified onshore and offshore oil and natural gas production sources in the United States on an annual basis, which may include operations on the Properties. Additional GHG regulation could also result from the agreement crafted during the United Nations climate change conference in Paris, France in December 2015 (the "Paris Agreement"). Under the Paris Agreement, the United States committed to reducing its GHG emissions by 26-28% by the year 2025 as compared with 2005 levels. Moreover, in November 2021, at the U.N. Framework Convention on Climate Change 26th Conference of the Parties, the United States and the European Union advanced a Global Methane Pledge to reduce global methane emissions at least 30% from 2020 levels by 2030, which over 100 countries have signed. Congress has from time to time considered legislation to reduce emissions of GHGs. Most recently, in August 2022, Congress passed, and President Biden signed, the Inflation Reduction Act establishes a program designed to reduce methane emissions from certain oil and natural gas facilities, which includes a charge on methane emissions above certain thresholds.

In addition, a number of state and regional efforts have emerged that are aimed at tracking or reducing GHG emissions by means of cap and trade programs. These programs typically require major sources of GHG emissions to acquire and surrender emission allowances in return for emitting those GHGs.

Although it is not possible at this time to predict how legislation or new regulations that may be adopted to address GHG emissions would impact us or our operators, any future laws and regulations imposing reporting obligations on, or limiting emissions of GHGs from, operators' equipment and operations could require them to incur costs to reduce emissions of GHGs

associated with their operations. For example, although EPA regulations implementing the methane charge requirements associated with the Inflation Reduction Act of 2022 have not yet been developed, the future implementation of these requirements could result in direct costs for our operators based on methane emissions above set thresholds or require capital expenditure by our operators to reduce their emissions. In addition, substantial limitations on GHG emissions could adversely affect demand for the oil and natural gas produced from our oil and natural gas properties. Restrictions on emissions of methane or carbon dioxide, such as restrictions on venting and flaring of natural gas that may be imposed at the federal or state level, as well as federal, state and local climate change initiatives, such as increased energy efficiency standards or mandates for renewable energy sources, could adversely affect the oil and natural gas industry, and, at this time, it is not possible to accurately estimate how potential future laws or regulations addressing GHG emissions would impact oil and natural gas assets. Finally, it should be noted that climate changes may have significant physical effects, such as increased frequency and severity of storms, freezes, floods, drought, hurricanes and other climatic events; if any of these effects were to occur, they could have an adverse effect on us or our operators.

In addition, spurred by increasing concerns regarding climate change, the oil and natural gas industry faces growing demand for corporate transparency and a demonstrated commitment to sustainability goals. ESG goals and programs, which may include extralegal targets related to environmental stewardship, social responsibility, and corporate governance, have become an increasing focus of investors and stakeholders across the industry, and companies without robust ESG programs may find access to capital and investors more challenging in the future. Further, in March 2022, the SEC issued a proposed rule that would require public companies to disclose certain climate-related information, including climate-related risks, impacts, oversight and management, financial statement metrics and emissions, targets, goals and plans. While the proposed rule is not yet effective and is expected to be subject to a lengthy comment process, compliance with the proposed rule as drafted could result in increased legal, accounting and financial compliance costs, make some activities more difficult, time-consuming and costly, and place strain on our personnel, systems and resources.

Regulatory requirements to reduce gas flaring and to further restrict emissions could have an adverse effect on our operations.

Wells in the Williston Basin of North Dakota, where we own significant oil and natural gas properties, produce natural gas as well as oil. Constraints in third party natural gas gathering and processing systems in certain areas have resulted in some of that natural gas being flared instead of gathered, processed and sold. In 2014, the NDI Commission, North Dakota's chief energy regulator, adopted a policy to reduce the volume of natural gas flared from oil wells in the Williston Basin. The NDI Commission requires operators to develop gas capture plans that describe how much natural gas is expected to be produced, how it will be delivered to a processor and where it will be processed. Production caps or penalties may be imposed on certain wells that cannot meet the capture goals. It is possible that other states in which we operate, including Montana, will require gas capture plans or otherwise institute new regulatory requirements in the future to reduce flaring.

Gas capture requirements and other regulatory requirements, in North Dakota or our other locations, could increase our operators' operational costs and restrict production on our oil and natural gas properties, which could materially and adversely affect our financial condition, results of operations and cash flows. If our interpretation of the applicable regulations is incorrect, or if we receive a non-appealable order to pay royalty on past and future flared volumes in North Dakota, such royalty payments could materially and adversely affect our financial condition and cash flows.

Item 1B. Unresolved Staff Comments

None.

Item 3. Legal Proceedings

From time to time we are subject to legal, administrative and environmental proceedings before various courts, arbitration panels and governmental agencies concerning claims arising in the ordinary course of business. These proceedings include certain contract disputes, additional environmental reviews and investigations, audits and pending judicial matters. Based on our current knowledge, we believe that the amount or range of reasonably possible losses will not, either individually or in the aggregate, materially adversely affect our business, financial condition and results of operations.

The results of any litigation cannot be predicted with certainty, and an unfavorable resolution in any legal proceedings could materially affect our business, financial condition and results of operations. Regardless of the outcome, litigation can have an adverse impact on us because of defense and settlement costs, diversion of management resources and other factors.

Item 4. Mine Safety Disclosures

None.

PART II

Item 5. Market for Registrant's Common Equity, Related Stockholder Matters and Issuer Purchases of Equity Securities

Market Information

Our common stock trades on the New York Stock Exchange under the symbol "VTS." The closing price for our common stock on February 15, 2023 was \$18.60 per share.

Authorized Capital Stock

The Company has authorized 95,000,000 shares of common stock, par value \$0.01 per share and 5,000,000 shares of preferred stock, par value \$0.01 per share.

Shares Outstanding

As of February 1, 2023, we had 28,524,435 shares of our common stock outstanding, held by approximately 1,231 stockholders of record. The number of record holders does not necessarily bear any relationship to the number of beneficial owners of our common stock.

Securities Authorized for Issuance Under Equity Compensation Plans

As of December 31, 2022, we did not maintain an equity compensation plan and none of our securities were available for issuance under an equity compensation plan. While the board of directors adopted the Vitesse Energy, Inc. Long-Term Incentive Plan in connection with the Spin-Off, it was not outstanding as of December 31, 2022.

Accordingly, no equity compensation plan information table is provided.

Recent Sales of Unregistered Securities

In connection with its incorporation, on August 5, 2022, Vitesse issued 1,000 shares of its common stock at par value to Vitesse Energy Finance pursuant to Section 4(a)(2) of the Securities Act.

In connection with the Pre-Spin-Off Transactions, Vitesse Energy Finance and holders of vested Vitesse Energy MIUs (other than Messrs. Gerrity and Cree) transferred their respective equity interests in Vitesse Energy to Vitesse in exchange for 25,918,163 shares and 163,544 shares, respectively, of common stock of Vitesse. The transfers were consummated shortly before the Distribution. Shares of Vitesse common stock were issued to Vitesse Energy Finance and such holders of vested Vitesse Energy MIUs as consideration for their respective ownership interests in Vitesse Energy pursuant to Section 4(a)(2) of the Securities Act.

In connection with the Pre-Spin-Off Transactions, Jefferies Capital Partners and Gerrity Bakken transferred their respective equity interests in Vitesse Oil to Vitesse in exchange for 1,976,213 shares and 144,099 shares, respectively, of common stock of Vitesse. The transfers were consummated concurrently with the transfer of Vitesse Energy to Vitesse and shortly before the Distribution. Shares of Vitesse common stock were issued to Jefferies Capital Partners and Gerrity Bakken as consideration for their respective ownership interests in Vitesse Oil pursuant to Section 4(a)(2) of the Securities Act.

Purchases of Equity Securities by the Issuer and Affiliated Purchasers

None.

Dividend Policy

We expect that we will initially pay quarterly cash dividends and dividend equivalents totaling approximately \$66.0 million per fiscal year, of which the first quarterly dividend of approximately \$16.5 million was approved by our Board for payment on March 31, 2023. Notwithstanding this current expectation regarding our dividend policy, the timing, declaration, amount of and payment of any dividends will be within the discretion of our Board and will depend upon many factors, including our financial condition, earnings, capital requirements of our operating subsidiaries, covenants associated with certain of our debt service obligations, legal requirements or limitations, industry practice, and other factors deemed relevant by our Board. Moreover, if as expected we determine to initially pay a dividend following the Distribution, there can be no assurance that we will continue to pay dividends in the same amounts or at all thereafter. We pay dividends out of distributable cash flow, which we define as Adjusted EBITDA less interest expense and cash taxes. During the year ended December 31, 2022, we generated Adjusted EBITDA of \$167.6 million. Historically, we have used our distributable cash flow for multiple purposes, including capital expenditures (which includes acquisitions), repayment of debt and payment of distributions. Due to our strategy to grow oil and natural gas production levels during 2021 and 2022, we incurred levels of capital expenditures above a maintenance level. Given the amount of these capital expenditures and the discretionary amount of debt repaid, we would not have been able to pay a \$66.0 million distribution during the year ended November 30, 2021. However, going forward, we expect to prioritize the dividend while sustaining production through maintenance capital expenditures. We have not adopted, and do not currently expect to adopt, a separate written dividend policy to reflect our Board's policy. For a description of the covenants limiting our ability to pay dividends, see Part I. It

Facility. The covenants under our Prior Revolving Credit Facility have not limited our ability to pay distributions in the amounts declared by our Board.

Item 6. Reserved

Item 7. Management's Discussion and Analysis of Financial Condition and Results of Operations

You should read the following discussion of our results of operations and financial condition together with our Audited Consolidated Financial Statements and the notes thereto included under the section entitled "Index to Financial Statements," as well as the discussion in Part I. Items 1 and 2 Business and Properties. "This discussion contains forward-looking statements that involve risks and uncertainties. The forward-looking statements are not historical facts, but rather are based on current expectations, estimates, assumptions and projections about the oil and natural gas industry and our business and financial results. Our actual results could differ materially from the results contemplated by these forward-looking statements due to a number of factors, including those discussed in Part I. Item 1A Risk Factors and "Cautionary Statement Concerning Forward-Looking Statements."

Executive Overview

Our business strategy is focused on creating long-term stockholder value through the profitable acquisition, development and production of oil and natural gas assets at attractive rates of return, while maintaining a strong balance sheet and distributing a meaningful and growing dividend to our stockholders. We invest in non-operated minority working and mineral interests in oil and natural gas properties with our core area of focus in the Bakken and Three Forks formations of the Williston Basin of North Dakota and Montana. We also have interests in wells in the Denver-Julesburg Basin located in Colorado and Wyoming and the Powder River Basin located in Wyoming. As of December 31, 2022, we had a working interest in 5,338 gross (138.0 net) productive wells and 237 gross (5.8 net) wells that were being drilled or completed, and an additional 421 gross (10.0 net) wells that had been permitted for development by our operators. Our estimated proved reserves as of December 31, 2022 were 43,797 MBoe (70% oil) and our average production was 10,376 Boe per day during the year ended December 31, 2022.

Our financial and operating performance for the year ended December 31, 2022 included the following:

- Total revenue of \$300.1 million for the year ended December 31, 2022.
- Cash flows from operations of \$147.0 million for the year ended December 31, 2022.
- Net income of \$118.9 million for the year ended December 31, 2022.
- Adjusted EBITDA of \$167.6 million for the year ended December 31, 2022.
- Proved reserves of 43.8 MMBoe and \$1.2 billion PV-10 value at December 31, 2022, as estimated by our third-party reserve engineers using SEC guidelines.
- Reduced outstanding indebtedness from \$68.0 million at December 31, 2021 to \$48.0 million at December 31, 2022.
- Paid \$36.0 million in distributions to our equity holders for the year ended December 31, 2022. We discontinued making \$6 million monthly distributions to our equity holders at mid-year in anticipation of the Spin-Off.

For a definition and reconciliation of Adjusted EBITDA to its most directly comparable financial measures in accordance with GAAP, see Part II. Item 7 Management Discussion and Analysis "Non-GAAP Financial Information."

Industry Trends Impacting Our Business

Commodity prices are a significant factor impacting our acquisition and divestiture strategy, as well as the decisions of our operators in conducting their operations. Prices for oil and natural gas can be highly volatile. For instance, the COVID-19 pandemic and efforts to mitigate the spread of the disease, combined with OPEC actions in early 2020, led to spot and future prices of oil and natural gas falling to historic lows during the second quarter of 2020 and remaining depressed through much of 2020. Our operators in the Williston Basin responded by significantly decreasing drilling and completion activity, and by shutting in or curtailing production from a significant number of producing wells. Commodity prices, however, quickly reached pre-pandemic levels in the second half of 2021, and during the first nine months of 2022 only further accelerated upward, in part as a result of the Russian invasion of Ukraine. The ongoing conflict between Russia and Ukraine may have further global economic consequences, including disruptions of the global energy markets and the amplification of inflation and supply chain constraints, partially due to sanctions by the European Union, the United Kingdom and the United States on imports of oil and gas from Russia. On October 5, 2022, OPEC also announced a 2 MMBbl/d reduction in production quotas, the organization's largest cut since the beginning of the COVID-19 pandemic.

As a result of such commodity price volatility, which we expect to continue into 2023, our earnings and operating cash flows can vary substantially, and are subject to external factors over which we have no control. While we do hedge a substantial portion of our production, we are still significantly subject to movements in commodity prices. Such volatility can make it difficult to predict future effects on our financial results and the decisions of our operators. Factors that we expect will continue to impact commodity prices include product demand connected with global economic conditions, industry production and inventory levels, the United States Department of Energy's future planned repurchases (or additional possible releases) of oil from the strategic petroleum reserve, technology advancements, production quotas or other actions imposed by OPEC countries, actions of regulators, and regional supply interruptions or fears thereof that may be caused by military conflicts (including invasion), civil

unrest, pandemic or political uncertainty. Any of the foregoing can have a substantial impact on the prices of oil and natural gas, which in turn impacts the decision of our operators to drill and extract resources. Despite such commodity price volatility, we expect that our cash flow from operations and borrowing availability under our Revolving Credit Facility will allow us to meet our liquidity needs for the next twelve months.

Source of Our Revenues

We derive our revenues from the sale of oil and natural gas produced from our properties. Revenues are a function of the volume produced, the prevailing market price at the time of sale, oil quality, Btu content and transportation costs to market. We use derivative instruments to hedge future sales prices on a substantial, but varying, portion of our oil production. We have not hedged natural gas production since March 2022 due to the mismatch between our operators' pricing formulas and settlement mechanics on natural gas hedges. We expect our derivative activities will help us achieve more predictable cash flows and reduce our exposure to downward price fluctuations. The use of derivative instruments has in the past, and may in the future, prevent us from realizing the full benefit of upward price movements but also mitigates the effects of declining price movements.

Principal Components of Our Cost Structure

Commodity price differentials. The price differential between our well head price for oil and the WTI benchmark price is primarily driven by the cost to transport oil via train, pipeline or truck to refineries. The price differential between our well head price for natural gas and the NYMEX benchmark price is primarily driven by BTU content along with gathering, processing and transportation costs.

Gain (loss) on commodity derivatives, net. We utilize commodity derivative financial instruments to reduce our exposure to fluctuations in the prices of oil and gas. Gain (loss) on commodity derivatives, net is comprised of (1) cash gains and losses we recognize on settled commodity derivatives during the period, and (2) non-cash mark-to-market gains and losses we incur on commodity derivative instruments outstanding at period-end.

Production expenses. Production expenses are costs incurred to bring oil and natural gas out of the ground and to market, together with the costs incurred to maintain our producing properties. Such costs include field personnel compensation, saltwater disposal, utilities, maintenance, repairs and servicing expenses related to our oil and natural gas properties.

Production taxes. Production taxes are paid on produced oil and natural gas based on a percentage of revenues from products sold at market prices (not hedged prices) or at fixed rates established by federal, state or local taxing authorities. We seek to take full advantage of all credits and exemptions in our various taxing jurisdictions. In general, the production taxes we pay correlate to the changes in oil and natural gas revenues.

Depreciation, depletion, amortization and accretion. Depreciation, depletion, amortization and accretion includes the systematic expensing of the capitalized costs incurred to acquire, explore and develop oil and natural gas properties. As a successful efforts company, costs associated with the acquisition, drilling, and equipping of successful exploratory wells and costs of successful and unsuccessful development wells are capitalized. Accretion expense relates to the passage of time of our asset retirement obligations.

General and administrative expenses. General and administrative expenses include overhead, including payroll and benefits for our corporate staff, costs of maintaining our headquarters, costs of managing our acquisition and development operations, franchise taxes, audit and other professional fees and legal compliance. For fiscal 2022, general and administrative expenses included non-recurring costs related to the Spin-Off.

Interest expense. We finance a portion of our working capital requirements, capital expenditures and acquisitions with borrowings under our Prior Revolving Credit Facility. As a result, we incur interest expense that is affected by both fluctuations in interest rates and our financing decisions. We do not capitalize any portion of the interest paid on applicable borrowings. We include the amortization of deferred financing costs, commitment fees and annual agency fees as interest expense.

Impairment expense. Under the successful efforts method of accounting, we review our oil and natural gas properties for impairment whenever events and circumstances indicate that a decline in the recoverability of their carrying value may have occurred. Whenever we conclude the carrying value may not be recoverable, we estimate the expected undiscounted future net cash flows of our oil and natural gas properties using proved and risked probable and possible reserves based on our development plans and best estimate of future production, commodity pricing, reserve risking, gathering, processing and transportation deductions, production tax rates, lease operating expenses and future development costs. We compare such undiscounted future net cash flows to the carrying amount of the oil and natural gas properties in each depletion pool to determine if the carrying amount is recoverable. If the undiscounted future net cash flows exceed the carrying amount of the aggregated oil and natural gas properties, no impairment is recorded. If the carrying amount of the oil and natural gas properties exceeds the undiscounted future net cash flows, we will record an impairment expense to reduce the carrying value to fair value as of the balance sheet date. The factors used to determine fair value may include, but are not limited to, recent sales prices of comparable properties, indications from marketing activities, the present value of future revenues, net of estimated operating and development costs using estimates

of reserves, future commodity pricing, future production estimates, anticipated capital expenditures and various discount rates commensurate with the risk and current market conditions associated with realizing the projected cash flows.

Income tax expense. Vitesse Energy, our predecessor, is a limited liability company. Accordingly, no provision for income taxes has been recorded, as the income, deductions, expenses, and credits of Vitesse Energy are reported on the income tax returns of Vitesse Energy's members.

Selected Factors That Affect Our Operating Results

Our revenues, cash flows from operations and future growth depend substantially upon:

- the timing and success of drilling and production activities by our operating partners;
- the prices and the supply and demand for oil, natural gas and NGLs;
- the quantity of oil and natural gas production from the wells in which we participate;
- changes in the fair value of the derivative instruments we use to reduce our exposure to fluctuations in the price of oil;
- our ability to continue to identify and acquire high-quality acreage and drilling opportunities; and
- the level of our operating expenses.

In addition to the factors that affect companies in our industry generally, the location of substantially all of our acreage and wells in the Williston, Denver-Julesburg and Powder River Basins subjects our operating results to factors specific to these regions. These factors include the potential adverse impact of weather on drilling, production and transportation activities, particularly during the winter and spring months, as well as infrastructure limitations, transportation capacity, regulatory matters and other factors that may specifically affect one or more of these regions.

The price of oil can vary depending on the market in which it is sold and the means of transportation used to transport the oil to market, particularly in the Williston Basin where a substantial majority of our revenues are derived. Additional pipeline infrastructure has increased takeaway capacity in the Williston Basin which has improved wellhead values in the region.

The price at which our oil production is sold typically reflects a discount to the NYMEX benchmark price. The price at which our natural gas production is sold may reflect either a discount or premium to the NYMEX benchmark price. Thus, our operating results are also affected by changes in the oil price differentials between the applicable benchmark and the sales prices we receive for our oil production. Our oil price differential to the NYMEX benchmark price during the year ended December 31, 2022 was positive \$0.04 per barrel, as compared to negative \$3.31 per barrel during the year ended December 31, 2021, primarily due to favorable local market pricing as compared to the benchmark price. Our net realized gas price during the year ended December 31, 2022 was \$7.92 per Mcf, representing 123% realization relative to average Henry Hub pricing, compared to a net realized gas price of \$4.95 per Mcf during the twelve months ended December 31, 2021, representing a 132% realization relative to average Henry Hub pricing. Fluctuations in our price differentials and realizations are due to several factors such as NGL value net of processing costs, gathering, and transportation costs, takeaway capacity relative to production levels, regional storage capacity, and seasonal refinery maintenance temporarily depressing demand.

Another significant factor affecting our operating results is drilling costs. The cost of drilling wells can vary significantly, driven in part by volatility in commodity prices that can substantially impact the level of drilling activity. Generally, higher oil prices have led to increased drilling activity, with the increased demand for drilling and completion services driving these costs higher. Lower oil prices have generally had the opposite effect. In addition, individual components of the cost can vary depending on numerous factors such as the length of the horizontal lateral, the number of fracture stimulation stages, and the type and amount of proppant. During year ended December 31, 2022, the average authorization for expenditure cost for wells we elected to participate in was \$7.4 million, compared to \$6.9 million for the wells we elected to participate in during the twelve months ended December 31, 2021.

Market Conditions

The price that we receive for the oil and natural gas we produce is largely a function of market supply and demand. Because our oil and gas revenues are heavily weighted toward oil, we are more significantly impacted by changes in oil prices than by changes in the price of natural gas. World-wide supply in terms of output, especially production from properties within the United States, the production quota set by OPEC, the war between Russia and Ukraine and the strength of the U.S. dollar can adversely impact oil prices.

Historically, commodity prices have been volatile and we expect the volatility to continue in the future. Factors impacting the future oil supply balance are world-wide demand for oil, as well as the growth in domestic oil production.

Prices for various quantities of oil, natural gas and NGLs that we produce significantly impact our revenues and cash flows. The following table lists average NYMEX prices for oil and natural gas for the periods presented.

		TEAR ENDED ECEMBER 31,	YEAR ENDED DECEMBER 31,	YEAR ENDED NOVEMBER 30,			
Average NYMEX Prices (1)		2022	2021		2021		2020
Oil (per Bbl)	\$	94.90	\$ 68.14	\$	65.97	\$	40.20
Natural Gas (per MMBtu)		6.45	3.89		3.79		2.00

⁽¹⁾ Based on average daily NYMEX closing prices.

The average calendar 2022 NYMEX oil price was \$94.90 per barrel or 39% higher than the average NYMEX price per barrel in calendar 2021. Our settled derivatives decreased our realized oil price per barrel by \$18.07 in calendar 2022 and decreased our realized oil price per barrel by \$6.58 in calendar 2021. Our average 2022 realized oil price per barrel after reflecting settled derivatives was \$76.09 compared to \$58.16 in 2021. The average calendar 2022 NYMEX natural gas price was \$6.45 per MMBtu, or 66% higher than the average NYMEX price per MMBtu in calendar 2021. Our settled derivatives decreased our realized natural gas price per Mcf by \$0.08 in 2022 and by \$0.12 in 2021. Our 2022 realized gas price per Mcf after reflecting settled derivatives was \$7.84 compared to \$4.83 in 2021, which was primarily driven by higher NYMEX pricing for natural gas and gas realization.

We employ a hedging program that mitigates the risk associated with fluctuations in commodity prices. For detailed information on our commodity hedging program, see Part II. Item 7A Quantitative and Qualitative Disclosures about Market Risk and Note 6 ("Derivative Instruments") to the Audited Consolidated Financial Statements.

Change in Fiscal Year End

On November 30, 2021, our Board and the Board of Managers of our predecessor approved a change in our fiscal year end and that of our predecessor from November 30 to December 31. As a result, Vitesse Energy's 2022 fiscal year began on January 1, 2022 and ended on December 31, 2022 and there was a transition period from December 1, 2021 to December 31, 2021 (the "Transition Period"). For the purposes of this discussion and analysis we have presented the income statement for the year ended December 31, 2021 in order to provide a comparison to the year ended December 31, 2022. The income statement for the year ended December 31, 2021 was derived as follows:

	AR ENDED EMBER 30, 2021	PLUS: MONTH ENDED DECEMBER 31, 2021 (TRANSITION PERIOD)	LESS: MONTH ENDED DECEMBER 31, 2020	YEAR ENDED DECEMBER 31, 2021
Revenue				
Oil	\$ 151,838	\$ 15,241	\$ 8,679	\$ 158,400
Natural gas	33,340	2,747	1,041	35,046
Total revenue	 185,178	17,988	9,720	193,446
Operating Expenses				
Production expense	43,910	3,794	3,143	44,561
Production taxes	14,535	1,340	863	15,012
General and administrative	10,581	950	793	10,738
Depletion, deprecation, amortization, and accretion	60,846	5,417	5,380	60,883
Unit-based compensation	1,409	2,628	_	4,037
Total operating expenses	131,281	14,129	10,179	135,231
Operating Income (Loss)	53,897	3,859	(459)	58,215
Other (Expense) Income				
Commodity derivative (loss) gain, net	(32,590)	(10,982)	(3,681)	(39,891)
Interest expense	(3,207)	(237)	(319)	(3,125)
Other income	14	1	1	14
Total other (expense) income	(35,783)	(11,218)	(3,999)	(43,002)
Net Income (Loss)	\$ 18,114	\$ (7,359)	\$ (4,458)	\$ 15,213

Results of Operations

Year Ended December 31, 2022 Compared with Year Ended December 31, 2021

The following table sets forth selected operating data for the periods indicated.

		YEAR DECEM		INCREASE (DECREASE)				
(\$ in thousands, except per unit data)		2022		2021		AMOUNT	PERCENT	
Operating Results:								
Revenue								
Oil	\$	242,467	\$	158,400	\$	84,067	53 %	
Natural gas		57,603		35,046		22,557	64 %	
Total revenue	\$	300,070	\$	193,446	\$	106,624	55 %	
Operating Expenses								
Production	\$	49,313	\$	44,561	\$	4,752	11 %	
Production taxes		24,092		15,012		9,080	60 %	
General and administrative		19,833		10,738		9,095	85 %	
Depletion, depreciation, amortization, and accretion		63,732		60,883		2,849	5 %	
Unit-based compensation		(10,766)		4,037		(14,803)	*nı	
Interest Expense	\$	4,153	\$	3,125	\$	1,028	33 %	
Commodity Derivative Gain (Loss)	\$	(30,830)	\$	(39,891)	\$	9,061	(23)	
Production Data:								
Oil (MBbls)		2,575		2,447		128	5 %	
Natural gas (MMcf)		7,274		7,084		190	3 %	
Combined volumes (MBoe)		3,787		3,627		160	4 %	
Daily combined volumes (Boe/d)		10,376		9,937		439	4 %	
Average Realized Prices before Hedging:								
Oil (per Bbl)	\$	94.16	\$	64.74	\$	29.42	45 %	
Natural gas (per Mcf)		7.92		4.95		2.97	60 %	
Combined (per Boe)		79.24		53.33		25.91	49 %	
Average Realized Prices with Hedging:								
Oil (per Bbl)	\$	76.09	\$	58.16	\$	17.93	31 %	
Natural gas (per Mcf)		7.84		4.83		3.01	62 %	
Combined (per Boe)		66.79		48.67		18.12	37 %	
Average Costs (per Boe):								
Production	\$	13.02	\$	12.29	\$	0.73	6 %	
Production taxes		6.36		4.14		2.22	54 %	
General and administrative		5.24		2.96		2.28	77 %	
Depletion, depreciation, amortization, and accretion		16.83		16.79		0.04	—%	

^{*} Not meaningful

Oil and Natural Gas Revenue and Volumes. Oil and natural gas revenue increased to \$300.1 million for the year ended December 31, 2022 from \$193.4 million for the year ended December 31, 2021. The increase in oil and natural gas revenue was due to a 49% increase in the average realized prices per Boe before hedging, along with a 4% increase in production volumes for the year ended December 31, 2022. The increase in average realized prices per Boe before hedging increased oil and natural gas revenue by approximately \$94.0 million, while the increase in production volumes increased oil and natural gas revenue by approximately \$12.6 million.

Our oil price differential to the WTI benchmark price during the year ended December 31, 2022 was a favorable \$0.04 per barrel, as compared to a negative \$3.31per barrel during the year ended December 31, 2021, primarily due to favorable local market pricing as compared to the benchmark price. Our net realized natural gas price during the year ended December 31, 2022 was

\$7.92 per Mcf, representing a 123% realization relative to average NYMEX pricing, compared to a net realized natural gas price of \$4.95 per Mcf during the year ended December 31, 2021, representing a 132% realization relative to average NYMEX pricing. Fluctuations in our price differentials and realizations are due to several factors such as NGL value net of processing costs, gathering and transportation fees, takeaway capacity relative to production levels, regional storage capacity, and seasonal refinery maintenance temporarily depressing demand. The exact impact of each of these items is difficult to quantify as each of our operators pass through these costs in a different manner. Some operators may deduct these costs directly from our revenues while other operators may invoice them directly to us as lease operating expenses.

Production Expense. Production expense increased to \$13.02 per Boe for the year ended December 31, 2022 from \$12.29 per Boe for the year ended December 31, 2021. The increase per Boe for the year ended December 31, 2022 compared with the year ended December 31, 2021 was primarily related to higher expense related to workovers and inflationary pressure on service costs.

Production Tax Expense. Total production taxes increased to \$24.1 million for the year ended December 31, 2022 from \$15.0 million for the year ended December 31, 2021. Production taxes are primarily based on oil revenue and gas production, excluding gains and losses associated with hedging activities. Production taxes as a percentage of oil and natural gas sales before hedging adjustments were 8.0% and 7.8% for the years ended December 31, 2022 and 2021, respectively. The slight increase in the production tax rate for the year ended December 31, 2022 was due to a higher oil tax rate in North Dakota in 2022 triggered by higher oil prices.

General and Administrative Expense. General and administrative expense increased to \$19.8 million for the year ended December 31, 2022 from \$10.7 million for the year ended December 31, 2021. General and administrative expense on a per Boe basis increased to \$5.24 for the year ended December 31, 2022 from \$2.96 for the year ended December 31, 2021. The increase in general and administrative expense on a per Boe basis was primarily related to costs related to the Spin-Off of \$7.9 million. Excluding cost related to the Spin-Off the per BOE rate in calendar 2022 would have been \$3.15 per BOE. The slight increase in general and administrative expense per BOE, excluding the Spin-Off costs, was primarily due to legal fees incurred for our litigation against one operator regarding excessive deductions taken against our revenue.

DD&A. DD&A increased to \$63.7 million for the year ended December 31, 2022 compared with \$60.9 million for the year ended December 31, 2021. The increase of \$2.8 million, or 5% was the result of a 4% increase in production and a minimal increase in the DD&A rate for the year ended December 31, 2022 compared with the year ended December 31, 2021. The increase in production accounted for a \$2.7 million increase in DD&A expense while the increase in the DD&A rate accounted for a \$0.1 million increase in DD&A expense.

For the year ended December 31, 2022, the relationship of capital expenditures, proved reserves and production from certain producing fields yielded a depletion rate of \$16.83 per Boe compared with \$16.79 per Boe for the year ended December 31, 2021.

Unit-based Compensation. Unit-based compensation expense is recorded for in-substance call options granted to the founding members of management which are classified as liabilities and recorded at estimated fair value at each period end. Unit-based compensation expense is also recognized for management incentive units granted to other employees which are classified as liabilities until the holder has borne the risk of unit ownership. Unit-based compensation expense is recorded as these units vest and expense or contra-expense is recognized as the estimated fair value of the liability changes with market conditions. Unit-based compensation expense was a negative \$10.8 million for the year ended December 31, 2022 compared to \$4.0 million for the year ended December 31, 2021 primarily due to a reduced value of the options due to a shortened time until exercise and lower volatility as these instruments were settled in conjunction with the Spin-Off.

Interest Expense. Interest expense increased to \$4.2 million for the year ended December 31, 2022 from \$3.1 million for the year ended December 31, 2021. The increase for the year ended December 31, 2022 was due to a higher SOFR interest rate in the year ended December 31, 2022 despite the balance on our Prior Revolving Credit Facility declining to \$48.0 million at December 31, 2022 from \$68.0 million at December 31, 2021. The higher interest rate was due to increases to the federal funds rate by the Federal Reserve throughout 2022.

Commodity Derivative Gain (Loss). Commodity derivative loss was \$30.8 million for the year ended December 31, 2022 compared with a loss of \$39.9 million for the year ended December 31, 2021. Gain (Loss) on Commodity Derivatives is comprised of (1) cash gains and losses we recognize on settled commodity derivative instruments during the period, and (2) unsettled gains and losses we incur on commodity derivative instruments outstanding at period-end.

The mark-to-market fair value of the unsettled commodity derivative instruments will generally be inversely related to the price movement of the underlying commodity. If commodity price trends reverse from period to period, prior unrealized gains may become unrealized losses and vice versa. These unrealized gains and losses will impact our net income in the period reported. The mark-to-market fair value can create non-cash volatility in our reported earnings during periods of commodity price volatility. We have experienced such volatility in the past and are likely to experience it in the future. Gains on our derivatives generally indicate lower oil revenues in the future while losses indicate higher future oil revenues.

The table below summarizes our commodity derivative gains and losses that were recorded in the periods presented.

	YEAR END DECEMBER 3	1,
	2022	2021
	 (in thousands))
dity derivatives ⁽¹⁾	\$ (47,124) \$	(16,914)
ain (loss) on commodity derivatives (1)	16,294	(22,977)
ative gain (loss)	\$ (30,830) \$	(39,891)

⁽¹⁾ Realized and unrealized gains and losses on commodity derivatives are presented herein as separate line items but are combined for a total commodity derivative gain (loss) in the consolidated statements of operations included in this Form 10-K. Management believes the separate presentation of the realized and unrealized commodity derivative gains and losses is useful because the realized cash settlement portion provides a better understanding of our hedge position.

In 2022, approximately 55% of our oil volumes and 6% of our natural gas volumes were covered by financial hedges, which resulted in a realized loss on oil derivatives of \$46.5 million and a realized loss on natural gas derivatives of \$0.6 million after settlements. In 2021, approximately 47% of our oil volumes and 11% of our natural gas volumes were subject to financial hedges, which resulted in a realized loss on oil derivatives of \$16.1 million and a realized loss on natural gas derivatives of \$0.8 million after settlements.

Year Ended November 30, 2021 Compared with Year Ended November 30, 2020

The following table sets forth selected operating data for the periods indicated.

		YEAR I NOVEM			INCREASE (DECREASE)			
(\$ in thousands, except per unit data)		2021		2020		AMOUNT	PERCENT	
Operating Results:								
Revenue								
Oil	\$	151,838	\$	91,542	\$	60,296	66 %	
Natural gas		33,340		5,688		27,652	486 %	
Total revenue	\$	185,178	\$	97,230	\$	87,948	90 %	
Operating Expenses								
Production	\$	43,910	\$	41,731	\$	2,179	5 %	
Production taxes		14,535		9,173		5,362	58 %	
General and administrative		10,581		9,196		1,385	15 %	
Depletion, depreciation, amortization, and accretion		60,846		58,307		2,539	4 %	
Impairment of proved oil and gas properties		_		13,200		(13,200)	*nn	
Unit-based compensation		1,409		(544)		1,953	*nn	
Interest Expense	\$	3,207	\$	4,679	\$	(1,472)	(31) %	
Commodity Derivative Gain (Loss)	\$	(32,590)	\$	29,633	\$	(62,223)	(210) %	
Production Data:								
Oil (MBbls)		2,436		2,599		(163)	(6) %	
Natural gas (MMcf)		7,065		5,609		1,456	26 %	
Combined volumes (MBoe)		3,613		3,534		79	2 %	
Daily combined volumes (Boe/d)		9,899		9,655		244	3 %	
Average Realized Prices before Hedging:								
Oil (per Bbl)	\$	62.34	\$	35.22	\$	27.12	77 %	
Natural gas (per Mcf)		4.72		1.01		3.71	367 %	
Combined (per Boe)		51.25		27.51		23.74	86 %	
Average Realized Prices with Hedging:								
Oil (per Bbl)	\$	56.97	\$	45.67	\$	11.30	25 %	
Natural gas (per Mcf)		4.60		1.01		3.59	355 %	
Combined (per Boe)		47.40		35.20		12.20	35 %	
Average Costs (per Boe):								
Production	\$	12.15	\$	11.81	\$	0.34	3 %	
Production taxes		4.02		2.60		1.42	55 %	
General and administrative		2.93		2.60		0.33	13 %	
Depletion, depreciation, amortization, and accretion		16.84		16.50		0.34	2 %	

^{*} Not meaningful

Oil and Natural Gas Revenue and Volumes. Oil and natural gas revenue increased to \$185.2 million for the year ended November 30, 2021 from \$97.2 million for the year ended November 30, 2020. The increase in oil and natural gas revenue was due to an 86% increase in the average realized prices per Boe before hedging, along with a 2% increase in production volumes for the year ended November 30, 2021. The increase in average realized prices per Boe before hedging increased oil and natural gas revenue by approximately \$83.9 million, while the increase in production volumes increased oil and natural gas revenue by approximately \$4.0 million.

Our oil price differential to the WTI benchmark price during the year ended November 30, 2021 was \$3.58 per barrel, as compared to \$5.88 per barrel during the year ended November 30, 2020. Our net realized natural gas price during the year ended November 30, 2021 was \$4.72 per Mcf, representing a 129% realization relative to average NYMEX pricing, compared to a net realized natural gas price of \$1.01 per Mcf during the year ended November 30, 2020, representing a 50% realization relative to

average NYMEX pricing. Fluctuations in our price differentials and realizations are due to several factors such as NGL value net of processing costs, gathering and transportation fees, takeaway capacity relative to production levels, regional storage capacity, and seasonal refinery maintenance temporarily depressing demand. The exact impact of each of these items is difficult to quantify as each of our operators pass through these costs in a different manner. Some operators may deduct these costs directly from our revenues while other operators may invoice them directly to us as lease operating expenses.

Production Expense. Production expense increased to \$12.15 per Boe for the year ended November 30, 2021 from \$11.81 per Boe for the year ended November 30, 2020. The slight increase per Boe for the year ended November 30, 2021 compared with the year ended November 30, 2020 was primarily related to higher expense related to workovers and higher costs related to added natural gas gathering and processing infrastructure due to increased regulation regarding capturing natural gas.

Production Tax Expense. Total production taxes increased to \$14.5 million for the year ended November 30, 2021 from \$9.2 million for the year ended November 30, 2020. Production taxes are primarily based on oil revenue and gas production, excluding gains and losses associated with hedging activities. Production taxes as a percentage of oil and natural gas sales before hedging adjustments were 7.9% and 9.4% for the years ended November 30, 2021 and 2020, respectively. The decrease in the production tax rate for the year ended November 30, 2021 was due to a larger percentage of our revenue during that period coming from natural gas sales, which are taxed at a lower rate than oil sales in North Dakota.

General and Administrative Expense. General and administrative expense increased to \$10.6 million for the year ended November 30, 2021 from \$9.2 million for the year ended November 30, 2020. General and administrative expense on a per Boe basis increased slightly to \$2.93 for the year ended November 30, 2021 from \$2.60 for the year ended November 30, 2020. The increase in general and administrative expense on a per Boe basis was primarily related to employee costs, legal fees related to our litigation against one of our operators for withholding excessive deductions against our revenues and costs related to becoming a public entity.

DD&A. DD&A increased to \$60.8 million for the year ended November 30, 2021 compared with \$58.3 million for the year ended November 30, 2020. The increase of \$2.5 million was the result of a 2% increase in production and a 2% increase in the DD&A rate for the year ended November 30, 2021 compared with the year ended November 30, 2020. The increase in production accounted for a \$1.3 million increase in DD&A expense while the increase in the DD&A rate accounted for a \$1.2 million increase in DD&A expense.

For the year ended November 30, 2021, the relationship of capital expenditures, proved reserves and production from certain producing fields yielded a depletion rate of \$16.84 per Boe compared with \$16.50 per Boe for the year ended November 30, 2020. The slight increase in the depletion rate of 2% was the result of end-of-period undeveloped reserve adjustments for the year ended November 30, 2021.

Unit-based Compensation. Unit-based compensation expense is recorded for in-substance call options granted to the founding members of management which are classified as liabilities and recorded at estimated fair value at each period end. Unit-based compensation expense is also recognized for management incentive units granted to other employees which are classified as liabilities until the holder has borne the risk of unit ownership. Unit-based compensation expense is recorded as these units vest and expense or contra-expense is recognized as the estimated fair value of the liability changes with market conditions. Unit-based compensation expense increased to \$1.4 million for the year ended November 30, 2021 from negative \$0.5 million for the year ended November 30, 2020 primarily due to increased oil and gas prices causing the estimated fair value of the liabilities to increase.

Interest Expense. Interest expense decreased to \$3.2 million for the year ended November 30, 2021 from \$4.7 million for the year ended November 30, 2020. The decrease for the year ended November 30, 2021 was due to a lower balance on our Prior Revolving Credit Facility as we reduced the outstanding debt balance from \$98.5 million at November 30, 2020 to \$68.0 million at November 30, 2021.

Commodity Derivative Gain (Loss). Commodity derivative loss was \$32.6 million for the year ended November 30, 2021 compared with a gain of \$29.6 million for the year ended November 30, 2020. Gain (Loss) on Commodity Derivatives is comprised of (1) cash gains and losses we recognize on settled commodity derivative instruments during the period, and (2) unsettled gains and losses we incur on commodity derivative instruments outstanding at period-end.

The mark-to-market fair value of the unsettled commodity derivative instruments will generally be inversely related to the price movement of the underlying commodity. If commodity price trends reverse from period to period, prior unrealized gains may become unrealized losses and vice versa. These unrealized gains and losses will impact our net income in the period reported. The mark-to-market fair value can create non-cash volatility in our reported earnings during periods of commodity price volatility. We have experienced such volatility in the past and are likely to experience it in the future. Gains on our derivatives generally indicate lower oil revenues in the future while losses indicate higher future oil revenues.

The table below summarizes our commodity derivative gains and losses that were recorded in the periods presented.

	 YEAR END NOVEMBER 30),
	2021	2020
	(in thousands)	
Realized gain (loss) on commodity derivatives ⁽¹⁾	\$ (13,903) \$	27,160
Unrealized gain (loss) on commodity derivatives (1)	(18,687)	2,473
Total commodity derivative gain (loss)	\$ (32,590) \$	29,633

⁽¹⁾ Realized and unrealized gains and losses on commodity derivatives are presented herein as separate line items but are combined for a total commodity derivative gain (loss) in the consolidated statements of operations included in this Form 10-K. Management believes the separate presentation of the realized and unrealized commodity derivative gains and losses is useful because the realized cash settlement portion provides a better understanding of our hedge position.

In 2021, approximately 46% of our oil volumes and 8% of our natural gas volumes were subject to financial hedges, which resulted in a realized loss on oil derivatives of \$13.1 million and a realized loss on natural gas derivatives of \$0.8 million after settlements. In 2020, approximately 65% of our oil volumes and 0% of our natural gas volumes were covered by financial hedges, which resulted in a realized gain on oil derivatives of \$27.2 million.

Month Ended December 31, 2021

On November 30, 2021, the Board of Managers approved a change in the Company's fiscal year end from November 30 to December 31. The Company's 2022 fiscal year began on January 1, 2022 and ended on December 31, 2022. As a result of this change, the Company has included financial statements as of and for the Transition Period in this form 10-K. The Transition Period's results were included in the comparative analyses presented above and a comparison to the month ended December 31, 2022 was not considered meaningful or necessary by management as there were no significant changes, acquisitions or divestitures that occurred during the one-month period.

	NTH ENDED CEMBER 31,
(\$ in thousands, except per unit data)	 2021
Operating Results:	
Revenue	
Oil	\$ 15,241
Natural gas	 2,747
Total revenue	17,988
Operating Expenses	
Production	3,794
Production taxes	1,340
General and administrative	950
Depletion, depreciation, amortization, and accretion	5,417
Unit-based compensation	2,628
Interest Expense	\$ 237
Commodity Derivative Gain (Loss)	(10,982)
Production Data:	
Oil (MBbls)	220
Natural gas (MMcf)	582
Combined volumes (MBoe)	317
Daily combined volumes (Boe/d)	10,236
Average Realized Prices before Hedging:	
Oil (per Bbl)	\$ 69.18
Natural gas (per Mcf)	4.72
Combined (per Boe)	56.69
Average Realized Prices with Hedging:	
Oil (per Bbl)	\$ 61.53
Natural gas (per Mcf)	4.74
Combined (per Boe)	51.41
Average Costs (per Boe):	
Production	\$ 11.96
Production taxes	4.22
General and administrative	2.99
Depletion, depreciation, amortization, and accretion	17.07

The table below summarizes our commodity derivative gains and losses that were recorded in the period presented.

	MONTH END DECEMBER 31,
	2021
	 (in thousands)
Realized gain (loss) on commodity derivatives ⁽¹⁾	\$ (1,675)
Unrealized gain (loss) on commodity derivatives (1)	(9,307)
Total commodity derivative gain (loss)	\$ (10,982)

⁽¹⁾ Realized and unrealized gains and losses on commodity derivatives are presented herein as separate line items but are combined for a total commodity derivative gain (loss) in the consolidated statements of operations included in this Form 10-K. Management believes the separate presentation of the realized and unrealized commodity derivative gains and losses is useful because the realized cash settlement portion provides a better understanding of our hedge position.

Liquidity and Capital Resources

Overview. At December 31, 2022, we had \$10.0 million of unrestricted cash on hand and \$48.0 million of long-term debt. At December 31, 2021, we had \$5.4 million of unrestricted cash on hand and \$68.0 million of long-term debt, while at November 30, 2021, we had \$2.8 million of unrestricted cash on hand and \$68.0 million of long-term debt. We expect that our liquidity going forward will be primarily derived from cash flows from our operations, cash on hand and availability under the Revolving Credit Facility and that these sources of liquidity will be sufficient to provide us the ability to fund our material cash requirements, as described below, including our planned capital expenditures program, as well as distributions to our equity holders. We may need to fund acquisitions or other business opportunities that support our strategy through additional borrowings under our Revolving Credit Facility or the issuance of equity or debt. Our primary uses of capital have been for the acquisition and development of our oil and natural gas properties. We continually monitor potential capital sources for opportunities to enhance liquidity or otherwise improve our financial position.

Working Capital. Our working capital balance fluctuates as a result of changes in commodity pricing and production volumes, the collection of receivables, capital expenditures related to our acquisition and development, and production operations and the impact of our outstanding commodity derivative instruments. Excess liquidity was retained at December 31, 2022 in anticipation of fees related to the Spin-Off that were paid in early 2023.

At December 31, 2022, we had a working capital surplus of \$17.7 million, compared to a deficit of \$4.2 million at December 31, 2021. Current assets increased by \$18.2 million while current liabilities decreased by \$3.7 million at December 31, 2022, compared to December 31, 2021. The increase in current assets in 2022 as compared to 2021 was primarily due to an increase of \$10.8 million in revenue receivable primarily due to higher oil and natural gas revenue, an increased cash balance of \$4.7 million and an increase of \$2.1 million in our commodity derivative instruments due to the change in fair value as a result of more advantageous hedge instruments in place at December 31, 2022. The change in current liabilities in 2022 as compared to 2021 was primarily due to an increase of \$9.5 million in accounts payable and accrued liabilities primarily as a result of increased development activity offset by an decrease of \$13.0 million in derivative instrument liabilities as a result of forward oil price decreases and more advantageous hedge instruments in place at December 31, 2022.

Cash Flows. Our cash flows for the fiscal years ended December 31, 2022, November 30, 2021 and November 30, 2020 and the Transition Period are presented below:

	YEAR ENDED DECEMBER 31,			ONTH ENDED ECEMBER 31,	YEAR ENDED NOVEMBER 30,			
(in thousands)		2022		2021	2021		2020	
Cash flows provided by operating activities	\$	147,041	\$	12,520	\$ 86,971	\$	76,309	
Cash flows used in investing activities		(84,583)		(3,956)	(43,317)		(70,808)	
Cash flows used in financing activities		(57,807)		(6,009)	(42,587)		(5,528)	
Net increase (decrease) in cash	\$	4,651	\$	2,555	\$ 1,067	\$	(27)	

During the year ended December 31, 2022, we generated \$147.0 million of cash from operations, a 69% increase from the year ended November 30, 2021. During the year ended November 30, 2021, we generated \$87.0 million of cash from operating

activities, an increase of \$10.7 million from the year ended November 30, 2020. Cash flows from operations are primarily affected by production volumes and commodity prices, net of the effects of settlements of our derivative contracts, and by changes in working capital. Any interim cash needs are funded by cash on hand, cash flows from operations or borrowings under our Prior Revolving Credit Facility. We typically enter into commodity derivative transactions covering a substantial, but varying, portion of its anticipated future oil and gas production for the next 12 to 24 months. See Part II, Item 7A, "—Quantitative and Qualitative Disclosures about Market Risk."

One of the primary sources of variability in our cash provided by operating activities is commodity price volatility, which we are required by certain debt covenants to partially mitigate through the use of commodity derivative contracts. As of December 31, 2022, we had oil swaps covering 1,340,000 Bbls at a weighted average price of \$78.14 per Bbl for calendar 2023 and oil swaps covering the sale of 660,000 Bbls at a weighted average price of \$75.97 per Bbl for calendar 2024. As of December 31, 2022, we had no natural gas derivative contracts. For more information on our outstanding derivatives, see Note 6 ("Derivative Instruments") to the Audited Consolidated Financial Statements.

Cash used in investing activities during the year ended December 31, 2022 was \$84.6 million. Cash used in investing activities during the year ended November 30, 2021 was \$43.3 million, compared to \$70.8 million during the year ended November 30, 2020, and primarily related to capital expenditures for acquisition and development costs. The decreases in cash used in investing activities from 2020 to 2021 was primarily attributable to reduced development activity by our operators due to the COVID-19 pandemic, while increased activity during the year ended December 31, 2022 represent a recovery from these same factors. Our cash used in investing activities reflects actual cash spending, which can lag several months from when the related costs were accrued. As a result, our actual cash spending is not always reflective of current levels of development activity. Acquisition and development activities are discretionary. We monitor our capital expenditures on a regular basis, adjusting the amount up or down, and between projects, depending on projected commodity prices, cash flows and financial returns. We supplement development activity on our asset base with acquisitions of near-term drilling opportunities when development activity by our operators on our existing properties lags behind our development objectives. Our cash spending for acquisition activities was \$28.5 million, \$6.2 million and \$9.2 million during the fiscal years ended December 31, 2022, November 30, 2021, 2020, respectively, and \$0.1 million in the month ended December 31, 2021.

Cash used in financing activities was \$57.8 million, \$42.6 million, and \$5.5 million during the fiscal years ended December 31, 2022, November 30, 2021, and 2020, respectively, and \$6.0 million during the month ended December 31, 2021. The cash used in financing activities during the fiscal years ended December 31, 2022, November 30, 2021, and 2020 was related to \$20.0 million, \$30.5 million and \$5.5 million, respectively, of net repayments under our Prior Revolving Credit Facility. Additionally, we paid distributions to our equity holders of \$36.0 million and \$12.0 million during the fiscal years ended December 31, 2022 and November 30, 2021, respectively, and \$6.0 million during the month ended December 31, 2021.

Prior Revolving Credit Facility. In May 2015, Vitesse Energy entered into a revolving credit facility with a syndicate of banks led by Wells Fargo Bank, N.A. (as Administrative Agent). In connection with the Spin-Off, the Revolving Credit Facility amended and restated the Prior Revolving Credit Facility. The Prior Revolving Credit Facility permits borrowing on a revolving credit basis with availability equal to least of (1) the current aggregate elected commitments of \$170 million, (2) the current borrowing base of \$200 million and (3) the maximum credit amount of \$500 million. The aggregate elected commitments of the lenders under the Prior Revolving Credit Facility may be increased up to a maximum credit amount of \$500 million, subject to the satisfaction of certain customary conditions, including the willingness of the existing lenders to increase their commitments or of new lenders to provide additional commitments. The borrowing base under the Prior Revolving Credit Facility is subject to regular, semi-annual redeterminations on or about April 1 and October 1 of each year based on, among other things, the value of our proved oil and natural gas reserves, as determined by the lenders in their discretion. The borrowing base is subject to further adjustments for asset dispositions and liquidations of hedge agreements, among other things. As of December 31, 2022, under the Prior Revolving Credit Facility we had outstanding borrowings of \$48.0 million and available borrowing capacity of \$122.0 million. At our option, borrowings under the Prior Revolving Credit Facility bear interest at either an adjusted forward-looking term rate based on SOFR ("Term SOFR") or an adjusted base rate ("Base Rate") (the highest of the administrative agent's prime rate, the federal funds rate plus 0.50% or the 30-day Term SOFR rate plus 1.0%), plus an applicable margin ranging from 1.75% to 2.75% with respect to Base Rate borrowings and 2.75% to 3.75% with respect to Term SOFR borrowings, in each case based on the percentage of the

Revolving Credit Facility. In connection with the Spin-Off, we entered into the secured Revolving Credit Facility. The Revolving Credit Facility amends and restates the Prior Revolving Credit Facility of Vitesse Energy.

Vitesse Energy, as predecessor borrower under the Prior Revolving Credit Facility, assigned the liens and Vitesse Energy's existing rights, liabilities and obligations under the Prior Revolving Credit Facility to Vitesse. Vitesse then entered into the

Revolving Credit Facility with Wells Fargo Bank, N.A., as administrative agent, and a syndicate of banks, as lenders. The Revolving Credit Facility will mature on April 29, 2026. The Revolving Credit Facility will permit borrowing on a revolving credit basis with availability equal to the least of (1) the anticipated aggregate elected commitments of \$170 million, (2) the borrowing base of \$265 million and (3) the maximum credit amount of \$500 million. We anticipate that the aggregate elected commitments of the lenders under the Revolving Credit Facility will allow increases up to a maximum credit amount of \$500 million, subject to the satisfaction of certain customary conditions, including the willingness of the existing lenders to increase their commitments or of new lenders to provide additional commitments. Our borrowing base under the Revolving Credit Facility is subject to regular, semi-annual redeterminations on or about April 1 and October 1 of each year based on, among other things, the value of our proved oil and natural gas reserves, as determined by the lenders in their discretion. At our option, borrowings under the Revolving Credit Facility bear interest at a rate unchanged from the Prior Revolving Credit Facility, which is either an adjusted forward-looking term rate based on SOFR ("Term SOFR") or an adjusted base rate ("Base Rate") (the highest of the administrative agent's prime rate, the federal funds rate plus 0.50% or the 30-day Term SOFR rate plus 1.00%), plus an applicable margin expected to range from 1.75% to 2.75% with respect to Base Rate borrowings and 2.75% to 3.75% with respect to Term SOFR borrowings, in each case based on the current commitment utilization percentage. Consistent with the Prior Revolving Credit Facility, the Revolving Credit Facility is guaranteed by all of our subsidiaries and is collateralized by a first priority lien on substantially all assets of Vitesse and its subsidiaries, including a first priority lien on properties representing a minimum of 85% of the tota

The credit agreement governing the Revolving Credit Facility (the "New Credit Agreement") contains various affirmative, negative and financial maintenance covenants. These covenants limit our ability to, among other things, incur or guarantee additional debt, make distributions to our equity holders, make certain investments and acquisitions, incur certain liens or permit them to exist, enter into certain types of transactions with affiliates, merge or consolidate with another company and transfer, sell or otherwise dispose of assets.

Under the New Credit Agreement, we are permitted to make cash distributions without limit to our equity holders if (i) no event of default or borrowing base deficiency (i.e., outstanding debt (including loans and letters of credit) exceeds the borrowing base) then exists or would result from such distribution and (ii) after giving effect to such distribution, (a) our total outstanding credit usage does not exceed 80% of the least of (the following collectively referred to as "Commitments"): (1) \$500 million, (2) our theneffective borrowing base, and (3) the then-effective aggregate amount of the aggregate elected commitments and (b) as of the date of such distribution, the EBITDAX Ratio does not exceed 1.50 to 1.00. If our EBITDAX Ratio does not exceed 2.25 to 1.00, and if our total outstanding credit usage does not exceed 80% of the Commitments, we may also make distributions if our free cash flow (as defined under the Revolving Credit Facility) is greater than \$0 and we have delivered a certificate to our lenders attesting to the foregoing.

The New Credit Agreement contains covenants requiring us to maintain the following financial ratios tested on a quarterly basis: (1) a consolidated Total Funded Debt to consolidated EBITDAX ratio (in each case, as defined in the New Credit Agreement) of not greater than 3.0 to 1.0; and (2) a ratio of consolidated current assets to consolidated current liabilities of not less than 1.0 to 1.0. These financial covenants are consistent with the Prior Revolving Credit Facility. The New Credit Agreement contains customary events of default, including non-payment, breach of covenants, materially incorrect representations, cross default, bankruptcy and change in control. If an event of default exists under the New Credit Agreement, the lenders will be able to terminate the lending commitments, accelerate the maturity of the Credit Agreement and exercise other rights and remedies with respect to the collateral.

Material Cash Requirements. Our material short-term cash requirements include payments under our short-term lease agreements, recurring payroll and benefits obligations for our employees, capital and operating expenditures and other working capital needs. As commodity prices improve, our working capital requirements may increase as we spend additional capital, increase production and pay larger settlements on our outstanding commodity derivative contracts.

Our long-term material cash requirements from currently known obligations include anticipated repayment of outstanding borrowings and interest payment obligations under our Prior Revolving Credit Facility, settlements on our outstanding commodity derivative contracts, future obligations to plug, abandon and remediate our oil and gas properties at the end of their productive lives, and operating lease obligations. We cannot provide specific timing for repayments of outstanding borrowings on our Prior Revolving Credit Facility, or the associated interest payments, as the timing and amount of borrowings and repayments cannot be forecasted with certainty and are based on working capital requirements, commodity prices and acquisition and divestiture activity, among other factors. We cannot provide specific timing for other current and long-term liability obligations where we cannot forecast with certainty the amount and timing of such payments, including asset retirement obligations, as the plugging and abandonment of wells is at the discretion of the operators and any amounts we may be obligated to pay under our derivative contracts, as such payments are dependent on commodity prices in effect at the time of settlement. See Note 4 ("Fair Value Measurements") to the Audited Consolidated Financial Statements set forth in the section entitled "Index to Financial Statements" for further information on these contracts and their fair values as of December 31, 2022, which fair values represent

the estimated cash settlement amount required to terminate such instruments based on forward price curves for commodities as of that date.

Distributions. We paid cash distributions to our equity holders of \$36.0 million and \$12.0 million during the fiscal years ended December 31, 2022 and November 30, 2021, respectively, and \$6.0 million during the month ended December 31, 2021. While we believe that our future cash flows from operations can sustain the current level of distributions, future distributions may change based on a variety of factors, including contractual restrictions, legal limitations (the most common of which are limitations set forth in a company's organizational documents and insolvency), business developments and the judgment of our Board. Future cash distributions to equity holders are subject to the terms of the Revolving Credit Facility, as previously described. There can be no guarantee that we will make distributions or otherwise return capital to our investors in the future.

Capital Expenditures. For the year ended December 31, 2022 total capital expenditures was \$84.6 million, including development expenditures and our acquisition activity. We expect to fund future capital expenditures with cash generated from operations and, if required, borrowings under our Revolving Credit Facility. The foregoing excludes larger acquisitions, which are typically not included in our annual capital expenditures budget. With our cash on hand, cash flow from operations, and borrowing capacity under our Revolving Credit Facility, we believe that we will have sufficient cash flow and liquidity to fund our budgeted capital expenditures and operating expenses for at least the next twelve months. However, we may seek additional access to capital and liquidity. We cannot assure you, however, that any additional capital will be available to us on favorable terms or at all

The amount, timing and allocation of capital expenditures are largely discretionary and subject to change based on a variety of factors. If oil and natural gas prices decline below our acceptable levels, or costs increase, we may choose to defer a portion of our budgeted capital expenditures until later periods to achieve the desired balance between sources and uses of liquidity and prioritize capital projects that we believe have the highest expected financial returns and potential to generate near-term cash flow. We may also increase our capital expenditures significantly to take advantage of opportunities we consider to be attractive. We will carefully monitor and may adjust our projected capital expenditures in response to success or lack of success in drilling activities, changes in prices, availability of financing and joint venture opportunities, drilling and acquisition costs, industry conditions, the timing of regulatory approvals, the availability of rigs, change in service costs, contractual obligations, internally generated cash flow and other factors both within and outside our control. For additional information on the impact of changing prices and market conditions on our financial position, see Part II. Item 7A Quantitative and Qualitative Disclosures About Market Risk.

Our recent capital commitments have been to fund acquisitions and development of oil and natural gas properties. We expect to fund our near-term capital requirements and working capital needs with cash flows from operations and available borrowing capacity under our Revolving Credit Facility. Our capital expenditures could be curtailed if our cash flows decline. Because production from existing oil and natural gas wells declines over time, reductions of capital expenditures used to drill and complete new oil and natural gas wells would likely result in lower levels of oil and natural gas production in the future. Also, our obligations may change due to acquisitions, divestitures and continued growth. Our future success in growing proved reserves and production may be dependent on our ability to access outside sources of capital. If internally generated cash flow and borrowing capacity is not available under our Revolving Credit Facility, we may issue equity or debt securities to fund capital expenditures, acquisitions, extend maturities or to repay debt.

Effects of Inflation and Pricing. The oil and natural gas industry is very cyclical and the demand for goods and services of oil field companies, suppliers and others associated with the industry put extreme pressure on the economic stability and pricing structure within the industry. Higher prices for oil and natural gas could result in increases in the costs of materials, services and personnel, which we expect to occur in 2023 compared to 2022. Typically, as prices for oil and natural gas increase, so do all associated costs. Conversely, in a period of declining prices, associated cost declines are likely to lag and may not adjust downward in proportion. Material changes in prices also impact our current revenue stream, estimates of future reserves, borrowing base calculations of bank loans, impairment assessments of oil and natural gas properties, and values of properties in purchase and sale transactions. Such changes can impact the value of oil and natural gas companies and their ability to raise capital, borrow money and retain personnel.

Non-GAAP Financial Information

We include financial information prepared in accordance with accounting principles generally accepted in the United States, which we refer to as "GAAP," as well as the non-GAAP financial measures Net Debt, which we use as a measure of liquidity, and Adjusted EBITDA and PV-10 which we use as measures of our operational performance. Non-GAAP measures, such as Net Debt, Adjusted EBITDA, and PV-10, should not be viewed as a supplement to nor a substitute for net income (loss) or any other performance measure calculated in accordance with GAAP or as a measure of our profitability or liquidity. As a result of the adjustments made in calculating Net Debt, Adjusted EBITDA, and PV-10, there are significant limitations to using such measures as measures of performance or liquidity, as applicable, including the inability to analyze the effect of certain recurring and non-recurring items that materially affect our net income (loss). Such non-GAAP measures are not necessarily comparable to similarly titled measures reported by other companies.

Reconciliations of Net Debt and Adjusted EBITDA to Most Directly Comparable GAAP Measures

Net Debt is calculated by deducting cash on hand from the amount outstanding on our Prior Revolving Credit Facility as of the balance sheet or measurement date. We believe Net Debt is meaningful to investors because it is frequently used by analysts, investors and other interested parties in our industry to evaluate a company's debt position in relation to cash relative to its peers and competitors as a point in time measurement relative to other liquidity-based metrics.

Adjusted EBITDA is defined as net income before expenses for interest, income taxes, depletion, depreciation, amortization and accretion, and excludes non-cash gains and losses on unsettled derivative instruments and non-cash unit-based compensation in addition to certain items we consider non-routine in nature, including non-cash oil and natural gas property impairments and material non-recurring general and administrative costs related to the Spin-Off. We believe Adjusted EBITDA is useful to us and external users of our financial statements in understanding our operating results and the ongoing performance of our underlying business because it allows our management and investors to compare our operating performance on a consistent basis across periods and against our peers, since it removes or adjusts for the impact of, among other things, the impact of our capital structure, non-cash gains and losses on unsettled derivative instruments, non-cash unit-based compensation and the non-routine charges noted in the table below. We also use Adjusted EBITDA as a basis for strategic planning and forecasting.

			FOR THE YEAR ENDED DECEMBER 31,		OR THE YEARS EN	DED I	NOVEMBER 30,	
n thousands except for ratio)		2022		2021		2021		2020
Revolving credit facility	\$	48,000	\$	68,000	\$	68,000	\$	98,500
Cash		10,007		5,356		2,801		1,734
Net Debt	\$	37,993	\$	62,644	\$	65,199	\$	96,766
Net income (loss)	\$	118,903	\$	15,213	\$	18,114	\$	(8,857)
Interest expense		4,153		3,125		3,207		4,679
Income taxes		_		_		_		_
Depletion, depreciation, amortization, and accretion		63,732		60,883		60,846		58,307
EBITDA	\$	186,788	\$	79,221	\$	82,167	\$	54,129
Unit based compensation		(10,766)		4,037		1,409		(544)
Unrealized loss (gain) on derivatives		(16,294)		22,977		18,687		(2,473)
Adjustments for non-routine items (1)		7,898		_		_		13,200
Adjusted EBITDA	\$	167,626	\$	106,235	\$	102,263	\$	64,312
Net Debt to Adjusted EBITDA ratio		0.23		0.59		0.64		1.50

⁽¹⁾ Our Adjusted EBITDA calculation excludes certain items we consider non-routine and non-recurring. In 2020, adjustments for non-routine items were comprised of a \$13.2 million impairment charge to our Colorado and Wyoming properties because of the significant decline in oil and natural gas prices as a result of the COVID-19 pandemic. During the twelve months ended December 31, 2022, adjustments for non-routine items were composed of a \$7.9 million of costs related to the Spin-Off.

Reconciliation of PV-10 to Standardized Measure

PV-10 is derived from the Standardized Measure, which is the most directly comparable GAAP financial measure for proved reserves. PV-10 is a computation of the Standardized Measure on a pre-tax basis. PV-10 is equal to the Standardized Measure at the applicable date, before deducting future income taxes, discounted at ten percent. We believe that the presentation of PV-10 is relevant and useful to investors because it presents the discounted future net cash flows attributable to our estimated proved reserves prior to taking into account future income taxes, and it is a useful measure for evaluating the relative monetary significance of our oil and natural gas properties. We use this measure when assessing the potential return on investment related to our oil and natural gas properties. PV-10, however, is not a substitute for the Standardized Measure. PV-10 and the Standardized Measure do not purport to represent the fair value of our oil and natural gas reserves.

The table below reconciles the pre-tax PV-10 value of our proved reserves at SEC prices as of December 31 2022 to the Standardized Measure.

HE YEAR ENDED CEMBER 31,
 2022 (1)
\$ 1,179,984
_
\$ 1,179,984

- (1) Discounted future net cash flows are valued as of December 31, 2022 based on average prices of \$94.14 per barrel of oil and \$6.36 per MMBtu of natural gas. Under SEC guidelines, these prices represent the unweighted average prices per barrel of oil and per MMBtu of natural gas at the beginning of each month in the twelve-month period prior to the end of the reporting period.
- (2) Future income taxes for Vitesse as of December 31, 2022 were zero due to Vitesse Energy's tax status as a pass-through entity.
- (3) Vitesse's PV-10 has historically been computed on the same basis as our Standardized Measure because it did not include a provision for future income taxes. Our calculation of PV-10 for annual periods following the Spin-Off will be adjusted upward for estimated future income tax expense, computed by applying the then applicable year end statutory tax rates to future pretax net cash flows, less the tax basis of the properties involved and utilization of available tax carryforwards related to oil and gas operations.

Uncertainties are inherent in estimating quantities of proved reserves, including many risk factors beyond our control. Reserve engineering is a subjective process of estimating subsurface accumulations of oil and natural gas that cannot be measured in an exact manner. As a result, estimates of proved reserves may vary depending upon the engineer estimating the reserves. Further, our actual realized price for our oil and natural gas is not likely to equal the pricing parameters used to calculate our proved reserves. As such, the oil and natural gas quantities and the value of those commodities ultimately recovered from our properties will vary from reserve estimates.

Additional discussion of our proved reserves is set forth under "Supplemental Oil and Gas Information (Unaudited)" in the notes to the Audited Consolidated Financial Statements in the section entitled "Index to Financial Statements."

Critical Accounting Policies and Estimates

We prepare our financial statements and the accompanying notes in conformity with accounting principles generally accepted in the United States, which require management to make estimates and assumptions about future events that affect the reported amounts in the financial statements and the accompanying notes. We identify certain accounting policies and estimates as critical based on, among other things, their impact on our financial condition, results of operations, and the degree of difficulty, subjectivity and complexity in their application. Critical accounting policies and estimates cover accounting matters that are inherently uncertain because the future resolution of such matters is unknown. Management routinely discusses the development, selection and disclosure of each of the critical accounting policies and estimates. The following is a discussion of our most critical accounting policies and estimates.

Proved Oil and Natural Gas Reserves

The determination of depreciation, depletion and amortization expense as well as impairments that may be recognized on our oil and natural gas properties are highly dependent on the estimates of the proved oil and natural gas reserves attributable to our properties. Our estimate of proved reserves is based on the quantities of oil and natural gas which geological and engineering data demonstrate, with reasonable certainty, to be recoverable in the future years from known reservoirs under existing economic and operating conditions. The accuracy of any reserve estimate is a function of the quality of available data, engineering and geological interpretation, and judgment. For example, we must estimate the amount and timing of future operating costs, production taxes and development costs, all of which may in fact vary considerably from actual results. In addition, as the prices of oil and natural gas and cost levels change from year to year, the economics of producing our reserves may change and therefore the estimate of proved reserves may also change. Approximately 38% of our proved oil and gas reserve volumes are categorized as proved undeveloped reserves. Any significant variance in these assumptions could materially affect the estimated quantity and value of our reserves, future cash flows from our reserves, and future development of our proved undeveloped reserves. Our proved oil and gas reserve information was computed by applying the average first-day-of-the- month oil and gas price during the 12-month period ended on the balance sheet date.

External petroleum engineers independently estimated all of the proved reserve quantities included in our financial statements for the year ended December 31, 2022, which were prepared in accordance with the rules promulgated by the SEC. In connection with our external petroleum engineers performing their independent reserve estimations, we furnish them with the following

information: (1) technical support data, (2) technical analysis of geologic and engineering support information, (3) economic and production data and (4) our well ownership interests.

Oil and Natural Gas Properties

We follow the successful efforts method of accounting for oil and gas activities. Under this method of accounting, costs associated with the acquisition, drilling, and equipping of successful exploratory wells and costs of successful and unsuccessful development wells are capitalized and depleted, net of estimated salvage values, using the units-of-production method on the basis of a reasonable aggregation of properties within a common geological structural feature or stratigraphic condition, such as a reservoir or field.

We review our oil and natural gas properties for impairment whenever events and circumstances indicate a decline in the recoverability of their carrying value. If we determined an evaluation for impairment is required, we estimate the expected future cash flows of our oil and natural gas properties and compare such cash flows to the carrying amount of the proved oil and natural gas properties to determine if the amount is recoverable. If the carrying amount exceeds the estimated undiscounted future cash flows, we will adjust the carrying value of proved oil and natural gas properties to estimated fair value. The factors used to estimate fair value include estimates of reserves, future commodity prices adjusted for basis differentials, future production estimates, anticipated capital expenditures, and a discount rate commensurate with the risk associated with realizing the projected cash flows. The discount rate is a rate that management believes is representative of current market conditions and includes estimates for a risk premium and other operational risks.

For the years ended December 31, 2022 and November 30, 2021 and for the Transition Period, we did not record any impairment expense. For the year ended November 30, 2020, we recorded a \$13.2 million impairment expense.

Unit-based Compensation

We account for unit-based compensation under accounting guidance related to share-based compensation, whereby the awards are recognized as liabilities, with changes in the estimated value of the awards recorded in earnings. For certain management incentive units, once the holders have borne the risk of unit ownership, the liability associated with those certain management incentive units is reclassified to temporary equity, and changes in the estimated fair value is recorded as an adjustment to members' equity.

The fair value determination for unit-based compensation requires the use of highly subjective assumptions, including the market value of Vitesse, expected volatility, and expected term, among others. Changes in these inputs and assumptions can materially affect the measure of estimated fair value, which in turn can materially affect the amount of unit-based compensation expense (or reduction to expense) that we recognize in a given period. These assumptions are highly subjective and generally require significant analysis and judgment to develop. When estimating fair value, some of the assumptions will be based on, or determined from, external data and other assumptions may be derived from our historical experience. As we were a private entity whose units were not publicly traded before the Spin-Off, we considered the average volatility of comparable entities to develop an estimate of expected volatility which resulted in a reasonable estimate of fair value. Our estimate of the fair value of Vitesse is determined using estimates of discounted future cash flows, a market approach using multiples for publicly traded comparable entities, and relevant precedent transactions, among other factors.

The appropriate weight to place on historical experience, as well as on each estimate of fair value using the applicable approach, is a matter of judgment, based on relevant facts and circumstances. The market value of Vitesse can vary significantly based on changes in the market value of oil and natural gas prices. Variances in these factors can materially affect unit-based compensation expense in the periods presented. Additionally, changes in various assumptions may impact the fair value of unit-based compensation in different directions which may be material.

Recently Issued or Adopted Accounting Pronouncements

For discussion of recently issued or adopted accounting pronouncements, see Note 2 ("Significant Accounting Policies") to the Audited Consolidated Financial Statements set forth in the section entitled "Index to Financial Statements."

Off Balance Sheet Arrangements

We currently do not have any off-balance sheet arrangements that have or are reasonably likely to have a material current or future effect on our financial condition, changes in financial condition, revenues or expenses, results of operations, liquidity, capital expenditures or capital resources.

Item 7A. Quantitative and Qualitative Disclosure about Market Risk

Commodity Price Risk

The price we receive for our oil and natural gas production heavily influences our revenue, profitability, access to capital and future rate of growth. Oil and natural gas are commodities, and, as a result, their prices are subject to wide fluctuations in response to relatively minor changes in supply and demand and other factors. Historically, the markets for oil and natural gas have been volatile, and we believe these markets will likely continue to be volatile in the future. The prices we receive for our

Table of Contents

production depend on numerous factors beyond our control. Our revenue generally would have increased or decreased along with any increases or decreases in oil or natural gas prices, but the exact impact on our income is indeterminable given the variety of expenses associated with producing and selling oil that also increase and decrease along with oil prices.

We enter into derivative contracts to achieve a more predictable cash flow by reducing our exposure to commodity price volatility. All derivative positions are carried at their fair value on the balance sheet and are marked-to-market at the end of each period. Any realized gains and losses on settled derivatives, as well as mark-to-market gains or losses, are aggregated and recorded to gain (loss) on derivative instruments, net on the statements of operations rather than as a component of other comprehensive income or other income (expense).

We generally use derivatives to economically hedge a significant, but varying portion of our anticipated future production. Any payments due to counterparties under our derivative contracts are funded by proceeds received from the sale of our production. Production receipts, however, lag payments to the counterparties. Any interim cash needs are funded by cash from operations or borrowings under our Revolving Credit Facility.

The following table summarizes our open crude oil swap contracts as of December 31, 2022, by fiscal quarter.

SETTLEMENT PERIOD	OIL (barrels)	WEIGHTED AVERAGE PRICE \$
Swaps-Crude Oil		
2023:		
Q1	345,000	\$ 78.28
Q2	345,000	\$ 78.28
Q3	345,000	\$ 78.28
Q4	305,000	\$ 77.66
2024:		
Q1	180,000	\$ 75.97
Q2	180,000	\$ 75.97
Q3	180,000	\$ 75.97
Q4	120,000	\$ 75.97

See Note 4 ("Fair Value Measurements") and Note 6 ("Derivative Instruments") to the Audited Consolidated Financial Statements for further details regarding our commodity derivatives, including basis swap contracts for crude oil, which are not included in the foregoing tables.

Interest Rate Risk

Our long-term debt is composed of borrowings that contain floating interest rates. Our Revolving Credit Facility interest rate is a floating rate option that is designated by us within the parameters established by the underlying agreement. At our option, borrowings under the Revolving Credit Facility bear interest at either an adjusted forward-looking term rate based on SOFR ("Term SOFR") or an adjusted base rate ("Base Rate") (the highest of the administrative agent's prime rate, the Federal Funds Rate plus 0.50% or the 30-day Term SOFR rate plus 1.0%), plus a spread ranging from 1.75% to 2.75% with respect to Base Rate borrowings and 2.75% to 3.75% with respect to Term SOFR borrowings, in each case based on the borrowing base utilization percentage. All outstanding principal is due and payable upon termination of the Revolving Credit Facility.

Item 8. Financial Statements and Supplementary Data

The information required by this Item is included in this Annual Report as set forth in the "Index to Financial Statements" on page F-1 of this report and is incorporated herein by reference.

Item 9. Changes in and Disagreements With Accountants on Accounting and Financial Disclosures

None.

Item 9A. Controls and Procedures

Evaluation of Disclosure Controls and Procedures

In accordance with Rules 13a-15(b) of the Securities Exchange Act of 1934 (the "Exchange Act"), we have evaluated, under the supervision and with the participation of our management, including our principal executive officer and principal financial officer, the effectiveness of the design and operation of our disclosure controls and procedures (as defined in Rules 13a-15(e) and 15d-15(e) under the Exchange Act) as of December 31, 2022. Our disclosure controls and procedures are designed to provide reasonable assurance that the information required to be disclosed by us in reports that we file under the Exchange Act is accumulated and communicated to our management, including our principal executive officer and principal financial officer, as appropriate, to allow timely decisions regarding required disclosure and is recorded, processed, summarized and reported within the time periods specified in the rules and forms of the SEC. Based upon that evaluation, our principal executive officer and principal financial officer concluded that our disclosure controls and procedures were effective as of December 31, 2022 at the reasonable assurance level. Any controls and procedures, no matter how well designed and operated, can provide only reasonable assurance of achieving the desired control objective and management necessarily applies its judgment in evaluating the cost-benefit relationship of all possible controls and procedures.

Changes in Internal Control over Financial Reporting

There were no changes in our internal control over financial reporting (as defined in Rule 13a-15(f) and Rule 15d-15(f) under the Exchange Act) that occurred during the fourth quarter of 2022 that have materially affected, or are reasonably likely to materially affect, our internal control over financial reporting.

Management's Report on Internal Control Over Financial Reporting

This annual report does not include a report on management's assessment regarding internal control over financial reporting due to a transition period established by the rules of the SEC for newly public companies.

Attestation Report of the Registered Public Accounting Firm

This annual report does not include an attestation report regarding the effectiveness of our internal controls over financial reporting of our independent registered public accounting firm due to a transition period established by the rules of the SEC for newly public companies. Further, our independent registered public accounting firm will not be required to formally attest to the effectiveness of our internal controls over financial reporting for as long as we are an "emerging growth company" pursuant to the provisions of the JOBS Act.

Item 9B. Other Information

None.

Item 9C. Disclosure Regarding Foreign Jurisdiction that Prevent Inspections

Not applicable.

PART III

Item 10. Directors, Executive Officers and Corporate Governance

Information About Our Executive Officers

The following table and accompanying narrative presents information, as of February 16, 2023, regarding the individuals who are serving as executive officers of Vitesse. Our executive officers, their ages and offices held are as follows:

NAME	AGE	POSITION
Robert W. Gerrity	71	Chief Executive Officer
Brian J. Cree	59	President
David R. Macosko	61	Chief Financial Officer
Christopher I. Humber	49	General Counsel and Secretary

Robert W. Gerrity. Mr. Gerrity was appointed the Chief Executive Officer of Vitesse in August 2022. Mr. Gerrity has decades of experience in the energy industry, beginning in Colorado in 1982. Mr. Gerrity invested his own capital in the beginning of what would become Vitesse and has personally participated in over 500 gross wells to date. Mr. Gerrity established and was Chief Executive Officer of Gerrity Oil & Gas Corporation, which was one of the most active operators in the country in the early 1990s. Gerrity Oil & Gas Corporation merged with Snyder Oil's Wattenberg assets in 1996 to form Patina Oil & Gas Corporation, which eventually merged into Noble Energy, Inc. Mr. Gerrity founded and has served as the Chief Executive Officer of Vitesse Energy since its inception in 2014, and also has served as the Chief Executive Officer of Vitesse Oil since

Brian J. Cree. Mr. Cree was appointed the President and Chief Operating Officer of Vitesse in August 2022 and continues as President following the Spin-Off. Mr. Cree has worked in the oil and natural gas industry for over 25 years. In 1987, he joined the predecessor of Gerrity Oil & Gas Corporation and worked closely with Mr. Gerrity for almost nine years to grow and eventually merge Gerrity Oil & Gas Corporation with Patina Oil & Gas Corporation in 1996. While at Gerrity Oil & Gas Corporation, Mr. Cree held various financial and operational roles, including Chief Financial Officer, Senior Vice President of Operations and Chief Operating Officer, and served as a director on its board of directors. Mr. Cree served as Executive Vice President and Chief Operating Officer and as a director of Patina Oil & Gas Corporation from 1996 to 1999, following which time he spent close to ten years as the Chief Financial Officer and/or Chief Operating Officer at various companies focused on oil and gas software and the creation of a molecular memory technology and the use of biotechnology to create sustainable natural gas. One such company, Luca Technologies Inc., filed for Chapter 11 bankruptcy relief in July of 2013. Mr. Cree has served as the President of Vitesse Energy since 2020, and also previously served as the Chief Financial Officer of Vitesse Energy from 2014 to 2020. In addition, Mr. Cree has served as the President of Vitesse Oil since 2013 and the Chief Operating Officer of Vitesse Oil since 2020, and also previously served as the Chief Financial Officer of Vitesse Oil since 2020. Mr. Cree served as Vice Chairman of the Colorado Oil and Gas Conservation Commission, a position appointed by the Governor of Colorado, from 1999 through 2007. He received a B.A. in Accounting from the University of Northern Iowa.

David R. Macosko. Mr. Macosko was appointed the Chief Financial Officer of Vitesse in August 2022. Mr. Macosko served at HighPoint Resources Corporation (formerly, Bill Barrett Corporation), a publicly traded oil and gas exploration and production company, in various roles from 2003 to May 2020, including as its Senior Vice President Accounting and Principal Accounting Officer from 2010. In March of 2021, after Mr. Macosko's tenure, HighPoint Resources Corporation filed for Chapter 11 bankruptcy relief. Prior to that, Mr. Macosko served in various business oriented and accounting capacities at senior levels with other publicly traded oil and gas companies, including Vice President of Business Operations at Gerrity Oil & Gas Corporation and Patina Oil & Gas Corporation. Mr. Macosko has served as the Chief Financial Officer of Vitesse Energy since 2020 and as the Chief Financial Officer of Vitesse Oil during the same period. Mr. Macosko received a B.S./B.A. in Accounting from West Virginia University.

Christopher I. Humber. Mr. Humber was appointed the General Counsel and Secretary of Vitesse in September 2022. He served as Executive Vice President, General Counsel and Secretary of Sundance Energy Inc. from July 2020, until its sale to SilverBow Resources, Inc. in June 2022. Sundance Energy Inc. filed for bankruptcy relief under Chapter 11 in March of 2021 and emerged from bankruptcy in April 2021. Previously, Mr. Humber served as Jagged Peak Energy Inc.'s Executive Vice President, General Counsel and Secretary from August 2016 through the company's February 2017 initial public offering until the company's merger with Parsley Energy, Inc. in January 2020. Prior to that, he served as the Executive Vice President, General Counsel and Secretary of Bonanza Creek Energy, Inc. from its initial public offering in December 2011 until March 2016. In January 2017, after Mr. Humber's tenure, Bonanza Creek Energy, Inc. filed for Chapter 11 bankruptcy relief. Prior to that time, Mr. Humber was a practicing attorney focusing on mergers and acquisitions, corporate finance, and securities matters for public and private companies as a partner with the law firm Kendall, Koenig & Oelsner PC in Denver, Colorado and an associate with the law firms Hogan & Hartson LLP (now Hogan Lovells US LLP) in Denver, Colorado and Arnold & Porter LLP in Washington, D.C. and

McLean, Virginia. Mr. Humber has a J.D. from Emory University School of Law and a Bachelor of Arts in Biology from the University of Colorado at Boulder.

Information About Our Board of Directors

The following table and accompanying narrative presents information, as of February 16, 2023, regarding the individuals who are serving as directors of Vitesse.

NAME	AGE	POSITION
Linda Adamany	70	Director
Brian P. Friedman	67	Director
Robert W. Gerrity	71	Chairman
Daniel O'Leary	67	Lead Independent Director
Cathleen M. Osborn	70	Director
Randy Stein	69	Director
Joseph S. Steinberg	79	Director

Linda Adamany. Ms. Adamany was elected as a member of our Board in connection with the Spin-Off. Ms. Adamany has been a director on the Jefferies Board since 2014, a director of Jefferies Group LLC ("Jefferies Group"), previously Jefferies' largest subsidiary, from November 2018 until November 1, 2022 (when Jefferies Group merged into Jefferies), and a director of Jefferies International Limited since March 2021. Ms. Adamany is the Lead Director, chairs the Nominating and Corporate Governance Committee, and serves as a member of the Audit, and ESG/DEI Committees of the Jefferies Board. She also serves as Chair of the Remuneration Committee and a member of the Audit, Risk and Nominations and Corporate Governance Committees of Jefferies International Limited. Ms. Adamany also has served as a director of Coeur Mining Inc. since March 2013 and is a member of its Environmental, Health, Safety and Social Responsibility Committee and Chair of its Audit Committee, and as a director of BlackRock Institutional Trust Company, N.A. since March 2018, where she is a member of its Audit and Risk Committees.

From October 2017 through April 2019, Ms. Adamany served as a director and member of both the Audit Committee and the Safety, Assurance and Business Ethics Committee of Wood plc, a global leader in the delivery of project, engineering and technical services to energy and industrial markets. Prior to that time, from October 2012 until October 2017, Ms. Adamany served as a member of the board of directors of AMEC Foster Wheeler plc, and chaired its Health, Safety, Security, Environment and Ethics Committee and served as a member of its Audit Committee, Nominations and Governance Committee and Compensation Committee. Ms. Adamany also served as a member of the board of directors of National Grid plc from October 2006 until October 2012, where she was a member of the Audit, Environment and Safety, Nominations and Governance and Remuneration Committees. Ms. Adamany's career reflects 32 years of diverse executive experience in global businesses, including 27 years at BP plc spanning from 1980 to 2007, where she held a variety of leadership roles in both business and functional support areas, including Refining and Marketing, Exploration and Production, Chemicals, Shipping, Supply and Trading, Logistics, Information Technology, Supply Chain Management, Strategy and Human Resources. Ms. Adamany is a C.P.A. and holds a B.S. in Business Administration with a major in Accounting, magna cum laude, from John Carroll University, where she also was the recipient of the Arthur Anderson prize awarded to the top accounting graduate.

We believe Ms. Adamany's experience serving on the boards of directors and committees of other public companies, including an ethics committee and audit committee as chair, as well as her compensation and corporate governance committees experience, provide her with the necessary experience, qualification and skills to serve as a director of Vitesse.

Brian P. Friedman. Mr. Friedman was elected as a member of our Board in connection with the Spin-Off. Mr. Friedman has served as a director and the President of Jefferies since March 2013, and as a director and executive officer of Jefferies Group from July 2005 until November 1, 2022 (when Jefferies Group merged into Jefferies), as well as Chairman of the Executive Committee of Jefferies Group from 2002 until November 1, 2022. Since 1997, Mr. Friedman also has served as President of Jefferies Capital Partners (formerly, FS Private Investments), a private equity fund management company controlled by Mr. Friedman. Mr. Friedman was previously employed by Furman Selz LLC and its successors, including serving as Head of Investment Banking and a member of its Management and Operating Committees. Prior to his 17 years with Furman Selz LLC and its successors, Mr. Friedman was an attorney with Wachtell, Lipton, Rosen & Katz.

Mr. Friedman has previously served on a number of boards of private and public portfolio companies and was on the board of Fiesta Restaurant Group from 2011 through April 2021 and as a board member of HomeFed Corporation from 2014 to July 2019.

Mr. Friedman is also engaged in a range of philanthropic efforts personally and through his family foundation and serves as the Co-Chairman of the board of Strive International, a workforce training effort, and Vice President of the HC Leukemia Foundation. He also serves as the Co-Chair of the Global Diversity Council at Jefferies. Mr. Friedman received a J.D. from Columbia Law School and a B.S. in Economics and M.S. in Accounting from The Wharton School, University of Pennsylvania.

Table of Contents

We believe that Mr. Friedman's business, financial, and management expertise, as well as his experience serving on the boards of public companies gives him the necessary experience, qualifications and skills to serve as a director of Vitesse.

Robert W. Gerrity. Mr. Gerrity has served as a member of our Board since our formation and was elected Chairman in connection with the Spin-Off . Mr. Gerrity's biography is listed above under the heading "Information About Our Executive Officers." We believe that Mr. Gerrity's experience in the energy industry and long history with Vitesse Energy provide him with the necessary skills to serve as a director and Chairman of Vitesse.

Daniel O'Leary. Mr. O'Leary was elected as a member of our Board in connection with Spin-Off. He has served on the board of Hillman Solutions Corp. since 2021 and currently serves on its Audit and Nominating and ESG Committees. Mr. O'Leary has served on the board of Custom Ecology, Inc. since 2021 as its Non-Executive Chairman. Additionally, he served as a director on the board of Sprint Industrial from 2017 to 2019.

Mr. O'Leary is an independent consultant who served as President and Chief Executive Officer of Edgen Murray Corporation, a distributor for energy infrastructure components, specialized oil and gas parts and equipment, from 2003 to 2021, and guided a management buyout that grew the company through a series of acquisitions and growth initiatives during that time. He was appointed Chairman of the board of Edgen Murray Corporation in 2006 and served in that role until March 2021. Edgen Murray Corporation completed its initial public offering in May 2012 and was acquired in 2013 by Sumitomo Corporation. Mr. O'Leary has served on various boards within Sumitomo Corporation and its subsidiaries. Mr. O'Leary received a B.S. in Education from Tulsa University.

We believe Mr. O'Leary's management, operational and business experience, combined with his long career principally in the oil and gas and energy infrastructure markets, provide him with the necessary experience, qualifications and skills to serve as a director of Vitesse.

Cathleen M. Osborn. Ms. Osborn was elected as a member of our Board in connection with the Spin-Off. Ms. Osborn is currently a consultant working in the area of oil and natural gas transactions.

Ms. Osborn is a corporate attorney with nearly 30 years of experience working in the energy industry. Previously, Ms. Osborn served as Executive Vice President, General Counsel and Corporate Secretary of SRC Energy Inc., an oil and gas company, from August 2015 until the company's merger with PDC Energy, Inc. in 2020. Prior to that, Ms. Osborn was Deputy General Counsel of Whiting Petroleum Corporation, an oil and gas company, from 2014 to August 2015, and General Counsel of Kodiak Oil & Gas Corporation, an oil and gas company, from 2011 until it was merged with Whiting Petroleum Corporation in 2014. Ms. Osborn received her B.A. and J.D. from the University of Denver.

We believe that Ms. Osborn's experience leading the in-house legal departments at several public oil and gas companies provides her with the necessary experience, qualifications and skills to serve as a director of Vitesse.

Randy Stein. Mr. Stein was elected as a member of our Board in connection with the Spin-Off. Mr. Stein is a self-employed tax, accounting, and general business consultant, having retired from PricewaterhouseCoopers LLP in 2000. Mr. Stein was employed for 20 years with PricewaterhouseCoopers LLP, most recently as principal in charge of the Denver, Colorado tax practice.

Mr. Stein currently serves on the board of Club Oil & Gas Inc., a private company that invests in oil and natural gas and real estate interests. Mr. Stein previously served as a director and Chairman of the Audit Committee of Denbury Resources Inc. from 2005 to 2020, HighPoint Resources Corporation (formerly, Bill Barrett Corporation) from 2004 to 2021 and Westport Resources Inc. from 2000 to 2004, all public oil and gas companies. In addition, Mr. Stein served from 2001 through 2005 as a director of Koala Corporation, a Denver-based public company engaged in the design, production, and marketing of family convenience products. Mr. Stein also was previously employed as an executive director of a Denver based independent oil and gas company. Mr. Stein received a B.S. in Accounting from Florida State University.

We believe that Mr. Stein's experience serving on multiple public company boards of directors, including his multiple positions as Audit Committee Chair, as well as his experience in the energy industry, provide him with the necessary experience, qualifications and skills to serve as a director of Vitesse.

Joseph S. Steinberg. Mr. Steinberg was elected as a member of our Board in connection with the Spin-Off. He has served as a director on the Jefferies Board since December 1978 and as its Chairman since March 2013.

Mr. Steinberg has served on the board of Crimson Wine Group, Ltd. since 2013.

Previously, Mr. Steinberg served as a director overseeing Jefferies' investments in HomeFed Corporation from 1998 to 2019, HRG Group from 2014 to 2018, and Spectrum Brands Holdings, Inc. from 2018 to 2019, and as a director of Fidelity & Guaranty Life from 2015 to 2017 and of Pershing Square Tontine Holdings, Ltd. from 2020 to 2022. Mr. Steinberg received an M.B.A. from Harvard Business School and an A.B. in Government from New York University.

We believe that Mr. Steinberg's experience serving on public company boards of directors provide him with the necessary experience, qualifications and skills to serve as a director of Vitesse.

Director Nomination Process

Directors may be nominated at any annual meeting of stockholders, or at any special meeting called for the purpose of electing directors, (i) by or at the direction of the Board (or any duly authorized committee thereof) or (ii) by any stockholder of the Corporation (a) who is a stockholder of record on the date of the giving of the notice in accordance with the Amended and Restated Bylaws and on the record date for the determination of stockholders entitled to notice of and to vote at such meeting, (b) who is entitled to vote at such meeting and (c) who complies with the notice procedures set forth in the Amended and Restated Bylaws.

Committees of the Board

Our Board has an Audit Committee, Nominating, Governance and Environmental and Social Responsibility Committee and Compensation Committee. The Board committees act in an advisory capacity to the full Board, except that the Compensation Committee has direct responsibility for the Chief Executive Officer's and the President's goals, performance and compensation along with compensation of other executive officers, and the Audit Committee has direct responsibility for appointing, replacing, compensating and overseeing the outside auditor. Our Board has adopted written charters for each of the standing committees that clearly establishes the committees' respective roles and responsibilities, which are posted on our website. In addition, each committee has the authority to retain independent outside professional advisors or experts as it deems advisable or necessary, including the sole authority to retain and terminate any such advisors, to carry out its duties.

Audit Committee

The Audit Committee was established in accordance with Section 3(a)(58)(A) and Rule 10A-3 under the Exchange Act. The responsibilities of our Audit Committee are more fully described in our Audit Committee charter. Among other duties, the Audit Committee:

- assists the Board in its oversight of (i) the conduct of our financial reporting process, including by overviewing the integrity of the financial reports and other financial information provided by us to any governmental or regulatory body or the public, (ii) the performance of Vitesse's accounting, internal control over financial reporting and internal audit functions and (iii) the performance of our outside auditor, including their qualifications and independence, and the annual independent audit of our financial statements:
- reviews the annual audit and the annual audit report of the outside auditor;
- reviews financial reports, internal controls and financial reporting and accounting risk exposures;
- prior to public release, discusses with management and the outside auditor, as appropriate, earnings press releases and financial information and earnings guidance provided to analysts and to rating agencies;
- reviews periodically with management the code of business conduct and ethics and other compliance and ethics programs;
- reviews accounting policies and system of internal controls;
- appoints, evaluates, compensates and oversees the work of the outside auditor;
- considers and pre-approves, as appropriate, all auditing and non-auditing services provided by the outside auditor;
- reviews our internal audit plan, including approval of the risk assessment methodology used in its development and the responsibilities, budget and staffing of both the outside and internal auditors:
- reviews legal and regulatory matters that may have a material impact on our financial statements and internal controls;
- confers with our independent petroleum reservoir engineering firm and review with management, including our internal reserves personnel, and the independent petroleum reservoir engineering firm the preparation of our oil and gas reserves report, the process by which our oil and gas reserves are estimated and reported and the associated disclosure; and
- retains independent outside professional advisors, as needed.

The Audit Committee consists of Mr. Stein, Ms. Adamany, Mr. O'Leary and Ms. Osborn, with Mr. Stein serving as chair. The Audit Committee consists entirely of independent directors, each of whom meet the independence requirements set forth in the listing standards of the NYSE and Rule 10A-3 under the Exchange Act. Each member of the Audit Committee is financially literate, and Mr. Stein and Ms. Adamany have the accounting and related financial management expertise and satisfy the criteria to be an "audit committee financial expert" under the rules and regulations of the SEC, as those qualifications are interpreted by our Board in its business judgment.

Nominating, Governance and Environmental and Social Responsibility Committee

The responsibilities of our Nominating, Governance and Environmental and Social Responsibility Committee are more fully described in our Nominating, Governance and Environmental and Social Responsibility Committee charter. Among other duties, the Nominating, Governance and Environmental and Social Responsibility Committee:

- identifies, screens and reviews individuals qualified to serve as directors, consistent with criteria approved by the Board and the commitment of Vitesse and the Board to a standard of Board inclusiveness, and recommends to the Board the nominees for election or re-election at the next annual meeting of stockholders and for filling any Board vacancies:
- oversees the evaluation of the Board and individual directors;
- establishes and recommends to the Board Vitesse's Corporate Governance Guidelines, as well as oversees the implementation and effectiveness of and recommends
 modifications as appropriate to such guidelines;
- reviews and recommends to the Board for approval any changes in the compensation of non-employee directors;
- oversees and provides input to management on Vitesse's risks, policies, strategies and programs related to matters of sustainability, corporate social responsibility, corporate culture and corporate governance;
- considers and provides input to management on social, political and environmental trends in public policy, regulation and legislation and considers additional corporate social responsibility actions in response to such issues;
- reviews the goals established from time to time for Vitesse's performance with respect to matters of sustainability and corporate social responsibility and monitor
 Vitesse's progress against those goals and Vitesse's Corporate Social Responsibility Principles (the "CSR Principles");
- reviews Vitesse's sustainability and corporate social responsibility reports as may be issued from time to time;
- as requested by the Board, makes recommendations to the Board with respect to matters affecting corporate ESG responsibilities and related corporate conduct consistent with Vitesse's CSR Principles;
- receives periodic reports from management regarding relationships with key external stakeholders that may have a significant impact on Vitesse's ESG initiatives as well as business activities and performance;
- reviews Vitesse's charitable giving policies and programs and receive reports from management on Vitesse's charitable contributions;
- reviews stockholder proposals relating to corporate governance, public policy, sustainability and corporate social responsibility issues;
- reviews and approves annually (and periodically when material changes are proposed) the CSR Principles; and
- retains independent outside professional advisors, as needed.

The Nominating, Governance and Environmental and Social Responsibility Committee consists of Mr. O'Leary, Ms. Adamany and Mr. Stein, with Mr. O'Leary serving as chair. The Nominating, Governance and Environmental and Social Responsibility Committee consists entirely of independent directors, each of whom meet the independence requirements set forth in the listing standards of the NYSE.

Compensation Committee

The responsibilities of the Compensation Committee are more fully described in our Compensation Committee charter. Among other duties, the Compensation Committee:

- oversees senior management in establishing Vitesse's general compensation philosophy and overseeing the development and implementation of compensation programs;
- reviews and approves corporate goals and objectives relevant to the compensation of Vitesse's executive officers, evaluates the performance of the executive officers in light of those goals and objectives, and sets the executive officers' compensation level based on this evaluation;
- oversees the Chief Executive Officer and the President in formulating the compensation programs applicable to the senior management of Vitesse, including periodic review of perquisites and expense account policies applicable to senior management;
- makes recommendations to the Board with respect to our incentive compensation plans and equity-based plans that are subject to Board approval, reviews and approves awards and grants made pursuant to these plans and discharges any other responsibilities imposed on the Committee by any of these plans;
- reviews our compensation policies and practices for executive officers and employees generally;
- assists the Board in its oversight of, and discusses with management as appropriate, our policies and strategies relating to human capital management, including recruiting, retention, and diversity;
- prepares compensation disclosure to be included in our annual proxy statement;
- evaluates whether the work of any compensation consultant has raised any conflict of interest;
- makes a recommendation to the Board regarding the frequency of the advisory vote on compensation of our named executive officers; and
- retains independent outside professional advisors, as needed.

The Compensation Committee consists of Ms. Adamany, Mr. O'Leary and Ms. Osborn, with Ms. Adamany serving as chair. The Compensation Committee consists entirely of independent directors, each of whom meets the independence requirements set forth in the listing standards of the NYSE and Rule 10C-1 under the Exchange Act and are "non-employee directors" (within the meaning of Rule 16b-3 under the Exchange Act).

Board Leadership

The Board has determined that the optimal Board leadership structure for us is served by the role of Chairman of the Board being held by our Chief Executive Officer. The Board determined that this leadership structure is optimal for us because it believes that having one leader serving as both the Chairman and Chief Executive Officer provides decisive, consistent and effective leadership. By meeting in executive sessions, the non-management directors will have the opportunity to identify and evaluate issues facing us, engaging in a frank and candid dialogue without management being present. Independent directors will also hold executive sessions to have the opportunity to identify and evaluate issues facing the Company, engaging in dialogue without the non-independent directors being present which will be led by our Lead Independent Director. The Board will reevaluate the efficacy of the Board's leadership structure at least annually.

The Board has appointed Mr. O'Leary to serve as Lead Independent Director. Pursuant to our Corporate Governance Guidelines, as long as the offices of Chairman and Chief Executive Officer are held by the same person, a majority of the directors will appoint an independent director to act as the Board's lead independent director (the "Lead Independent Director"). The specific duties and responsibilities of the Lead Independent Director are set forth in Company's "Corporate Governance Guidelines."

Communications with the Board of Directors

Stockholders or other interested parties can contact any director, any committee of the Board or our non-management or independent directors as a group, by writing to them c/o General Counsel & Secretary, Vitesse Energy, Inc., 9200 E. Mineral Avenue, Suite 200, Centennial, CO 80112. All such communications will be forwarded to the appropriate member(s) of the Board. Comments or complaints relating to the Company's accounting, internal accounting controls or auditing matters will also be referred to members of the Audit Committee

Code of Ethics

In connection with its oversight of our operations and governance, the Board has adopted, among other things, a Code of Business Conduct and Ethics to provide guidance to directors, officers and employees with regard to certain ethical and compliance issues. Our Code of Business Conduct and Ethics can be viewed on our website at www.vitessevts.com under the heading "Investor Relations", subheading "Governance" and subheading "Governance Documents." We will disclose on our website any amendment or waiver of the Code of Business Conduct and Ethics in the manner required by SEC and NYSE rules. Copies of the foregoing documents and disclosures are available without charge to any person who requests them. Requests should be directed to Vitesse Energy, Inc., Attn: Secretary, 9200 E. Mineral Avenue, Centennial, CO 80112.

Corporate Governance Guidelines

The Board believes that sound governance practices and policies provide an important framework to assist it in fulfilling its duty to stockholders. The Company's "Corporate Governance Guidelines" cover the following principal subjects:

- director independence;
- director responsibilities;
- candor and avoidance of conflicts;
- executive sessions, including executive sessions of independent directors;
- the Lead Independent Director;
- succession planning;
- director nominations;
- director resignation policy;
- director orientation and continuing education;
- service on other boards and other activities;
- term and age limits;
- board compensation and stock ownership;
- board materials and information;
- board access to senior managers and independent advisers;
- communications with non-management members of the Board;
- number, structure, independence and appointment of Board Committees; and
- annual self-evaluations of the Board and its Committees.

The Corporate Governance Guidelines are posted on the Company's website at www.vitesse-vts.com under the heading "Investor Relations", subheading "Governance" and subheading "Governance Documents." The Corporate Governance Guidelines will be reviewed periodically and as necessary by the Board.

The NYSE has adopted rules that require listed companies to adopt governance guidelines covering certain matters. The Company believes that the Corporate Governance Guidelines comply with the NYSE rules.

Section 16(a) Beneficial Ownership Reporting Compliance

The executive officers and directors of the Company and persons who own more than 10% of the Company's common stock are required to file reports with the SEC, disclosing the amount and nature of their beneficial ownership in common stock, as well as changes in that ownership. Our Spin-Off was completed in January 2023, and thus we were not subject to the Exchange Act Section 16 reporting obligations during 2022.

Item 11. Executive Compensation

The following discussion relates to the compensation of our principal executive officer and our two other most highly compensated executive officers, as determined under the rules of the SEC, based on compensation paid to or earned by such individuals for the fiscal years ended December 31, 2022 and November 30, 2021, and the one-month transition period from December 1, 2021 to December 31, 2021 (such period accounting for the transition from a November 30 fiscal year-end to a December 31 fiscal year-end, the "Transition Period"). See Part II, Item 7 Change in Fiscal Year End for more information concerning the change to our fiscal year end. We are an "emerging growth company," as such term is defined in the Jumpstart Our Business Startups Act. As an emerging growth company, we have opted to comply with the executive compensation disclosure rules in Item 402 (I)-(r) of Regulation S-K applicable to "smaller reporting companies" (as such term is defined in Item 10(f) of Regulation S-K), which require compensation disclosure for our principal executive officer and the two most highly compensated executive officers other than our principal executive officer. For the fiscal year ending December 31, 2022, these three officers are referred to as our "Named Executive Officers" or "NEOs" as set forth below. The following sections provide compensation information pursuant to the scaled disclosure rules applicable to emerging growth companies under the rules of the SEC, including reduced narrative and tabular disclosure obligations regarding executive compensation.

These executive officers, whom we refer to as our "Named Executive Officers," or our "NEOS" are:

- Robert W. Gerrity, who currently serves as our Chief Executive Officer;
- Brian J. Cree, who currently serves as our President; and
- David R. Macosko, who currently serves as our Chief Financial Officer.

Historical Compensation Paid or Awarded Under Vitesse Energy Plans and Arrangements

This discussion relates to the compensation paid to or earned by the NEOs prior to our recent Spin-Off. The amounts and forms of historical compensation reported herein, and NEO compensation for the years ended December 31, 2022 and November 30, 2021 and the Transition Period, do not reflect the NEOs' compensation or terms of employment following the Spin-Off. Future compensation levels not reported herein will be determined based on the compensation policies, programs and procedures established by our Board and Compensation Committee.

In connection with the Spin-Off, Messrs. Gerrity's and Cree's prior executive employment agreements (collectively, the "Executive Employment Agreements") were terminated and we adopted an Employee Severance Plan, which, among other things, provides for severance payments to eligible employees upon certain terminations of employment in an amount equal to one month's base salary per year of service, with a minimum of two months' base salary and up to a maximum of six months' base salary or 12 months' base salary for employees above a specified age. In connection with the Spin-Off, we also adopted the VTS LTIP (as defined below) pursuant to which the Board or the Committee (as defined below) may issue up to 3,960,000 shares of our common stock (representing 12% of our shares calculated on a fully diluted basis immediately following the Spin-Off) pursuant to the grant of nonstatutory stock options, incentive stock options, stock appreciation rights, restricted stock, restricted stock units, performance awards, stock awards, dividend equivalents, other stock-based awards, cash awards, substitute awards, or any combination of the foregoing. As discussed in more detail below, immediately following the Spin-Off, Messrs. Gerrity, Cree and Macosko each received an award of time-vested restricted stock units with respect to 1,650,000, 726,000 and 180,875 shares of Vitesse common stock, respectively. Of Messrs. Gerrity's and Cree's restricted stock units, 1,500,000 and 363,000, respectively, were granted pursuant to the Form of RSU Award Agreement (Executive - Retirement), which provides that such restricted stock units will vest in three equal annual installments, subject to continued employment through such dates, provided, that if either of Messrs. Gerrity or Cree voluntarily resigns (due to being retirement eligible), is terminated without cause, resigns for good reason, dies or is terminated due to disability, subject to compliance with restrictive covenants, including non-competition restrictions, through the remainder of the vesting period, the restricted stock units will be settled in accordance with their original vesting schedule notwithstanding the termination of employment. The remaining 150,000 and 363,000 restricted stock units of Messrs. Gerrity and Cree were granted pursuant to the Form of RSU Award Agreement (Executive - Three-Year Vesting), which provides that such restricted stock units will vest in three equal annual installments, subject to continued employment through such dates, provided, that if Messrs. Gerrity's or Cree's employment is terminated without cause, due to a resignation for good reason, or due to death or disability, the restricted stock units will vest and be settled in connection with such termination. Mr. Macosko's restricted stock units were granted pursuant to the Form of RSU Award Agreement (Employee - Four- Year Vesting), which provides that such restricted stock units will vest over a four-year period, subject to continued employment through such dates, as follows: 50% two years following the date of grant, 25% three years following the date of grant and 25% four years following the date of grant. If Mr. Macosko's employment is terminated due to his disability or upon

Mr. Macosko's death, or if Mr. Macosko's employment is terminated without cause or due to his resignation for good reason within the two years following a change in control, Mr. Macosko's restricted stock units will vest in full. The restricted stock unit grants of Messrs. Gerrity and Cree were conditioned on the termination of their Executive Employment Agreements and, in connection with the termination of their Executive Employment Agreements, (i) Messrs. Gerrity and Cree each received payment of their earned but unpaid annual bonus of \$1,175,000 and \$725,000, respectively, for the fiscal year 2022, (ii) Messrs. Gerrity's and Cree's annual base salary became \$550,000 and \$425,000, respectively, and (iii) their annual target bonuses became 100% and 85% of base salary, respectively.

Summary Compensation Table

The table below summarizes the total compensation earned by each of the Named Executive Officers for the fiscal year ended December 31, 2022, the Transition Period and the fiscal year ended November 30, 2021.

NAME AND PRINCIPAL POSITION	FISCAL YEAR	SALARY (\$)	BONUS (\$) (1)	ALL OTHER COMPENSATION (\$) ⁽²⁾	TOTAL (\$)
Robert W. Gerrity, Chief Executive Officer	2022	500,000	1,175,000	30,720	1,705,720
	Transition Period	41,667	_	2,560	44,227
	2021	500,000	1,050,000	41,675	1,591,675
Brian J. Cree, President and Chief Operating					
Officer	2022	400,000	725,000	18,174	1,143,174
	Transition Period	33,333	_	1,515	34,848
	2021	400,000	650,000	14,513	1,064,513
David R. Macosko, Chief Financial Officer	2022	315,000	230,000	17,796	562,796
	Transition Period	26,250	_	1,483	27,733
	2021	315,000	230,000	11,106	556,106

For Messrs. Gerrity and Cree, the amounts in this column represent the annual bonuses payable pursuant to the Executive Employment Agreements (as defined above). For Mr. Macosko, the amount in this column represents the discretionary bonus to be paid to Mr. Macosko in 2023 in recognition of his contributions to the Company in 2022 and the discretionary bonus paid in 2022 in recognition of his contributions to the Company in 2021. The annual bonuses in respect of calendar year 2021 are reflected in the fiscal year ended November 30, 2021 and the annual bonuses in respect of calendar year 2022 are reflected in the fiscal year ended December 31, 2022. See "2022 Annual Bonuses."

2022 Bonuses

The Executive Employment Agreements provided Messrs. Gerrity and Cree with a guaranteed annual bonus for the calendar year ended December 31, 2022 of \$1,175,00 and \$725,000, respectively. The Executive Employment Agreements were terminated in connection with the Spin-Off. Messrs. Gerrity's and Cree's annual target bonuses became 100% and 85% of base salary, respectively.

The Company determined that, because of Mr. Macosko's contributions to the Company in the 2022 calendar year and his individual performance, Mr. Macosko should receive a bonus of \$230,000. Payment of such bonus was entirely in the Company's discretion.

Outstanding Equity Awards at Fiscal Year-End

The following table discloses the number and value of management incentive units ("MIUs") outstanding under the Vitesse Energy Management Incentive Plan and Vitesse Oil Management Incentive Plan as of December 31, 2022.

⁽²⁾ For Messrs. Gerrity, Cree and Macosko, the amounts in this column represent the value of certain leasehold costs paid by Vitesse under the Employee Participation Plan. See below under the heading "Other Transactions and Relationships with Related Persons" for more information about the Employee Participation Plan, which was terminated, and the interests thereunder repurchased, in November 2022. For Mr. Gerrity, amounts in this column also include the leasing costs of a company car. The Company ceased making such lease payment in November 2022.

		OPT	ION AWARDS		
NAME	GRANT DATE	NUMBER OF SECURITIES UNDERLYING UNEXERCISED OPTIONS (#) EXERCISABLE	NUMBER OF SECURITIES UNDERLYING UNEXERCISED OPTIONS (#) UNEXERCISABLE	OPTION EXERCISE PRICE (\$) ⁽³⁾	OPTION EXPIRATION DATE
Robert W. Gerrity					
Vitesse Energy MIUs (1)	05/15/2014	450,000	_	0.00	N/A
Vitesse Oil MIUs (1)	10/15/2013	450,000	_	0.00	N/A
Brian J. Cree					
Vitesse Energy MIUs (1)	5/15/2014	225,000	_	0.00	N/A
Vitesse Oil MIUs (1)	10/15/2013	225,000	_	0.00	N/A
David R. Macosko					
Vitesse Energy (1) MIUs (2)	6/1/2020	25,000	25,000	0.00	N/A

⁽¹⁾ Reflects information regarding Vitesse Energy MIUs and Vitesse Oil MIUs granted to our NEOs that were outstanding as of December 31, 2022. The Vitesse Energy MIUs represented membership interests in Vitesse Energy and the Vitesse Oil MIUs esented membership interests in Vitesse Oil. The Vitesse Energy MIUs and the Vitesse Oil MIUs were intended to constitute "profits interests" for federal income tax purposes. Despite the fact that neither the Vitesse Energy MIUs nor the Vitesse Oil MIUs required the payment of an exercise price, they were most similar economically to stock options. Accordingly, they were classified as "options" under the definition provided under applicable SEC rules and guidance. In connection with the Spin-Off, all of the Vitesse Energy MIUs held by each of Messrs. Gerrity and Cree were transferred to Vitesse Energy Finance as repayment for loans from Vitesse Energy Finance to each such NEO. In addition, all of the Vitesse Oil MIUs held by each of Messrs, Gerrity and Cree were canceled and ceased to exist in connection with the Spin-Off. For more information, see Part III, Item 13, Certain Relationships and Related Transactions and Director Independence

- (2) In connection with the Spin-Off in 2023, all of the vested Vitesse Energy MIUs held by Mr. Macosko were transferred to Vitesse in exchange for newly issued shares of Vitesse common stock.

 (3) Represents the deemed exercise prices of the Vitesse Energy MIUs and the Vitesse Oil MIUs pursuant to the terms of the limited liability company agreement of Vitesse Energy and Vitesse Oil, respectively.

Vitesse Energy Management Incentive Plan and Vitesse Oil Management Incentive Plan

The members of Vitesse Energy adopted the Vitesse Energy Management Incentive Plan (the "Vitesse Energy MIP") under which Vitesse Energy MIUs, which were intended to constitute "profits interests" for federal income tax purposes, were granted. The Vitesse Energy MIUs granted to the NEOs were generally subject to a four-year vesting period. All of the Vitesse Energy MIUs held by each of Messrs. Gerrity and Cree were fully vested as of December 31, 2022, and 50% of the Vitesse Energy MIUs held by Mr. Macosko were vested as of December 31, 2022. Vitesse Energy MIUs, whether vested or unvested, generally were subject to forfeiture for no consideration if a holder of Vitesse Energy MIUs defaults in such holder's obligation to make a capital contribution to Vitesse Energy and such default is not cured within a specified period of time or if such holder's employment is terminated for cause.

The members of Vitesse Oil adopted the Vitesse Oil Management Incentive Plan, (the "Vitesse Oil MIP") under which Vitesse Oil MIUs, which were intended to constitute "profits interests" for federal income tax purposes, were granted. The Vitesse Oil MIP and Vitesse Oil MIUs are substantially similar to the Vitesse Energy MIP and the Vitesse Energy MIUs.

The Vitesse Energy MIP and the Vitesse Oil MIP were terminated in connection with the Spin-Off and no MIUs remain outstanding.

Potential Payments Upon Termination

Separation Benefits in the Executive Employment Agreements

The Executive Employment Agreements provided that, upon a termination of either of Messrs. Gerrity's or Cree's employment for any reason, Messrs. Gerrity or Cree, as applicable, would be entitled to (1) payment of any base salary earned, accrued vacation time and accrued but unpaid business expense reimbursements (for expenses reimbursable pursuant to the Executive Employment Agreements) through the date of termination (the "Accrued Obligations") and (2) payment of any earned but unpaid annual bonus for the year completed prior to the year in which such termination occurs (the "Prior Year Bonus"). The Executive Employment Agreements also entitled each of Messrs. Gerrity and Cree to payment of any vested benefits to which they were entitled under any employee benefit plans and compensation arrangements in which they participated at the time of their termination (the "Benefit Obligation").

In the event of either of Messrs. Gerrity's or Cree's termination of employment by the Company without Cause, by Messrs. Gerrity or Cree for Good Reason or Messrs. Gerrity's or Cree's death or termination of employment as a result of their disability, in each case, while performing their duties set forth in the Executive Employment Agreements, in addition to the Accrued Obligations, Prior Year Bonus and Benefit Obligation, Messrs. Gerrity and Cree would receive the Current Year Pro-Rata Bonus, paid within 30 days of termination and, subject to the execution of a release in favor of the Company and its affiliates, and their

officers, directors, managers, employees and agents within 50 days following termination and nonrevocation thereafter, Messrs. Gerrity and Cree would also be entitled to the sum of their (1) base salary and (2) annual bonuses for the remainder of the initial term of the Executive Employment Agreements, which, prior to the termination of the Executive Employment Agreements, ended on December 31, 2023. As described above, while the Executive Employment Agreements were in effect on December 31, 2022, they have since been terminated.

Separation Benefits in the Employee Severance Plan

Employees of the Company, including the NEOs, are eligible to participate in the Employee Severance Plan. Pursuant to the Employee Severance Plan, and subject to the NEOs executing and not revoking an agreement and general release, the NEOs are entitled to a lump sum severance payment equal to one month of the NEO's gross monthly base salary ("Month of Base Bay") for each year of service to the Company provided the NEO's employment is terminated by Vitesse Management Company LLC or any successor thereto as the result of a job elimination, job discontinuation, office closing, reduction in force, business restructuring, or such other circumstances as the Company deems appropriate for the payment of severance (collectively, a "Termination of Employment"). The maximum amount that may be earned under the Employee Severance Plan is six (6) Months of Base Pay if the NEO's age plus years of service is less than sixty (60) and twelve (12) Months of Base Pay if the NEOs age plus years of service is greater than or equal to sixty (60). Notwithstanding the foregoing, the minimum severance payment the NEOs could receive pursuant to the Employee Severance Plan is two (2) Months of Base Pay. Additionally, the Company will fully subsidize COBRA continuation coverage for a period of two (2) months following an NEO's termination of employment or for a period of six (6) months if the NEO's age plus years of service to the Company is at least sixty (60) at the time of the Termination of Employment.

Separation Benefits in the RSU Agreements

As described above under "Historical Compensation Paid or Awarded Under Vitesse Energy Plans and Arrangements," Messrs. Gerrity, Cree and Macosko each received awards of time-vested restricted stock units in connection with the Spin-Off. Of Messrs. Gerrity's and Cree's restricted stock units, 1,500,000 and 363,000, respectively, were granted pursuant to the Form of RSU Award Agreement (Executive – Retirement), which provides that if either of Messrs. Gerrity or Cree voluntarily resigns (due to being retirement eligible), is terminated without cause, resigns for good reason, dies or is terminated due to disability, prior to a change in control or after the two-year anniversary of the change of control, subject to execution of and compliance with a release containing restrictive covenants, including non-competition restrictions, through the remainder of the vesting period, the restricted stock units will be settled in accordance with their original vesting schedule notwithstanding the termination of employment. If Messrs. Gerrity or Cree voluntarily resigns (due to being retirement eligible), is terminated without cause, resigns for good reason, dies or is terminated due to disability during the two-year period beginning on a change in control and ending on the two-year anniversary of the change in control, the restricted stock units will remain outstanding and vest according to the original vesting schedule, without the requirement to sign a release.

The remaining 150,000 and 363,000 restricted stock units of Messrs. Gerrity and Cree were granted pursuant to the Form of RSU Award Agreement (Executive – Three-Year Vesting), which provides that if Messrs. Gerrity or Cree is terminated without cause, resigns for good reason, dies or is terminated due to disability (each a "Qualifying Termination") during the two-year period beginning on a change in control and ending on the two-year anniversary of the change in control, the restricted stock units will vest and be settled in connection with such termination without the requirement to execute a release. If Messrs. Gerrity and Cree experiences a Qualifying Termination prior to a change in control or after the two-year anniversary of the change of control, subject to the execution of and compliance with a release containing restrictive covenants, including non-competition restrictions, through the remainder of the vesting period, the restricted stock units will vest and be settled in connection with such termination.

Mr. Macosko's restricted stock units were granted pursuant to the Form of RSU Award Agreement (Employee – Four-Year Vesting), which provides that if Mr. Macosko experiences a Qualifying Termination during the two-year period beginning on a change in control and ending on the two-year anniversary of the change in control, the restricted stock units will vest and be settled in connection with such termination. If Mr. Macosko experiences a termination of employment due to his death or disability that occurs either prior to a change in control or after the two-year anniversary of the change in control, subject to the execution of and compliance with a general release, the restricted stock units will vest in full.

Vitesse Energy, Inc. Long-Term Incentive Plan

Our Board approved a long-term incentive plan, that became effective upon the Spin-Off, which we refer to as the "VTS LTIP." The following summary describes the material terms of the VTS LTIP.

Participants. Any of our employees or consultants and any member of our Board, whether or not employed by us, is eligible to participate in the VTS LTIP. An eligible employee, consultant or director becomes a participant if he or she is selected to receive and receives a VTS LTIP award by the plan administrator.

Plan Administration. Our Board will administer the VTS LTIP with respect to awards made to members of our Board who are not our employees. The Compensation Committee, which we refer to as the "Committee," will administer the VTS LTIP with respect to awards made to our employees and consultants. The Committee may delegate to our Chief Executive Officer, our President or

Table of Contents

a Committee member, all or part of its authority and duties as to awards made to individuals who are not subject to Section 16 of the Exchange Act.

The plan administrator has the authority, among others, to select eligible persons to receive awards; determine the terms and conditions of, and all other matters relating to, awards; approve award agreements and the rules and regulations for the administration of the plan; construe and interpret the plan and award agreements; amend the terms of any award, including to accelerate vesting of any award; interpret, administer or reconcile inconsistencies in the plan; and make all other determinations as the plan administrator may deem necessary or advisable for the administration of the plan.

Aggregate Number of Plan Shares. The maximum aggregate number of shares of our common stock that may be issued or acquired and delivered (including in respect of the exercise of incentive stock options) under the VTS LTIP is 3,960,000, (which represents approximately 12% of our shares of common stock calculated on a fully diluted basis), with such shares subject to adjustment to reflect any extraordinary cash dividend, stock dividend, split or combination of our common stock. The total aggregate value of awards and cash compensation that may be issued or acquired and delivered to any non-employee director cannot exceed \$750,000 per fiscal year; provided, that, for any calendar year in which a non-employee member of the Board (i) first commences service on the Board, (ii) serves on a special committee of the Board, or (iii) serves as lead director or chairman of the Board, additional awards may be granted to such non-employee member of the Board in excess of such limit. If any award granted under the VTS LTIP is settled in cash, expires or is forfeited, exchanged, canceled, or otherwise terminated without the actual delivery of shares (awards of restricted stock will not be considered "delivered shares" for this purpose), will again be available for awards. Notwithstanding the foregoing, (i) the number of shares tendered or withheld in payment of any exercise or purchase price of an option or SAR or taxes relating to any award, (ii) shares that were subject to an option or an SAR but were not issued or delivered as a result of the net settlement or net exercise of such option or SAR and (iii) shares repurchased on the open market with the proceeds of an option's exercise price, will not, in each case, be available for awards. However, awards granted in substitution or exchange for awards previously granted by a company acquired by us or any subsidiary or with which we or any subsidiary combines, will not reduce the shares authorized for issuance under the VTS LTIP nor will any shares subject to such substitute a

Stock Option Awards. The exercise price of an option will be fixed by the plan administrator but cannot be less than the fair market value of our common stock on the date of grant. The options will be subject to such terms, including the exercise price and the conditions and timing of vesting, exercise and expiration, as may be determined by the plan administrator. The maximum period in which an option may be exercised cannot exceed ten years from the date of grant. The option price may be paid in cash (or cash equivalent) or by such other method as the plan administrator may permit in its sole discretion, including by exchanging shares of our common stock valued at the fair market value at the time the option is exercised and by means of a "net exercise" procedure effected by withholding the minimum number of shares otherwise deliverable in respect of an option that are needed to pay the exercise price and all applicable required withholding taxes. Options granted under the VTS LTIP may be either non-qualified options or incentive stock options.

Stock Appreciation Rights Awards. Stock appreciation rights, which we refer to as "SARs," entitle the holder, upon exercise, to receive an amount equal to the appreciation of the shares subject to such award between the grant date and the exercise date. The exercise price of a SAR will be fixed by the plan administrator but cannot be less than the fair market value of our common stock on the date of grant. The maximum period in which a SAR may be exercised cannot exceed ten years from the date of grant. SARs may be granted as standalone awards or in connection with a stock option. SARs granted in connection with a stock option will be subject to the same terms and conditions as the underlying stock option, including with respect to exercisability. SARs may be settled in cash, shares of our common stock or a combination of the two, as determined by the plan administrator in its discretion.

Restricted Stock Awards. Restricted stock awards are a grant of shares of our common stock, which may be forfeitable or restricted for a certain period of time. Holders of restricted stock awards will generally have all of the rights of a stockholder (including voting and dividend rights) prior to the time the shares of our common stock become non-forfeitable or transferable. The vesting of restricted stock awards may also be subject to the achievement of performance goals as determined by the plan administrator.

Restricted Stock Unit Awards. Restricted stock unit awards are contractual promises to deliver shares of our common stock in the future, which may be forfeitable for a certain period of time. The vesting of restricted stock unit awards may also be subject to the achievement of performance goals as determined by the plan administrator. The restricted stock unit awards may receive dividend equivalents on the shares of our common stock, which may be paid in cash or shares that may be forfeited if the underlying restricted stock unit awards are forfeited. The restricted stock unit awards may be settled in cash, shares of our common stock or a combination of the two, as determined by the plan administrator in its discretion.

Performance Awards. Performance awards include performance share awards and performance unit awards that are granted subject to vesting or payment, as applicable, based on the attainment of specified performance objectives prescribed by the plan

Table of Contents

administrator during a performance period. Once earned, a performance award may be settled in cash, shares of our common stock or a combination of the two, as determined by the plan administrator in its discretion. Performance share awards may receive dividend equivalents, however no such dividend equivalents may be paid before the underlying performance share awards are earned and vested.

Other Stock-Based Awards. The plan administrator is authorized to grant other stock-based awards in such amounts and subject to such terms and conditions as the plan administrator may determine.

Cash Awards. The plan administrator is authorized to grant cash awards on a free-standing basis or in connection with any other award in the amount and terms as the plan administrator may determine.

Substitute Awards. The plan administrator may grant awards in substitution or exchange for any other award granted under the VTS LTIP or under any other of our plans or plans of our affiliates.

Changes in Capitalization. In the event of certain changes to our capitalization that result in subdivision or consolidation of the shares of stock (e.g., by reclassification, stock split, reverse stock split, or the issuance of a distribution on Stock payable in stock) or any other corporate transaction that would be considered an equity restructuring, appropriate adjustments will be made by the Committee as to the number, kind, and price of shares subject to outstanding awards, the number and kind of shares available for issuance under the plan, and any limitations on the number of awards that may be granted to particular classes of eligible persons.

Term and Amendments. The VTS LTIP will have a term of ten years. Our Board may amend the plan or terminate it at any time, subject to shareholder approval of any amendment to materially increase the aggregate number of shares of common stock that may be issued or delivered under the plan; provided, that, the Board may not materially affect the rights of any participant without their prior written approval.

Director Compensation

Our independent directors were not appointed until 2023 in connection with the Spin-Off. As such, we did not award any compensation to our independent directors during 2022. Going forward, we believe that attracting and retaining qualified independent directors will be critical to the future value of our growth and governance. We also believe that the compensation package for our independent directors should require that a portion of the total compensation package be equity-based to align the interests of these directors with our stockholders.

Our Board adopted an independent director compensation program following the Spin-Off, which includes (i) an annual cash retainer payable quarterly of \$125,000 per year for each independent director other than Mr. O'Leary who will receive \$150,000 per year for serving as Lead Independent Director and (ii) an annual grant of Restricted Stock Units under the VTS LTIP with a value of \$125,000, with the initial grant being 8,333 RSUs vesting the day prior to the Company's 2024 Annual Meeting of Stockholders.

Compensation Committee Interlocks and Insider Participation

During the fiscal year ended December 31, 2022, Vitesse was not a standalone, publicly-traded company and did not have a compensation committee or any other committee serving a similar function. During the year ended December 31, 2022, Messrs. Cree, Gerrity, Friedman and Steinberg along with former director George Hutchinson participated in deliberations of Vitesse Energy's board of directors concerning executive officer compensation.

Item 12. Security Ownership of Certain Beneficial Owners and Management

Share Ownership Information for Directors and Officers

The following table shows the number of shares of Vitesse common stock beneficially owned by our current directors, named executive officers and directors and executive officers as a group as of February 1, 2023. Except as otherwise noted in the footnotes below, each person identified in the table below has sole voting and investment power with respect to the securities he or she holds. Except as otherwise noted in the footnotes below, the address of each director and executive officer shown in the table below is c/o Vitesse Energy, Inc., 9200 E. Mineral Ave., Suite 200, Centennial, CO 80112.

DIRECTORS AND EXECUTIVE OFFICERS	COMMON STOCK(1)	PERCENT OF CLASS
Linda Adamany(2)	7,533	*%
Brian J. Cree(3)	_	— %
Brian P. Friedman(4)	965,097	3.3 %
Robert W. Gerrity(3)	144,099	*0/0
David R. Macosko(3)	17,125	*0/0
Christopher I. Humber	_	— %
Cathleen M. Osborn	_	— %
Daniel O'Leary	_	— %
Randy Stein	_	— %
Joseph S. Steinberg(5)	2,592,754	9.1 %
All directors and executive officers as a group (10 persons)(6)	3,726,608	13.1 %

- * Less than 1% of the total shares of Vitesse common stock expected to be outstanding.
 - (1) Share totals are rounded to the nearest whole share.
 - (2) Ms. Adamany's beneficial ownership includes 1,744 shares of restricted stock as to which she has sole voting power but no investment power.
 - (3) Beneficial ownership totals of Messrs. Cree, Gerrity and Macosko do not include shares underlying time-vested restricted stock units that will not vest within 60 days after February 1, 2023. For more information concerning such restricted stock units, see Part III, Item 11 Executive Compensation, "Historical Compensation Paid or Awarded Under Vitesse Energy Plans and Arrangements." Mr. Gerrity's beneficial ownership is held directly by Gerrity Bakken, LLC, of which Mr. Gerrity is the sole member and has sole voting and dispositive power.
 - (4) Mr. Friedman's beneficial ownership includes (i) 152,622 shares underlying exercisable options; (ii) 4,365 shares held by the trustees of the Jefferies profit-sharing plan and employee stock ownership plan, as to which Mr. Friedman has shared voting power, but no investment power; and (iii) 142,314 shares deliverable upon settlement of restricted stock units to be settled by issuance of shares within 60 days after February 1, 2023.
 - (5) Mr. Steinberg's beneficial ownership includes (i) 2,580,165 shares over which he has sole voting and sole dispositive power, consisting of (a) 287,047 shares held directly, (b) 2,283,143 shares held by corporations wholly owned by Mr. Steinberg, family trusts or corporations wholly owned by family trusts, and (c) 9,975 shares held in a charitable trust and (ii) 12,589 shares held by Mr. Steinberg's spouse over which Mr. Steinberg may have been deemed to have shared voting and shared dispositive power.
 - (6) Includes Mr. Friedman's rights to acquire 152,622 shares underlying exercisable options and 142,314 shares deliverable upon settlement of restricted stock units within more than 60 days after February 1, 2023. Does not include shares underlying restricted stock units granted to Messrs. Cree, Friedman, Gerrity and Macosko that will not be settled within 60 days after February 1, 2023.

Certain Beneficial Owners

The following table shows all holders known to Vitesse that are beneficial owners of more than five percent of the outstanding shares of Vitesse common stock as of February 1, 2023. Except as otherwise noted in the footnotes below, each person or entity

identified in the table has sole voting and investment power with respect to the securities he, she or it holds.

NAME OF BENEFICIAL OWNER	COMMON STOCK	PERCENT OF CLASS
Joseph Steinberg	2,592,754 (1)	9.1%

(1) Mr. Steinberg's address is c/o Vitesse Energy, Inc., 9200 E. Mineral Avenue, Suite 200, Centennial, CO 80112. Mr. Steinberg's beneficial ownership includes (i) 2,580,165 shares over which he has sole voting and sole dispositive power, consisting of (a) 287,047 shares held directly, (b) 2,283,143 shares held by corporations wholly owned by Mr. Steinberg, family trusts or corporations wholly owned by family trusts, and (c) 9,975 shares held in a charitable trust and (ii) 12,589 shares held by Mr. Steinberg's spouse over which Mr. Steinberg may have been deemed to have shared voting and shared dispositive power.

Item 13. Certain Relationships and Related Transactions, and Director Independence

Agreements Related to the Spin-Off

Following the Spin-Off, we and Jefferies operate independently, and neither have any ownership interest in the other. In order to govern the ongoing relationships among us, the Jefferies Parties, Jefferies Capital Partners, 3B Energy, Gerrity Bakken and Messrs. Gerrity and Cree after the Spin-Off and to facilitate an orderly transition, we entered into a series of agreements to effect the Spin-Off, to provide a framework for the relationship among the parties after the separation and to provide for various rights and obligations following the Spin-Off, in each case, pursuant to which we and the Jefferies Parties agreed to indemnify each other against certain liabilities arising from our respective businesses. The following summarizes the terms of the material agreements.

Separation and Distribution Agreement

We entered into a Separation and Distribution Agreement on January 13, 2023 that sets forth our agreements with the Jefferies Parties, Jefferies Capital Partners, 3B Energy, Gerrity Bakken and Messrs. Gerrity and Cree regarding the principal actions taken in connection with the Spin-Off. It also sets forth other agreements that govern aspects of the parties' relationships.

Exchange of Information. We and Jefferies agreed to provide each other with information to comply with reporting, disclosure, filing or other requirements of any governmental authority, for use in judicial, regulatory, administrative, tax and other proceedings and to satisfy audit, accounting, claims defense, regulatory filings, litigation, tax and other similar requests. The parties also agreed to use commercially reasonable efforts to retain such information in accordance with Jefferies' policies as in effect on the Distribution Date or policies reasonably adopted by another party after the Distribution Date.

Releases. The parties provided for a full and complete release and discharge of all liabilities existing or arising from or based on facts existing before the Distribution Date, between or among each of us or any of our affiliates, 3B Energy, Gerrity Bakken and Messrs. Gerrity and Cree, and Jefferies Capital Partners, on the one hand, and the Jefferies Parties, on the other hand, except as set forth in the Separation and Distribution Agreement.

These releases do not extend to obligations or liabilities under any agreements governing the Pre-Spin-Off Transactions and the Tax Matters Agreement and the Vitesse Energy, Inc. Transitional Equity Award Adjustment Plan, among others.

Indemnification. We and Jefferies agreed to provide cross-indemnification provisions principally designed to place financial responsibility for the liabilities of our business with us and financial responsibility for obligations and liabilities of Jefferies' business (other than our business) with Jefferies.

Specifically, Vitesse and its subsidiaries agreed to indemnify, defend and hold harmless the Jefferies Parties and their respective affiliates, directors, officers, employees and agents, and each of the heirs, executors, successors and assigns of any of the foregoing (collectively, the "Jefferies Indemnified Parties"), from and against all expenses or losses incurred or suffered by one or more of the Jefferies Indemnified Parties in connection with, relating to, arising out of or due to any of the following items:

- any claim that the information included in our Registration Statement on Form 10, that was supplied by Vitesse, is or was false or misleading with respect to any material fact or omits or omitted to state any material fact required to be stated therein or necessary in order to make the statements therein, in light of the circumstances under which they were made, not misleading, regardless of whether the occurrence, action or other event giving rise to the applicable matter took place prior to or subsequent to the Distribution:
- the conduct of Vitesse and its subsidiaries on and after the Distribution;
- the businesses of Vitesse Energy and Vitesse Oil not being operated in the ordinary course prior to the Distribution as a result of any action or failure to act by (i) Vitesse or its subsidiaries, (ii) any person who served or is serving as a director, officer or employee of Vitesse or its subsidiaries after the Distribution, or (iii) any person whose employment and job responsibilities would have resulted in such person serving as a director, officer or employee of Vitesse or its

- subsidiaries after the Distribution had such person not retired or his employment been terminated voluntarily or involuntarily prior to the Distribution (the persons listed in clauses (ii) and (iii), the "Vitesse Persons"); or
- the breach by Vitesse or its subsidiaries of any covenant or agreement set forth in the Separation and Distribution Agreement or any agreement or instrument contemplated by such agreement (other than the Tax Matters Agreement).

Jefferies agreed to indemnify, defend and hold harmless Vitesse and its subsidiaries and their respective affiliates, directors, officers, employees and agents, and each of the heirs, executors, successors and assigns of any of the foregoing (collectively, the "SpinCo Indemnified Parties"), from and against all expenses or losses incurred or suffered by one or more of the SpinCo Indemnified Parties in connection with, relating to, arising out of or due to any of the following items:

- any claim that the information included in our Registration Statement on Form 10, that was supplied by Jefferies, is or was false or misleading with respect to any material fact or omits or omitted to state any material fact required to be stated therein or necessary in order to make the statements therein, in light of the circumstances under which they were made, not misleading, regardless of whether the occurrence, action or other event giving rise to the applicable matter took place prior to or subsequent to the Distribution;
- the businesses, assets and liabilities held by Jefferies at the time of the Distribution;
- the businesses of Vitesse Energy and Vitesse Oil not being operated in the ordinary course prior to the Distribution as a result of any action or failure to act by Jefferies or its subsidiaries or any person who served or is serving as a director, officer or employee of Jefferies or its subsidiaries prior to, on or after the Distribution, other than the Vitesse Persons: or
- the breach by Jefferies or its subsidiaries of any covenant or agreement set forth in the Separation and Distribution Agreement or any agreement or instrument contemplated by such agreement (other than the Tax Matters Agreement).

The Separation and Distribution Agreement also established procedures with respect to claims subject to indemnification and related matters.

This summary does not purport to be complete and you are encouraged to read the form of the Separation and Distribution Agreement, which is filed as an exhibit to this Annual Report on Form 10-K, for greater detail with respect to these provisions.

Tax Matters Agreement

We entered into a Tax Matters Agreement with Jefferies on January 13, 2023 that governs the respective rights, responsibilities and obligations of Jefferies and us after the Spin-Off with respect to all tax matters, including taxes arising in the ordinary course of business, and taxes, if any, incurred as a result of any failure of the Distribution (or certain related transactions) to qualify as tax-free for U.S. federal income tax purposes. The Tax Matters Agreement also sets forth the respective obligations of the parties with respect to the filing of tax returns, the administration of tax contests and assistance and cooperation on tax matters.

In general, the Tax Matters Agreement governs the rights and obligations that we and Jefferies have after the Distribution with respect to taxes. Under the Tax Matters Agreement, Jefferies is generally responsible for income taxes attributable to the portion of items of income, gain, loss, deduction and credit of Vitesse Energy and Vitesse Oil allocated by Vitesse Energy and Vitesse Oil to Jefferies (directly or through other entities) that are reported on partnership tax returns of Vitesse Energy or Vitesse Oil for tax periods ending on or before the Distribution. We are generally responsible for any such income taxes to the extent that such taxes arise on audit following the Distribution, for any income taxes attributable to tax items not reported on partnership tax returns for tax periods ending on or before the Distribution, and for all non-income taxes attributable to our business.

The Tax Matters Agreement further provides that:

- without duplication of our payment obligations described in the prior paragraph, we will generally indemnify Jefferies against (i) taxes allocated to us under the Tax Matters Agreement (as described above) and (ii) any liability or damage resulting from a breach by us or any of our affiliates of a covenant or representation made in the Tax Matters Agreement; and
- Jefferies will indemnify us against taxes for which Jefferies is responsible under the Tax Matters Agreement (as described above).

In addition to the indemnification obligations described above, the indemnifying party will generally be required to indemnify the indemnified party against any interest, penalties, additions to tax, losses, assessments, settlements or judgments arising out of or incident to the event giving rise to the indemnification obligation, along with costs incurred in any related contest or proceeding. Indemnification obligations of the parties under the Tax Matters Agreement are not subject to any cap.

Further, the Tax Matters Agreement generally prohibits us and our affiliates from taking certain actions that could cause the Spin-Off or other related transactions to fail to qualify for their intended tax treatment, including:

■ during the time period ending two years following the Distribution (or otherwise pursuant to a "plan" within the meaning of Section 355(e) of the Code), we may not cause or permit certain business combinations or transactions to occur;

- during the time period ending two years following the Distribution, we may not discontinue the active conduct of our business (within the meaning of Section 355(b)(2) of the Code):
- during the time period ending two years following the Distribution, issue shares of stock in a manner that could reasonably be expected to have adverse consequences under Section 355(e) of the Code;
- during the time period ending two years following the Distribution, we may not redeem or otherwise acquire any of our common stock, other than pursuant to certain open-market repurchases;
- during the time period ending two years following the Distribution, we may not amend our certificate of incorporation (or other organizational documents) or take any
 other action, whether through a stockholder vote or otherwise, affecting the voting rights of our common stock; and
- more generally, we may not take any action that could reasonably be expected to cause the Distribution, together with certain related transactions, to fail to qualify as tax-free transactions under Section 368(a)(1)(D) and Section 355 of the Code.

In the event that the Distribution, together with certain related transactions, fails to qualify for the intended tax treatment, in whole or in part, and Jefferies is subject to tax as a result of such failure, the Tax Matters Agreement will determine whether Jefferies must be indemnified for any such tax by us. As a general matter, under the terms of the Tax Matters Agreement, we are required to indemnify Jefferies for any tax-related losses in connection with the Distribution and certain related transactions, due to any action by us or any of our subsidiaries. Therefore, in the event that the Distribution, together with certain related transactions, fail to qualify for their intended tax treatment due to any action by us or any of our subsidiaries, we will generally be required to indemnify Jefferies for the resulting taxes.

This summary does not purport to be complete and you are encouraged to read the form of the Tax Matters Agreement, which is filed as an exhibit to this Annual Report on Form 10-K for greater detail with respect to these provisions.

Transitional Equity Award Adjustment Plan

The Vitesse Energy, Inc. Transitional Equity Award Adjustment Plan (the "Transitional Plan") generally provides for the treatment of those Jefferies outstanding compensatory equity awards that were adjusted into equity incentive awards denominated in shares of both our common stock and Jefferies common stock in connection with the Spin-Off. All adjusted awards are subject to generally the same vesting, exercisability, expiration, settlement and other material terms and conditions as applied to the applicable original Jefferies award immediately before the Spin-Off, except that equity awards relating to Vitesse are subject to accelerated vesting, exercisability and in some cases settlement in the event of a change in control of Vitesse.

Each Jefferies stock option that did not remain an option to purchase shares of only Jefferies common stock was converted into both a post-Spin-Off option to purchase shares of Jefferies common stock and an option to purchase shares of Vitesse common stock. The exercise price of such Jefferies stock option and the exercise price and number of shares subject to such Vitesse stock option was adjusted so that (i) the aggregate intrinsic value of such post-Spin-Off Jefferies stock option and Vitesse stock option immediately after the Spin-Off equaled the aggregate intrinsic value of the Jefferies stock option as measured immediately before the Spin-Off and (ii) the aggregate exercise price of the such post-Spin-Off Jefferies stock option and Vitesse stock option equaled the aggregate exercise price of the Jefferies stock option immediately before the Spin-Off, subject to rounding.

Each Jefferies restricted stock unit award and performance stock unit award (other than those that remained awards denominated in shares of only Jefferies stock, which includes the portion of any performance stock unit award that may be earned above the designated target level), including any additional stock units accrued as a result of dividend equivalents, was adjusted by the grant of a Vitesse restricted stock unit award and a Vitesse performance stock unit award, respectively. The number of Vitesse awards to be granted in respect of these Jefferies awards equaled the number of Vitesse shares that would have been distributed in the Spin-Off if the Jefferies award had been shares of outstanding Jefferies common stock at the effective time of the Spin-Off, subject to rounding.

A holder of a Jefferies restricted stock award received shares of our common stock in the Distribution, which shares are subject to the provisions of the Transitional Plan, including generally the same risk of forfeiture and other conditions as applied to the original Jefferies restricted stock award.

The new Vitesse equity awards issued as an adjustment to Jefferies equity awards were issued pursuant to the Transitional Plan. The Transitional Plan governs the terms and conditions of the new Vitesse awards issued as an adjustment to Jefferies awards at the effective time of the Spin-Off, but will not be used to make any grants following the Spin-Off.

Other Transactions and Relationships with Related Persons

Vitesse engaged Jefferies LLC, an affiliate of Jefferies, as a financial advisor with respect to the Spin-Off. Jefferies LLC provided Vitesse with financial and/or capital markets advice and assistance in connection with the Spin-Off, in exchange for a fee of \$3.0 million and reimbursement of the reasonable out-of-pocket expenses, including the reasonable fees and expenses of the outside counsel of Jefferies LLC, ancillary expenses and the fees and expenses of any other independent experts retained by Jefferies LLC with Vitesse's consent, but not to exceed \$50,000. Vitesse agreed to indemnify Jefferies LLC and its affiliates and

Table of Contents

representatives against certain liabilities arising out of or in connection with Jefferies LLC's services, or to contribute to payments such persons may be required to make in respect thereof.

Brian Friedman, a member of our Board, is an indirect limited partner of Jefferies Capital Partners and the President of Jefferies. Mr. Friedman beneficially owns approximately 3.3% of the issued and outstanding common stock of Vitesse as a result of the Spin-Off. In addition, as a result of the adjustment of Mr. Friedman's outstanding Jefferies compensatory equity awards, he received Vitesse stock options, Vitesse restricted stock units and Vitesse performance stock units that, assuming full exercise of the stock options (including portions that are not currently exercisable) and the settlement of all restricted stock units and performance stock units (the latter at the target level based on Jefferies performance). The equity awards currently represent an additional 1.6% of the issued and outstanding common stock of Vitesse. The intrinsic value of the Vitesse equity awards granted as an adjustment to Mr. Friedman's Jefferies equity awards at the effective time of the Distribution was approximately \$12.4 million as of January 13, 2023. However, all compensation expense relating to the adjustment to Jefferies equity awards by issuance of Vitesse equity awards was borne by Jefferies and not by Vitesse.

Bob Gerrity, who is our Chairman and our Chief Executive Officer, and Brian Cree, who is our President, collectively held 100% of the equity interests in 3B Energy. Pursuant to the Pre-Spin-Off Transactions, 3B Energy transferred all of its Vitesse Energy equity interests to Vitesse Energy Finance as repayment for prior loans from Vitesse Energy Finance to 3B Energy. As of December 1, 2022, the outstanding principal amount of such prior loans was \$11,370,926 (\$20,111,012 with accrued interest). In addition, each of Messrs. Gerrity and Cree transferred their Vitesse Energy MIUs to Vitesse Energy Finance as repayment for prior loans from Vitesse Energy Finance to each of Messrs. Gerrity and Cree. As of December 1, 2022, the outstanding principal amounts of such prior loans were \$6,666,667 and \$3,333,333, respectively (\$6,850,000 and \$3,425,000, respectively, with accrued interest). All such loans were deemed repaid in full in connection with the Spin-Off.

Mr. Gerrity holds 100% of the equity interests of Gerrity Bakken. As a result of the Pre-Spin-Off Transactions, Mr. Gerrity held less than 1% of the issued and outstanding common stock of Vitesse immediately prior to and immediately following the Distribution.

David Macosko, our Chief Financial Officer, held an aggregate of 50,000 Vitesse Energy MIUs. As a result of the transfer of Vitesse Energy to Vitesse and the series of distributions in the Pre-Spin-Off Transactions, Mr. Macosko held less than 1% of the issued and outstanding common stock of Vitesse immediately prior to the Distribution.

On July 1, 2016, Vitesse Management Company LLC ("Vitesse Management"), an indirect wholly owned subsidiary of Vitesse, entered into a services agreement with JETX Energy, LLC ("JETX"), an indirect majority owned subsidiary of Jefferies. Pursuant to this services agreement, Vitesse Management agreed to provide JETX certain administrative services and supervise, administer and manage the business affairs and operations of JETX and its subsidiaries for a service provider fee of \$0.2 million per month. The term of this services agreement extends for an unlimited amount of time, but is subject to termination by either Vitesse Management or JETX upon providing written consent or certain final exit events specified therein. During the years ended December 31, 2022 and 2021, Vitesse Energy received service provider fees of \$2.4 million and \$2.4 million, respectively, pursuant to the services agreement.

On July 1, 2016, Vitesse Energy adopted an Employee Participation Plan (as amended to date, the "Employee Participation Plan"). Pursuant to the Employee Participation Plan, Eligible Employees (as defined in the Employee Participation Plan) were invited to purchase and own working interests in new oil and gas wells in which Vitesse Energy decided to invest. Vitesse Energy terminated the Employee Participation Plan and repurchased working interests from EPP Participants (as defined in the Employee Participation Plan) for an aggregate of \$4,935,000 on November 30, 2022. Messrs. Gerrity, Cree and Macosko received \$1,187,609, \$783,452 and \$181,372, respectively, as consideration for the repurchase of the working interests that each received under the Employee Participation Plan.

Adam Cree, the son of Brian Cree, our President, is a non-executive employee of the Company. For the year ended December 31, 2022, Mr. Adam Cree earned \$235,000 in his capacity as a non-executive employee of the Company. In addition, Mr. Adam Cree received \$54,575 as consideration for the repurchase of the working interests he held under the Employee Participation Plan as described above. In connection with the Spin-Off, Mr. Cree received 40,000 RSUs pursuant to the Form of RSU Award Agreement (Employee – Four-Year Vesting).

Dane Roybal, the stepson of Bob Gerrity, our Chief Executive Officer, is a non-executive employee of the Company. For the year ended December 31, 2022, Mr. Roybal earned \$260,000 in his capacity as a non-executive employee of the Company. Mr. Roybal also held an aggregate of 50,000 Vitesse Energy MIUs. As a result of the transfer of Vitesse Energy to Vitesse and the series of distributions that occured in connection with the Pre-Spin-Off Transactions, Mr. Roybal received 17,125 shares of the outstanding common stock of Vitesse. In addition, Mr. Roybal received \$448,927 as consideration for the repurchase of the working interests he held under the Employee Participation Plan as described above. In connection with the Spin-Off, Mr. Roybal received 40,000 RSUs pursuant to the Form of RSU Award Agreement (Employee – Four-Year Vesting).

Table of Contents

Linda Adamany, Brian Friedman and Joseph Steinberg, who are members of our Board, also serve on the Jefferies Board and received shares of Vitesse in the Distribution. They may be required to recuse themselves from deliberations relating to these arrangements and other arrangements between us and Jefferies in the future, due to potential conflicts of interest.

Policy and Procedures Governing Related Person Transactions

Our Board adopted a written policy regarding the review, approval and ratification of transactions with related persons as set forth in our Audit Committee Charter and the Code of Business Conduct and Ethics.

This policy provides that our Audit Committee review each of Vitesse's transactions in which any "related person" had, has or will have a direct or indirect material interest. In general, "related persons" are our directors, director nominees, executive officers and shareholders beneficially owning more than 5% of our outstanding common stock and immediate family members or certain affiliated entities of any of the foregoing persons. We expect that our Audit Committee will approve or ratify only those transactions that are fair and reasonable to Vitesse and in Vitesse and its shareholders' best interests.

Anything that could present a conflict of interest for a director may also present a conflict of interest if it is related to a member of his or her immediate family. Because potential conflicts of interest may not always be clear cut, directors, individuals subject to Section 16 of the Exchange Act and executive officers will be expected to disclose any material transaction or relationship that involves, or may involve, a conflict of interest or potential conflict of interest with Vitesse promptly to the General Counsel, who will review the proposed transaction and determine whether it could be a related party transaction, in which case the General Counsel will report such transaction to Vitesse's Audit Committee for review.

Item 14. Principal Accounting Fees and Services

Deloitte & Touche LLP ("Deloitte"), Denver, Colorado, PCAOB ID. 34 has served as the Company's independent registered public accounting firm since 2021. The following is a summary of fees paid to Deloitte for audit, audit-related, tax and other services provided during the years ended December 31, 2022 and 2021:

Audit and Other Fees

	2022	2021
Audit Fees (1)	\$ 1,516,336	\$ 513,688
Audit Related Fees	_	
Tax Fees	_	- –
All Other Fees		
Total Fees	\$ 1,516,336	\$ 513,688

(1) Audit Fees consist of the aggregate fees billed for professional services rendered for audit procedures performed with regard to the Company's annual consolidated financial statements and, in 2022, reviews of the consolidated financial statements included in our Registration Statement on Form 10. The increase in fees from 2021 was due to Deloitte's audit and review procedures over the Registration Statement on Form 10.

The Vitesse Energy, LLC Board of Managers pre-approved 100% of the services described in the table set forth above. Among other duties, our Audit Committee is now responsible for the appointment, compensation, evaluation and oversight of the Company's independent registered public accounting firm and considering and pre-approving, as appropriate, all auditing and non-auditing services provided by the Company's outside auditor. The duties of the Audit Committee are described in the "Audit Committee Charter" that is posted on the Company's website at www.vitesse-vts.com under the heading "Investor Relations", the subheading "Governance" and the subheading "Governance Documents."

PART IV

Item 15. Exhibits, Financial Statement Schedules

(a)(1) and (a)(2) Financial Statements and Financial Statement Schedules

The consolidated financial statements are listed on the Index to Financial Statements to this report beginning on page F-1.

(a)(3) Exhibits.

Exhibit No.	Description	Reference
2.1*	Separation and Distribution Agreement, dated as of January 13, 2023, by and among Jefferies Financial Group Inc., Vitesse Energy Finance LLC, Vitesse Energy, Inc., and the other signatories listed therein	Incorporated by reference to Exhibit 2.1 to Form 8-K filed January 17, 2023, File No. 001-41546
3.1	Amended and Restated Certificate of Incorporation of Vitesse Energy, Inc.	Incorporated by reference to Exhibit 3.1 to Form 8-K filed January 17, 2023, File No. 001-41546
3.2	Amended and Restated Bylaws of Vitesse Energy, Inc.	Incorporated by reference to Exhibit 3.2 to Form 8-K filed January 17, 2023, File No. 001-41546
4.1	Description of Vitesse Energy, Inc.'s Common Stock	Filed herewith.
10.1	Tax Matters Agreement, dated as of January 13, 2023, between Jefferies Financial Group Inc. and Vitesse Energy, Inc.	Incorporated by reference to Exhibit 10.1 to Form 8-K filed January 17, 2023, File No. 001-41546
10.2*	Second Amended and Restated Credit Agreement, dated as of January 13, 2023, among Vitesse Energy, Inc., as borrower, Wells Fargo Bank, N.A., as administrative agent, and the lenders party thereto	Incorporated by reference to Exhibit 10.2 to Form 8-K filed January 17, 2023, File No. 001-41546
10.3†	Vitesse Energy, Inc. Long-Term Incentive Plan	Incorporated by reference to Exhibit 10.3 to Form 8-K filed January 17, 2023, File No. 001-41546
10.4†*	Vitesse Energy, Inc. Transitional Equity Award Adjustment Plan*	Incorporated by reference to Exhibit 10.4 to Form 8-K filed January 17, 2023, File No. 001-41546
10.5†*	Letter Agreement, dated as of January 13, 2023, by and among Vitesse Management Company LLC, Vitesse Energy, LLC, Vitesse Oil, LLC, Vitesse Energy, Inc. and Bob Gerrity	Incorporated by reference to Exhibit 10.5 to Form 8-K filed January 17, 2023, File No. 001-41546
10.6†*	Letter Agreement, dated as of January 13, 2023, by and among Vitesse Management Company LLC, Vitesse Energy, LLC, Vitesse Oil, LLC, Vitesse Energy, Inc. and Brian Cree	Incorporated by reference to Exhibit 10.6 to Form 8-K filed January 17, 2023, File No. 001-41546
10.7†	Form of RSU Award Agreement (Executive – Retirement)	Incorporated by reference to Exhibit 10.9 to the Registration Statement on Form 10, declared effective January 6, 2023, File No. 001-41546
10.8†	Form of RSU Agreement (Executive – Three Year Vesting)	Incorporated by reference to Exhibit 10.10 to the Registration Statement on Form 10, declared effective January 6, 2023, File No. 001-41546
10.9†	Form of RSU Agreement (Employee – Four Year Vesting)	Incorporated by reference to Exhibit 10.11 to the Registration Statement on Form 10, declared effective January 6, 2023, File No. 001-41546
10.10†	Form of RSU Agreement (Director)	Filed herewith.
21.1	<u>List of Subsidiaries</u>	Filed herewith.
23.1	Vitesse Energy, Inc. Consent of Deloitte & Touche LLP	Filed herewith.
23.2	Vitesse Energy, LLC Consent of Deloitte & Touche LLP	Filed herewith.
23.3	Consent of Cawley, Gillespie & Associates	Filed herewith.
	03	

	Certification of the Chief Executive Officer required by Rule 13a, 14(a) or Rule 15d-14(a)	Filed herewith.
	Certification of the Chief Financial Officer required by Rule 13a, 14(a) or Rule 15d-14(a)	Filed herewith.
	Certification of the Chief Executive Officer and Chief Financial Officer required by Rule 13a, 14(a) or Rule 15d-14(a)	Filed herewith.
99.1	Report of Cawley, Gillespie & Associates as of December 31, 2022	Filed herewith.

[†] Compensatory plan or arrangement.

Item 16. Form 10-K Summary

None.

^{*} Certain schedules and similar attachments have been omitted pursuant to Item 601(a)(5) of Regulation S-K. The registrant undertakes to furnish supplemental copies of any of the omitted schedules upon request by the Securities and Exchange Commission.

SIGNATURES

Pursuant to the requirements of Section 13 or 15(d) of the Securities Exchange Act of 1934, the registrant has duly caused this report to be signed on its behalf by the undersigned, thereunto duly authorized.

Vitesse	Energy,	Inc.
---------	---------	------

Date:	February 16, 2023	By:	/s/ Robert W. Gerrity

Name: Robert W. Gerrity

Title: Chairman, Chief Executive Officer

Pursuant to the requirements of the Securities Exchange Act of 1934, this report has been signed below by the following persons on behalf of the registrant and in the capacity and on the dates indicated:

Signature	Title	Date
/s/ Robert W. Gerrity	Chairman, Chief Executive Officer	February 16, 2023
Robert W. Gerrity	(Principal Executive Officer)	• /
/s/ David R. Macosko	Chief Financial Officer	February 16, 2023
David R. Macosko	(Principal Financial and Accounting Officer)	
/s/ Linda Adamany Linda Adamany	Director	February 16, 2023
/s/ Brian P. Friedman	Director	February 16, 2023
Brian P. Friedman		
/s/ Daniel O'Leary	Director	February 16, 2023
Daniel O'Leary		
/s/ Cathleen M. Osborn	Director	February 16, 2023
Cathleen M. Osborn		
/s/ Randy Stein	Director	February 16, 2023
Randy Stein		
/s/ Joseph S. Steinberg	Director	February 16, 2023
Joseph S. Steinberg		

VITESSE ENERGY, INC. INDEX TO FINANCIAL STATEMENTS

	Page
Vitesse Energy, Inc. Audited Financial Statement	
Report of Independent Registered Public Accounting Firm (PCAOB ID. 34)	F- <u>2</u>
Balance Sheet as of December 31, 2022	F- <u>3</u>
Notes to the Balance Sheet	F- <u>4</u>
Vitesse Energy, LLC Audited Consolidated Financial Statements	
Report of Independent Registered Public Accounting Firm (PCAOB ID. 34)	F- <u>5</u>
Consolidated Balance Sheets as of December 31, 2022, December 31, 2021 and November 30, 2021	F- <u>6</u>
Consolidated Statements of Operations for the Years Ended December 31, 2022, November 30, 2021, November 30, 2020 and the Month Ended December 31, 2021	F- <u>7</u>
Consolidated Statements of Members' Equity for the Years Ended December 31, 2022, November 30, 2021, November 30, 2020 and the Month Ended December	
31, 2021	F- <u>8</u>
Consolidated Statements of Cash Flows for the Years Ended December 31, 2022, November 30, 2021, November 30, 2020 and the Month Ended December 31, 2021	F- <u>9</u>
Notes to the Consolidated Financial Statements	F- <u>10</u>

REPORT OF INDEPENDENT REGISTERED PUBLIC ACCOUNTING FIRM

To the shareholders and the Board of Directors of Vitesse Energy, Inc.

Opinion on the Financial Statements

We have audited the accompanying balance sheet of Vitesse Energy, Inc. (the "Company") as of December 31, 2022, and the related notes (collectively referred to as the "financial statements"). In our opinion, the financial statements present fairly, in all material respects, the financial position of the Company as of December 31, 2022, in conformity with accounting principles generally accepted in the United States of America.

Basis for Opinion

These financial statements are the responsibility of the Company's management. Our responsibility is to express an opinion on the Company's financial statements based on our audit. We are a public accounting firm registered with the Public Company Accounting Oversight Board (United States) (PCAOB) and are required to be independent with respect to the Company in accordance with the U.S. federal securities laws and the applicable rules and regulations of the Securities and Exchange Commission and the

We conducted our audit in accordance with the standards of the PCAOB. Those standards require that we plan and perform the audit to obtain reasonable assurance about whether the financial statements are free of material misstatement, whether due to error or fraud. The Company is not required to have, nor were we engaged to perform, an audit of its internal control over financial reporting. As part of our audit, we are required to obtain an understanding of internal control over financial reporting but not for the purpose of expressing an opinion on the effectiveness of the Company's internal control over financial reporting. Accordingly, we express no such opinion.

Our audit included performing procedures to assess the risks of material misstatement of the financial statements, whether due to error or fraud, and performing procedures that respond to those risks. Such procedures included examining, on a test basis, evidence regarding the amounts and disclosures in the financial statements. Our audit also included evaluating the accounting principles used and significant estimates made by management, as well as evaluating the overall presentation of the financial statements. We believe that our audit provides a reasonable basis for our opinion.

/s/ Deloitte & Touche LLP

Denver, Colorado February 16, 2023

We have served as the Company's auditor since 2022.

VITESSE ENERGY, INC. Balance Sheet

	DECE	DECEMBER 31, 2022	
(in whole dollars)	-		
Assets			
Cash	\$	_	
Total Assets	\$	_	
Liabilities and Stockholders' Equity			
Liabilities	\$	_	
Total Liabilities	\$	_	
Commitments and Contingencies			
Stockholders' Equity			
Common stock, \$0.01 par value, 1,000 shares authorized; 1,000 shares issues and outstanding at December 31, 2022	\$	10	
Stock subscription receivable		(10)	
Total Stockholders' Equity	\$	_	
Total Liabilities and Stockholders' Equity	\$	_	

See notes to balance sheet

VITESSE ENERGY, INC. Notes to the Balance Sheet

Note 1-Background and Nature of Operations

Vitesse Energy, Inc. (the "Company" or "VTS") was incorporated as a corporation under the General Corporation Law of the State of Delaware on August 5, 2022. The Company was formed for the purpose of effecting a "spin-off" transaction by Jefferies Financial Group Inc. ("Jefferies" or "JFG"). Prior to the spin-off, the Company will acquire all of the issued and outstanding equity interests of Vitesse Energy, LLC ("Vitesse Energy") and Vitesse Oil, LLC, which together represent substantially all of those businesses or investments of Jefferies that acquire, develop, manage and monetize non-operated oil and natural gas working, royalty and mineral interests in the United States. Immediately prior to the completion of the spin-off, the Company will succeed to the operations of its predecessor, Vitesse Energy, and will become an independent, publicly traded company.

Note 2—Basis of Presentation and Accounting

The balance sheet is presented in accordance with accounting principles generally accepted in the United States of America ("GAAP"). Separate statements of operations, comprehensive income, changes in stockholder's equity, and cash flows have not been presented because there have been no operations since the Company was formed.

Use of Estimates

The preparation of financial statements in conformity with GAAP requires management to make estimates and assumptions that affect the reported amounts of assets and liabilities at the date of the balance sheet. Actual results could differ from those estimates.

Note 3-Stockholder's Equity

As of December 31, 2022, the Company had 1,000 issued and outstanding shares of common stock, which were held by Vitesse Energy Finance LLC, an affiliate of Jefferies.

Note 4—Subsequent Events

On January 13, 2023, JFG completed the legal and structural separation of the Vitesse Energy from JFG. To affect the separation, first, JFG and Jefferies Capital Partners ("JCP"), among others, undertook certain Pre-Spin-Off Transactions described below:

- Certain members of management of Vitesse Energy transferred all of their equity interest in Vitesse Energy to JFG as repayment for prior loans;
- JFG and other holders of Vitesse Energy's equity interests transferred all of their interest in Vitesse Energy to the Company in exchange for newly issued shares of the Company's common stock;
- Vitesse Oil, LLC ("VO") equity holders transferred their interests to the Company in exchange for newly issued shares of our common stock (the "VO Transaction");
- For accounting purposes the VO Transaction will be accounted for as an asset acquisition by the Company as VO and the Company are not under common control;
- Previous compensation agreements and compensation plans were eliminated and replaced with new compensation plans including the LTIP;
- The Company' entered into a Revolving Credit Facility, which amended and restated Vitesse Energy's Credit Facility, and used the proceeds to repay in full and terminate the VO Revolving Credit Facility and repay Vitesse Energy's Credit Facility. Borrowings under the Revolving Credit Facility were \$53 million as of January 13, 2023.

JFG then distributed all of our outstanding common stock held by JFG to JFG shareholders, and we became an independent, publicly traded company. Prior to completion of the Spin-Off, we entered into a Separation and Distribution Agreement and Tax Matters Agreement with JFG related to the Spin-Off.

REPORT OF INDEPENDENT REGISTERED PUBLIC ACCOUNTING FIRM

To the Board of Directors of Vitesse Energy, LLC

Opinion on the Financial Statements

We have audited the accompanying consolidated balance sheets of Vitesse Energy, LLC and subsidiaries (the "Company") as of December 31, 2022, December 31, 2021 and November 30, 2021, the related consolidated statements of operations, members' equity, and cash flows for the year ended December 31, 2022, the one-month period ended December 31, 2021, and for each of the two years in the period ended November 30, 2021, and the related notes (collectively referred to as the "financial statements"). In our opinion, the financial statements present fairly, in all material respects, the financial position of the Company as of December 31, 2022, December 31, 2021 and November 30, 2021, and the results of its operations and its cash flows for the year ended December 31, 2022, the one-month period ended December 31, 2021, and for each of the two years in the period ended November 30, 2021, in conformity with accounting principles generally accepted in the United States of America.

Basis for Opinion

These financial statements are the responsibility of the Company's management. Our responsibility is to express an opinion on the Company's financial statements based on our audits. We are a public accounting firm registered with the Public Company Accounting Oversight Board (United States) (PCAOB) and are required to be independent with respect to the Company in accordance with the U.S. federal securities laws and the applicable rules and regulations of the Securities and Exchange Commission and the PCAOB.

We conducted our audits in accordance with the standards of the PCAOB and in accordance with auditing standards generally accepted in the United States of America. Those standards require that we plan and perform the audit to obtain reasonable assurance about whether the financial statements are free of material misstatement, whether due to error or fraud. The Company is not required to have, nor were we engaged to perform, an audit of its internal control over financial reporting. As part of our audits, we are required to obtain an understanding of internal control over financial reporting but not for the purpose of expressing an opinion on the effectiveness of the Company's internal control over financial reporting. Accordingly, we express no such opinion.

Our audits included performing procedures to assess the risks of material misstatement of the financial statements, whether due to error or fraud, and performing procedures that respond to those risks. Such procedures included examining, on a test basis, evidence regarding the amounts and disclosures in the financial statements. Our audits also included evaluating the accounting principles used and significant estimates made by management, as well as evaluating the overall presentation of the financial statements. We believe that our audits provide a reasonable basis for our opinion.

/s/ Deloitte & Touche LLP

Denver, Colorado February 16, 2023

We have served as the Company's auditor since 2021.

VITESSE ENERGY, LLC Consolidated Balance Sheets

		NOVI	NOVEMBER 30,			
(in thousands except units)	2022		2021		2021	
Assets						
Current Assets						
Cash	\$	10,007	\$	5,356	S	2,80
Revenue receivable		41,393		30,629		31,959
Commodity derivatives (Note 6)		2,112		_		1,513
Prepaid expenses and other current assets		841		138		148
Total current assets		54,353		36,123		36,421
Oil and Gas Properties-Using the successful efforts method of accounting (Note 2)						
Proved oil and gas properties		985,751		893,920		890,788
Less accumulated DD&A and impairment		(382,974)		(319,675)		(314,292
Total oil and gas properties		602,777		574,245		576,490
Other Property and Equipment—Net		114		215		223
Other Assets						
Commodity derivatives (Note 6)		1,155		_		_
Other noncurrent assets		2,085		943		988
Total other assets		3,240		943		988
Total assets	\$	660,484	\$	611,526	\$	614,128
Liabilities, Redeemable Units, and Members' Equity						
Current Liabilities						
Accounts payable	\$	7,207	\$	7,940	\$	4,593
Accrued liabilities (Note 7)		25,849		15,610		18,617
Commodity derivatives (Note 6)		3,439		16,466		8,672
Other current liabilities		184		316		318
Total current liabilities		36,679		40,332		32,200
Long-term Liabilities						
Revolving credit facility (Note 5)		48,000		68,000		68,000
Unit-based compensation (Note 13)		_		10,980		8,352
Asset retirement obligations (Note 8)		6,823		6,156		6,132
Other noncurrent liabilities		_		194		221
Total liabilities		91,502		125,662		114,905
Commitments and contingencies (Note 12)						
Redeemable Management Incentive Units (Note 13)		4,559		5,790		4,83
Members' Equity-common units-450,000,000 units outstanding		564,423	,	480,074		494,392
Total liabilities, redeemable units, and members' equity	\$	660,484	\$	611,526	\$	614,128

VITESSE ENERGY, LLC Consolidated Statements of Operations

	FOR THE YEAR ENDED DECEMBER 31,	FOR THE MONTH ENDED DECEMBER 31,	FOR THE YEARS ENDED NOVEMBER 30,				
(In thousands, except per share data)	2022	2021	2021	2020			
Revenue							
Oil	\$ 242,467	\$ 15,241	\$ 151,838	\$ 91,542			
Natural gas	57,603	2,747	33,340	5,688			
Total revenue	300,070	17,988	185,178	97,230			
Operating Expenses							
Production expense	49,313	3,794	43,910	41,731			
Production taxes	24,092	1,340	14,535	9,173			
General and administrative	19,833	950	10,581	9,196			
Depletion, deprecation, amortization, and accretion	63,732	5,417	60,846	58,307			
Impairment of proved oil and gas properties (Note 2)	_	_	_	13,200			
Unit-based compensation (Note 13)	(10,766)	2,628	1,409	(544)			
Total operating expenses	146,204	14,129	131,281	131,063			
Operating Income (Loss)	153,866	3,859	53,897	(33,833)			
Other (Expense) Income							
Commodity derivative (loss) gain, net	(30,830)	(10,982)	(32,590)	29,633			
Interest expense	(4,153)	(237)	(3,207)	(4,679)			
Other income	20	1	14	22			
Total other (expense) income	(34,963)	(11,218)	(35,783)	24,976			
Net Income (Loss)	\$ 118,903	\$ (7,359)	\$ 18,114	\$ (8,857)			
Net income (loss) per common unit-basic and diluted	\$ 0.26	\$ (0.02)	\$ 0.04	\$ (0.02)			
Net income (loss) per non-founder MIUs classified as temporary equity-basic and diluted	\$ —	\$	\$	<u> </u>			

VITESSE ENERGY, LLC Consolidated Statements of Members' Equity

(in thousands)	MEMBER	RS' EQUITY
Balance—December 1, 2019	\$	497,632
Net loss		(8,857)
Fair market value MIU adjustment (Note 13)		1,033
Balance—November 30, 2020		489,808
Net income		18,114
Distribution to common unit holders		(12,000)
Fair market value MIU adjustment (Note 13)		(1,530)
Balance—November 30, 2021		494,392
Net loss		(7,359)
Distribution to common unit holders		(6,000)
Fair market value MIU adjustment (Note 13)		(959)
Balance—December 31, 2021		480,074
Net income		118,903
Distribution to common unit holders		(36,000)
Fair market value MIU adjustment (Note 13)		1,446
Balance—December 31, 2022	\$	564,423

VITESSE ENERGY, LLC

Consolidated Statements of Cash Flows

	FOR THE YEAR ENDED DECEMBER 31,		FOR THE MONTH ENDED DECEMBER 31,		FOR THE YEARS ENDED NOVEMBER 30,				
(in thousands)		2022	2021		2021			2020	
Cash Flows from Operating Activities									
Net income (loss)	\$	118,903	\$ (7,3	359)	\$	18,114	\$	(8,857)	
Adjustments to reconcile net income (loss) to net cash provided by operating activities:									
Depletion, depreciation, amortization, and accretion		63,732	5,	417		60,846		58,307	
Unrealized loss (gain) on derivative instruments		(16,294)	9,	307		18,687		(2,472)	
Unit-based compensation		(10,766)	2,	628		1,409		(544)	
Amortization of debt issuance costs		472		27		276		362	
Impairment of proved oil and gas properties		_		_		_		13,200	
Changes in operating assets and liabilities that provided (used) cash:									
Revenue receivable		(10,764)	1,	330		(15,959)		18,663	
Prepaid expenses and other current assets		(842)		11		1,921		(1,303)	
Accounts payable		(147)	•	569		(997)		(524)	
Accrued liabilities		2,739	4	193		2,700		(548)	
Other		8		(3)		(26)		25	
Net cash provided by Operating Activities		147,041	12,	520		86,971		76,309	
Cash Flows from Investing Activities									
Acquisition of oil and gas properties		(28,547)	(1	17)		(6,210)		(9,234)	
Development of oil and gas properties		(56,024)	(3,8	337)		(36,986)		(61,486)	
Purchase of property and equipment		(12)		(2)		(121)		(113)	
Other		_		_		_		25	
Net cash used in Investing Activities		(84,583)	(3,9	956)		(43,317)		(70,808)	
Cash Flows from Financing Activities									
Proceeds from revolving credit facility		16,000		_		1,000		10,000	
Repayments of revolving credit facility		(36,000)		_		(31,500)		(15,500)	
Distributions		(36,000)	(6,0	000)		(12,000)		_	
Debt issuance costs		(1,807)		(9)		(87)		(28)	
Net cash used in Financing Activities		(57,807)	(6,0	009)		(42,587)		(5,528)	
Net Increase (Decrease) in Cash		4,651	2,	555		1,067		(27)	
Cash—Beginning of year		5,356	2,	801		1,734		1,761	
Cash—End of year	\$	10,007	\$ 5,	356	\$	2,801	\$	1,734	
Supplemental Disclosure of Cash Flow Information—Cash paid for interest	\$	3,595	\$	182	\$	2,896	\$	4,376	
Supplemental Disclosure of Noncash Activity									
Oil and gas properties included in accounts payable and accrued liabilities	\$	21,266	\$ 14,3	352	\$	15,174	\$	15,690	
Asset retirement obligations capitalized to oil and gas properties		347		_		192		338	
Unit-based compensation liability transferred to redeemable management incentive units		481		_		636		655	

VITESSE ENERGY, LLC

Notes to the Consolidated Financial Statements

Note 1-Nature of Business

Vitesse Energy, LLC (the "Company"), a Delaware limited liability company, was formed on April 29, 2014 and is currently governed by the Second Amended and Restated Limited Liability Company Agreement of Vitesse Energy, LLC dated July 1, 2018, as amended by the First Amendment to the Second Amended and Restated Limited Liability Company Agreement of Vitesse Energy, LLC dated February 18, 2020. The membership interests in the Company are held approximately 97.5% by affiliates of Jefferies Financial Group ("JFG") and approximately 2.5% by 3B Energy, LLC ("3B"), an entity whose members are comprised of certain executives of the Company. On January 13, 2023, JFG completed a spin-off transaction ("Spin-Off") in which the Company was contributed to Vitesse Energy, Inc. ("VTS"), and the securities of VTS held by JFG or its affiliates were distributed pro rata to the shareholders of JFG and VTS became an independent, publicly traded entity.

The business purpose of the Company is to acquire, own, explore, develop, manage, produce, exploit, and dispose of oil and gas properties. The Company is focused on acquiring nonoperated working interest and royalty interest ownership primarily in the core of the Bakken and Three Forks formations in the Williston Basin of North Dakota and Montana. The Company also owns nonoperated interests in oil and gas properties in the Central Rockies, including the Denver-Julesburg Basin and the Powder River Basin.

Note 2—Significant Accounting Policies

Principles of Consolidation

The accompanying consolidated financial statements include the accounts of the Company and its subsidiaries, Vitesse Management Company LLC ("Vitesse Management") and Vitesse Oil, Inc. Intercompany balances and transactions have been eliminated in consolidation.

Segment and Geographic Information

The Company operates in a single reportable segment. The Company's chief operating decision maker is the Chief Executive Officer. All of the Company's operations are conducted in the continental United States.

Use of Estimates

The preparation of consolidated financial statements in conformity with accounting principles generally accepted in the United States ("GAAP") requires management to make estimates and assumptions that affect the reported amounts of assets and liabilities and disclosure of contingent assets and liabilities at the date of the financial statements and the reported amounts of revenue and expenses during the reporting period. Actual results could differ from those estimates.

Depletion, depreciation, and amortization ("DD&A") and the evaluation of proved oil and gas properties for impairment are determined using estimates of oil and gas reserves. There are numerous uncertainties in estimating the quantity of reserves and in projecting the future rates of production and timing of development expenditures, which includes lack of control over future development plans as a non-operator. Oil and gas reserve engineering is a subjective process of estimating underground accumulations of oil and gas that cannot be measured in an exact way. In addition, significant estimates include, but are not limited to, estimates relating to certain crude oil and natural gas revenues and expenses, fair value of assets acquired and liabilities assumed in business combinations, valuation of unit-based compensation, and valuation of commodity derivative instruments. Further, these estimates and other factors, including those outside of the Company's control, such as the impact of lower commodity prices, may have a significant adverse impact to the Company's business, financial condition, results of operations and cash flows.

Change in Fiscal Year End

On November 30, 2022, the Board of Managers approved a change in the Company's fiscal year end from November 30 to December 31. The Company's 2022 fiscal year began on January 1, 2022 and ended on December 31, 2022. As a result of this change, the Company has also presented financial statements as of and for the month ended December 31, 2021 ("Transition Period").

Cash and Cash Equivalents

The Company considers all investments with an original maturity of three months or less when purchased to be cash equivalents. As of the consolidated balance sheet date and periodically throughout the year, balances of cash exceeded the federally insured limit. As of December 31, 2022, December 31, 2021 and November 30, 2021 the Company held no cash equivalents.

Oil and Gas Properties

The Company follows the successful efforts method of accounting for oil and gas activities. Under this method of accounting, costs associated with the acquisition, drilling, and equipping of successful exploratory wells and costs of successful and

Table of Contents

unsuccessful development wells are capitalized and depleted, net of estimated salvage values, using the units-of-production method on the basis of a reasonable aggregation of properties within a common geological structural feature or stratigraphic condition, such as a reservoir or field. The Company's proved oil and gas reserve information was computed by applying the average first-day-of-the-month oil and gas price during the 12-month period ended on the balance sheet date. During the years ended December 31, 2022, November 30, 2021 and November 30, 2020 and the month ended December 31, 2021, the Company recorded depletion expense of \$63.3 million, \$60.4 million, \$58.0 million and \$5.4 million, respectively. The Company's depletion rate per BOE for the years ended December 31, 2022, November 30, 2021 and November 30, 2020 and the month ended December 31, 2021 was \$16.71, \$16.73, \$16.40 and \$16.97, respectively.

Exploration, geological and geophysical costs, delay rentals, and drilling costs of unsuccessful exploratory wells are charged to expense as incurred. The sale of a partial interest in a proved property is accounted for as a cost recovery, and no gain or loss is recognized as long as this treatment does not significantly affect the units-of-production amortization rate. A gain or loss is recognized for all other sales of proved properties.

Costs associated with unevaluated exploratory wells are excluded from the depletable base until the determination of proved reserves, at which time those costs are reclassified to proved oil and gas properties and subject to depletion. If it is determined that the exploratory well costs were not successful in establishing proved reserves, such costs are expensed at the time of such determination.

The Company reviews its oil and gas properties for impairment whenever events and circumstances indicate a decline in the recoverability of their carrying value. The Company estimates the expected future cash flows of its oil and gas properties and compares such cash flows to the carrying amount of the proved oil and gas properties to determine if the amount is recoverable. If the carrying amount exceeds the estimated undiscounted future cash flows, the Company will adjust its proved oil and gas properties to estimated fair value. The factors used to estimate fair value include estimates of reserves, future commodity prices adjusted for basis differentials, future production estimates, anticipated capital expenditures, and a discount rate commensurate with the risk associated with realizing the projected cash flows. The discount rate is a rate that management believes is representative of current market conditions and includes estimates for a risk premium and other operational risks. There were no proved oil and gas property impairments during the years ended December 31, 2022 and November 30, 2021 and the month ended December 31, 2021. Proved oil and gas property impairments during the year ended November 30, 2020 were \$13.2 million and were related to the Company's Wyoming properties.

Asset Retirement Obligations (AROs)

AROs relate to estimated plugging and abandonment costs of oil and gas properties, including facilities, and the reclamation of the Company's well locations. The Company records the fair value of an ARO in the period in which it is incurred. When the liability is initially recorded, the Company capitalizes an estimated cost by increasing the carrying amount of proved oil and gas properties. Over time, the liability is accreted each period toward an estimated future cost, and the capitalized cost is depleted. The Company uses the income valuation technique to estimate the fair value of AROs using the amounts and timing of expected future dismantlement costs, credit-adjusted risk-free rates, and the time value of money. For business combinations, the valuation utilizes a discount rate commensurate with what a market participant would use for AROs recorded. Revisions to the liability could occur due to changes in estimated abandonment costs or well economic lives or if federal or state regulators enact new requirements regarding the abandonment of wells. Adjustments to the liability are made as these estimates change. Upon settlement of the liability, the Company reports a gain or loss to the extent the actual costs differ from the recorded liability.

Unit-based Compensation

In 2020, the Company amended the Limited Liability Company Agreement (the "Company Agreement") which modified certain terms and conditions related to management incentive units ("MIUs") (see Note 13) and common units held by the founding members of management. The Company is accounting for MIUs granted to employees (which excludes the founding members of management) as liability instruments under accounting guidance related to share-based compensation, whereby vested awards are recognized as liabilities, with changes in the estimated value of the awards recorded in earnings, until the holders have borne the risk of unit ownership, at which point the liability associated with the employee MIUs is reclassified to temporary equity, and changes in the estimated value of the employee MIUs are recorded as an adjustment to members' equity.

Incentive compensation is also recognized for in-substance call options granted to the founding members of management which are classified as liabilities, recorded at estimated fair market value at each period end. Changes in the estimated fair value are recorded in earnings. As the Company is a private entity whose units are not traded, we consider the average volatility of comparable entities to develop an estimate of expected volatility for our awards of unit-based compensation which results in a reasonable estimate of fair value. Refer to Note 13 for further information regarding these awards.

Revenue Recognition

The Company's revenue is derived from the sale of its produced oil and natural gas from wells in which the Company has nonoperated revenue or royalty interests. The Company's oil and natural gas are produced and sold primarily in the core of the Williston Basin in North Dakota and Montana.

The sales of produced oil and natural gas are made under contracts that the operators of the wells have negotiated with customers, which typically include variable consideration based on monthly pricing tied to local indices and volumes delivered. Revenue is recorded at the point in time when control of the produced oil and natural gas transfers to the customer. Statements and payment may not be received via the operator of the wells for one to three months after the date the produced oil and natural gas is delivered, and, as a result, the amount of production delivered to the customer and the price that will be received for the sale of the product is estimated utilizing production reports, market indices, and estimated differentials. At the end of each month when the performance obligation is satisfied, the variable consideration can be reasonably estimated, and revenue due to the Company is recorded within revenue receivable in the accompanying consolidated balance sheet until payment is received. Differences between the estimated amounts and the actual amounts received from the sale of the produced oil and natural gas are recorded when known, which is generally when statements and payment are received. Such differences have historically been immaterial.

For the oil and natural gas produced from wells in which the Company has non-operated revenue or royalty interests, the Company recognizes revenue based on the details included in the statements received from the operator. Any gathering, transportation, production taxes, and other deductions included on the statements are recorded based on the information provided by the operator. The Company does not disclose the value of unsatisfied performance obligations as it applies the practical exemption which applies to variable consideration that is recognized as control of the product is transferred to the customer. Since each unit of product represents a separate performance obligation, future volumes are wholly unsatisfied, and disclosure of the transaction price allocated to remaining performance obligations is not required.

Concentrations of Credit Risk

For the years ended December 31, 2022, November 30, 2021 and November 30, 2020 and the month ended December 31, 2021, four, three, two and three operators accounted for 54 percent, 37 percent, 37 percent, 30 percent and 42 percent of oil and natural gas revenue, respectively. As of December 31, 2022, December 31, 2021 and November 30, 2021, four, three and four operators accounted for 65 percent, 42 percent and 52 percent, respectively, of oil and natural gas revenue receivable. The Company's oil and natural gas revenue receivable is generated from the sale of oil and natural gas by operators on its behalf. The Company monitors the financial condition of its operators.

Income Taxes

The Company is a limited liability company ("LLC"). Accordingly, no provision for income taxes has been recorded, as the income, deductions, expenses, and credits of the Company are reported on the income tax returns of the Company's members.

The Company accounts for uncertainty in income taxes in accordance with GAAP, which prescribe a comprehensive model for recognizing, measuring, presenting, and disclosing in the consolidated financial statements tax positions taken or expected to be taken in a tax return, including a decision on whether to file in a particular jurisdiction. Only tax positions that meet a more-likely- than-not recognition threshold at the effective date may be recognized or continue to be recognized. If taxing authorities were to disallow any tax positions taken by the Company, the additional income taxes, if any, would be imposed on the members rather than the Company, subject to IRS rules, which provide that adjustments resulting from IRS audit of the LLC will be assessed at the LLC level.

Deferred Finance Charges

Costs associated with the revolving credit facility are deferred and amortized to interest expense over the term of the related financing. The amount of deferred financing costs incurred, and the amortization of deferred financing costs, was immaterial for all periods presented.

Derivative Financial Instruments

The Company enters into derivative contracts to manage its exposure to oil and gas price volatility. Commodity derivative contracts may take the form of swaps, puts, calls, or collars. Cash settlements from the Company's commodity price risk management activities are recorded in the month the contracts mature. Any realized gains and losses on settled derivatives, as well as mark-to-market gains or losses, are aggregated and recorded to Commodity derivative (loss) gain, net on the consolidated statements of operations.

GAAP requires recognition of all derivative instruments on the consolidated balance sheets as either assets or liabilities measured at fair value. Subsequent changes in the derivatives' fair value are recognized currently in earnings unless specific hedge accounting criteria are met. Gains and losses on derivative hedging instruments must be recorded in either other comprehensive income or current earnings, depending on the nature and designation of the instrument. The Company has elected to not designate any derivative instruments as accounting hedges, and therefore marks all commodity derivative instruments to fair value and records changes in fair value in earnings. Amounts associated with deferred premiums on derivative instruments are recorded as a component of the derivatives' fair values (see Note 6).

New Accounting Pronouncements

In August 2018, the FASB issued ASU No. 2018-13, Disclosure Framework—Changes to Disclosure Requirements for Fair Value Measurement. ASU No. 2018-13 modifies the disclosure requirements on fair value measurements in Topic 820, Fair

Value Measurement. The Company adopted ASU 2018-13 on December 1, 2021. The guidance did not have a significant impact on the consolidated financial statements or notes accompanying the consolidated financial statements.

In June 2016, the Financial Accounting Standards Board ("FASB") issued ASU No. 2016-13, Financial Instruments—Credit Losses: Measurement of Credit Losses on Financial Instruments. The ASU includes changes to the accounting and measurement of financial assets, including the Company's accounts receivable, by requiring the Company to recognize an allowance for all expected credit related losses over the life of the financial asset at origination. This is different from the current practice, where an allowance is not recognized until the losses are considered probable. The new guidance will be effective for the Company's year ending December 31, 2023. Upon adoption, the ASU will be applied using a modified retrospective transition method to the beginning of the earliest period in which the new guidance is effective. Early adoption is permitted. The Company does not believe the new guidance will have a material impact on its consolidated financial statements and related disclosures.

Subsequent Events

On January 13, 2023, JFG completed the legal and structural separation of the Company from JFG. To affect the separation, first, JFG and Jefferies Capital Partners ("JCP"), among others, undertook certain Pre-Spin-Off Transactions described below:

- Certain members of management transferred all of their equity interest in the Company to JFG as repayment for prior loans;
- JFG and other holders of the Company's equity interests transferred all of their interest in the Company to Vitesse in exchange for newly issued shares of VTS common stock:
- Vitesse Oil, LLC ("VO") equity holders transferred their interests to VTS in exchange for newly issued shares of VTS common stock (the "VO Transaction");
- For accounting purposes, the VO Transaction will be accounted for as an asset acquisition by the Company as VO and the Company are not under common control;
- Previous compensation agreements and compensation plans were eliminated and replaced with new compensation plans including the LTIP;
- VTS entered into a Revolving Credit Facility, which amended and restated the Company's Credit Facility, and used the proceeds to repay in full and terminate the VO Revolving Credit Facility and repay the Company's Credit Facility. Borrowings under the Revolving Credit Facility were \$53 million as of January 13, 2023.

JFG then distributed all of the VTS outstanding common stock held by JFG to JFG shareholders, and VTS became an independent, publicly traded company. Prior to completion of the Spin-Off, we entered into a Separation and Distribution Agreement and Tax Matters Agreement with JFG related to the Spin-Off. Also in connection with the Spin-Off, the Company became a wholly owned subsidiary of a taxable entity (VTS). Therefore, the financial statements of VTS after the Spin-Off will reflect the effects of income taxes applied to the consolidated results of operations of the Company and VO, as well as reflect the basis differences between tax and financial accounting for our assets and liabilities. We anticipate establishing a deferred tax liability in the first quarter of 2023.

Note 3—Asset Acquisitions

During the years ended December 31, 2022, November 30, 2021 and November 30, 2020 and the month ended December 31, 2021, the Company purchased a number of proved oil and gas properties and proved leaseholds for an aggregate purchase price of \$28.5 million, \$6.2 million, \$9.2 million, and \$0.1 million, respectively. The transactions qualified as asset acquisitions; therefore, the oil and gas properties were recorded based on the fair value of the total consideration transferred on the acquisition dates, and transaction costs were capitalized as a component of the assets acquired. Transaction costs during the years ended December 31, 2022, November 30, 2021 and November 30, 2020 and the month ended December 31, 2021 were immaterial. The purpose of the acquisitions was to acquire proved developed and proved undeveloped oil and gas properties that were proximate and complementary to existing properties and leases for strategic purposes.

Note 4—Fair Value Measurements

Accounting standards require certain assets and liabilities be reported at fair value in the consolidated financial statements and provide a framework for establishing that fair value. The framework for determining fair value is based on a hierarchy that prioritizes the inputs and valuation techniques used to measure fair value.

Fair values determined by Level 1 inputs use quoted prices in active markets for identical assets or liabilities that the Company has the ability to access.

Fair values determined by Level 2 inputs use other inputs that are observable, either directly or indirectly. These Level 2 inputs include quoted prices for similar assets and liabilities in active markets and other inputs, such as interest rates, yield curves, and forward commodity price curves, that are observable at commonly quoted intervals.

Level 3 inputs are unobservable inputs, including inputs that are available in situations where there is little, if any, market activity for the related asset or liability. These Level 3 fair value measurements are based primarily on management's own estimates using pricing models, discounted cash flow methodologies, or similar techniques taking into account the characteristics of the asset or

liability. Significant Level 3 inputs include estimated future cash flows used in determining the fair value of purchased oil and gas properties.

In instances where inputs used to measure fair value fall into different levels in the above fair value hierarchy, fair value measurements in their entirety are categorized based on the lowest level input that is significant to the valuation. The Company's assessment of the significance of particular inputs to these fair value measurements requires judgment and considers factors specific to each asset or liability.

Recurring Fair Value Measurements

As of December 31, 2022, the Company's derivative financial instruments are composed of commodity swaps. The fair value of the swap agreements is determined under the income valuation technique using a discounted cash flow model. The fair values of options are determined under the income valuation technique using an option pricing model along with the stated amount of deferred premiums if applicable. The valuation models require a variety of inputs, including contractual terms, published forward commodity prices, volatilities for options, and discount rates, as appropriate. The Company's estimates of fair value of derivatives include consideration of the counterparty's creditworthiness, the Company's creditworthiness, and the time value of money. The consideration of these factors results in an estimated exit price for each derivative asset or liability under a marketplace participant's view. All of the significant inputs are observable, either directly or indirectly; therefore, the Company's commodity derivative instruments are included within Level 2 of the fair value hierarchy (see Note 6).

Nonrecurring Fair Value Measurements

Nonrecurring measurements include the fair value of impaired proved oil and gas properties. The Company determines the estimated fair value of the impaired proved oil and gas properties by using a discounted cash flow approach with unobservable Level 3 inputs (see Note 2) at the time of impairment. Significant inputs utilized in determining the fair value of its Wyoming proved oil and gas properties of \$26.9 million during the year ended November 30, 2020 included commodity futures prices adjusted for basis differentials, wellbore-only reserves, and a discount rate commensurate with the risk associated with realizing the projected cash flows of 10 percent.

The Company uses the income valuation technique to estimate the fair value of asset retirement obligations, at initial recognition, arising from the development of proved properties using the amounts and timing of expected future dismantlement costs and credit-adjusted risk-free rates. Accordingly, the fair value is based on unobservable inputs and, therefore, is included within Level 3 of the fair value hierarchy. The significant unobservable inputs include the gross cost of abandoning oil and gas wells; the economic lives of the properties; the inflation rate; and the credit-adjusted risk-free rate of the Company.

Financial Instruments Not Measured at Fair Value

The carrying amounts of the majority of the Company's financial instruments, namely cash, receivables, accounts payable, and accrued liabilities, approximate their fair values due to the short-term nature of these instruments. The Company's credit facility (see Note 5) has a recorded value that approximates fair market value, as it bears interest at a floating rate that approximates a current market rate. The fair values of derivative instruments are estimated based on market conditions in effect at the end of each reporting period.

Note 5—Credit Facility

In May 2015, the Company entered into a credit facility (the "Credit Facility") with a syndicate of banks (the "Lenders") led by Wells Fargo Bank, N.A. (the "Administrative Agent") with the Company as the borrower (the "Borrower"), which originally matured in May 2020. The Credit Facility has been subsequently amended, and the maturity date has been extended to April 2026. The most recent amendment was executed in April 2022 ("the April 2022 amendment"). The Credit Facility specifies an aggregate maximum credit amount equal to \$500.0 million and a maximum borrowing base, as determined by the Lenders. The determination of the borrowing base takes into consideration the estimated value of the Company's oil and gas properties in accordance with the Lenders' customary practices for oil and gas loans. The borrowing base is subject to scheduled redeterminations on a semiannual basis. The amount available for borrowing could be increased or decreased as a result of such redeterminations. Under certain circumstances, the Borrower and the Lenders shall each have the option to request one unscheduled borrowing base redetermination per fiscal year. As of December 31, 2022 and 2021, the Company's borrowing base was \$200.0 million with an elected commitment of \$170.0 million and \$140.0 million, respectively, of which \$48.0 million and \$68.0 million, respectively, was outstanding.

Prior to the April 2022 amendment, the Company had the option to request borrowings under either a eurodollar loan or an Alternative Base Rate loan. Eurodollar loans bear interest at the adjusted LIBOR plus an applicable margin ranging from 2.75 percent to 3.75 percent depending on the borrowing base utilization percentage. Alternative Base Rate loans bear interest at the higher of (a) the prime rate in effect on such day, (b) the federal funds effective rate in effect on such day plus 0.5 percent, or (c) the adjusted LIBOR for a one-month interest period on such day plus an applicable margin ranging from 1.75 percent to 2.75 percent depending on the borrowing base utilization percentage. With the April 2022 amendment, at the Company's option, borrowings under the Credit Facility bear interest at either an adjusted forward-looking term rate based on the Secured Overnight

Financing Rate ("SOFR") or an adjusted base rate ("Base Rate") (the highest of the Administrative Agent's prime rate, the Federal Funds rate plus 0.50% or the 30-day SOFR rate plus 1.0%), plus a spread ranging from 1.75% to 2.75% with respect to Base Rate borrowings and 2.75% to 3.75% with respect to SOFR borrowings, in each case based on the borrowing base utilization percentage. Interest is calculated and paid monthly in arrears. Additionally, the Company incurs an unused credit facility fee of 0.50 percent regardless of the borrowing base utilization percentage. As of December 31, 2022, the interest rate on the outstanding balance under the Credit Facility was 7.42 percent.

The Credit Facility includes customary terms and covenants that place limitations on certain types of activities, including the payment of dividends and distributions, and requires satisfaction of certain financial covenants, such as minimum leverage and current ratios. The Credit Facility also requires excess cash at any point in time over \$10.0 million to be repaid to the Borrowers (under certain defined conditions), subject to the terms in the Credit Facility. The Company was in compliance with all financial covenants of the Credit Facility at December 31, 2022, December 31, 2021 and November 30, 2021. The Credit Facility is guaranteed by the Company's subsidiaries and is collateralized with a minimum of 85 percent of the proved PV10 reserve value of the Company's oil and gas properties.

In addition, the Credit Facility places additional conditions on the ability of the founding members of management to put their common units back to the Company (see Note 13). These conditions include the establishment of maximum percentages of debt outstanding relative to the existing borrowing base and pro forma debt to earnings before interest, taxes, depletion, depreciation, amortization, and exploration expense ("EBITDAX") ratios, as defined in the Credit Facility, at the date of the permitted exercise.

Note 6—Derivative Instruments

The Company periodically enters into various commodity hedging instruments to mitigate a portion of the effect of oil and natural gas price fluctuations. The Company classifies the fair value amounts of commodity derivative assets and liabilities as current or noncurrent commodity derivative assets or current or noncurrent commodity derivative liabilities, whichever the case may be.

The following table summarizes the location and fair value amounts of commodity derivative instruments in the consolidated balance sheet as of December 31, 2022, as well as the gross recognized derivative assets, liabilities, and amounts offset in the consolidated balance sheet:

(in thousands)	GROSS RECOGNIZED FAIR VALUE ASSETS/ LIABILITIES	GROSS AMOUNTS OFFSET	NET RECOGNIZED FAIR VALUE ASSETS/ LIABILITIES
Commodity derivative assets:			
Current derivative assets	\$ 2,856	\$ (744)	\$ 2,112
Noncurrent derivative assets	1,721	(566)	1,155
Total	\$ 4,577	\$ (1,310)	\$ 3,267
Commodity derivative liabilities:			
	\$ 4,183	\$ (744)	\$ 3,439
Noncurrent derivative liabilities	566	(566)	_
Total	\$ 4,749	\$ (1,310)	\$ 3,439

The following table summarizes the location and fair value amounts of all commodity derivative instruments in the consolidated balance sheet as of December 31, 2021, as well as the gross recognized derivative assets, liabilities, and amounts offset in the consolidated balance sheet:

(in thousands)		ROSS RECOGNIZED AIR VALUE ASSETS/ LIABILITIES	GROSS AMOUNTS OFFSET	NET RECOGNIZED FAIR VALUE ASSETS/ LIABILITIES
Commodity derivative assets:				· ·
Current derivative assets	\$	224	\$ (224)	\$ —
Total	\$	224	\$ (224)	s —
Commodity derivative liabilities:	_			
Current derivative liabilities	\$	16,690	\$ (224)	\$ 16,466
Total	\$	16,690	\$ (224)	\$ 16,466

The following table summarizes the location and fair value amounts of all commodity derivative instruments in the consolidated balance sheet as of November 30, 2021, as well as the gross recognized derivative assets, liabilities, and amounts offset in the consolidated balance sheet:

FAIR VALU	E ASSETS/			FAIR VALUE	ASSETS/
\$	1,513	\$	_	\$	1,513
\$	1,513	\$		\$	1,513
\$	8,672	\$	_	\$	8,672
\$	8,672	\$		\$	8,672
	FAIR VALU	\$ 1,513 \$ 8,672	FAIR VALUE ASSETS/ GROSS AMOU	FAIR VALUE ASSETS/ LIABILITIES GROSS AMOUNTS OFFSET \$ 1,513 \$ — \$ 1,513 \$ — \$ 8,672 \$ —	FAIR VALUE ASSETS/ LIABILITIES GROSS AMOUNTS OFFSET FAIR VALUE LIABILI \$ 1,513 \$ — \$ \$ 1,513 \$ — \$ \$ 8,672 \$ — \$

As of December 31, 2022, the Company had the following crude oil swaps:

CONTRACT	ТҮРЕ	TERM	VOLUME HEDGED (Bbls)	INDEX	ROUNDED FIXED PRICE
1	Swap	January 2023 - November 2023	165,000	WTI-NYMEX	\$ 88
2	Swap	January 2023 - November 2023	165,000	WTI-NYMEX	86
3	Swap	January 2023 - November 2023	330,000	WTI-NYMEX	78
4	Swap	January 2023 - November 2023	330,000	WTI-NYMEX	70
5	Swap	January 2023 - November 2023	110,000	WTI-NYMEX	82
6	Swap	January 2023 - December 2023	180,000	WTI-NYMEX	75
7	Swap	December 2023 - November 2024	360,000	WTI-NYMEX	72
8	Swap	December 2023 - November 2024	180,000	WTI-NYMEX	79
9	Swap	December 2023 - November 2024	180,000	WTI-NYMEX	81
9	swap	December 2023 - November 2024	160,000	WII-NIIVIEA	

Due to the volatility of oil prices, the estimated fair values of the Company's commodity derivative instruments are subject to large fluctuations from period to period.

The counterparties in the Company's derivative instruments also participate in the Company's Credit Facility; accordingly, the Company is not required to post collateral, as the counterparties have the right of offset for any derivative liabilities, and the Credit Facility is secured by the Company's oil and gas assets. For further discussion related to the fair value of the Company's derivatives, see Note 4.

Note 7—Accrued Liabilities

Accrued liabilities at December 31, 2022, December 31, 2021 and November 30, 2021 are summarized as follows:

	DECEM	NOVEMBER 30,	
(in thousands)	2022	2021	2021
Accrued capital expenditures	\$ 15,500	\$ 8,000	\$ 11,500
Accrued lease operating expenses, net	2,740	2,391	1,270
Accrued compensation	3,524	2,935	2,714
Accrued derivative settlement	189	1,685	2,450
Other accrued liabilities	1,068	599	683
Accrued spin related expenditures	2,828	_	_
Total	\$ 25,849	\$ 15,610	\$ 18,617

Note 8—Asset Retirement Obligations

A rollforward of AROs for the years ended December 31, 2022 and November 30, 2021 and the month ended December 31, 2021 are presented below.

	DECEMBER 31,			NOVEMBER 30,		
(In thousands)		2022	2021	2021		
Balance—Beginning of period	\$	6,156	\$ 6,132	\$ 5,666		
Liabilities incurred		347	_	123		
Accretion expense		320	24	274		
Revisions		_	_	69		
Balance—End of year	\$	6,823	\$ 6,156	\$ 6,132		

Note 9—Related Party Transactions

3B acquired common units in the Company which were funded by two Initial Loans with related parties (see Note 13). As part of the funding of the Company, 3B entered into two different promissory notes with VE Holding LLC, an entity owned by JFG. The promissory notes allowed 3B to borrow up to \$7.875 million and \$3.5 million, initially accruing interest at 10.0 percent and 3.5 percent, respectively, and had maturity dates of May 7, 2021 (the "Initial Loans"). Initially, repayment of the \$3.5 million promissory note was fully guaranteed by one of the members of 3B. Each of the two Initial Loans are collateralized by all of the common units held by 3B. In 2021 the \$3.5 million promissory note was amended to remove the guarantee, change the interest rate to 10.0 percent and extend the maturity date to December 31, 2023. At the same time the \$7.875 million promissory note was amended to extend the maturity date to December 31, 2023. The Initial Loans between 3B and VE Holding LLC are held outside of the Company and are not a liability of the Company. During 2022, there were \$36.0 million of ratable distributions made to the common unit holders. The 3B distribution of \$0.9 million was used to pay down a pro rata portion of the outstanding interest on the Initial Loans.

In connection with the Company Agreement, in July 2018 certain executives entered into two separate promissory notes aggregating to \$0.0 million with VE Holding LLC (the "2018 Notes"), which are collateralized by the MIUs granted to the respective executive. The 2018 Notes accrue interest at 3.0 percent per annum payable annually on December 31 and mature the earlier of July 1, 2024, an MIU exchange, or an acceleration event (as defined). The 2018 Notes may be prepaid at any time but are subject to mandatory prepayment upon the issuance of any distributions from the Company related to the MIUs held by such executives. Additionally, the 2018 Notes were considered full recourse to each respective executive for a limited time, with such recourse reduced by one-third each December 31 through 2020. As the 2018 Notes are between VE Holding LLC and the executives, they do not represent liabilities of the Company.

The Company has entered into an amended and restated services agreement (the "Services Agreement") by and between the Company, Vitesse Management, and Vitesse Oil, LLC ("Vitesse Oil") on May 7, 2014. Vitesse Oil is an entity with management common to that of the Company. Per the Services Agreement, costs incurred by Vitesse Management was to be allocable between the Company and Vitesse Oil initially at 50 percent each and adjusted automatically each quarter, such that the Company's share of allocable costs shall be the greater of 50 percent or the quotient of the total contributed capital to the Company and Vitesse Oil by their respective members. As such, the

Company incurred 90 percent of the Vitesse Management costs for the years ended December 31, 2022, November 30, 2021, November 30, 2020 and the month ended December 31, 2021, respectively. The amount of costs reimbursed from Vitesse Oil to the Company for management services was \$1.1 million, \$1.1 million, \$1.0 million, and \$0.1 million for each of the years ended December 31, 2022, November 30, 2021, November 30, 2020 and the month ended December 31, 2021, respectively. The amount due to the Company from Vitesse Oil as of December 31, 2022, November 30, 2021, November 30, 2020 and the month ended December 31, 2021, respectively was immaterial.

On July 1, 2016, the Company entered into a separate services agreement between Vitesse Management and JETX Energy, LLC ("JETX"), formerly known as Juneau Energy, LLC, another entity owned by JFG with common management. Per this services agreement, Vitesse Management is to provide JETX certain administrative services and supervise, administer, and manage the business affairs and operations of JETX and its subsidiaries for a service provider fee of \$0.2 million per month. The term of this service agreement extends for an unlimited amount of time; however, it is subject to termination by either Vitesse Management or JETX if provided written consent following the first anniversary or a final exit event. During each of the years ended December 31, 2022, November 30, 2021, November 30, 2020, respectively, the Company recorded its net share of fees from JETX of approximately \$2.4 million and \$0.2 million for the month ended December 31, 2021, which is classified as a reduction to general and administrative expenses on the accompanying consolidated statements of operations.

On July 1, 2016, the Company implemented the Employee Participation Plan ("EPP") pursuant to which employees, consultants, or independent contractors of the Company may be invited to personally acquire a working interest in new oil and gas wells in which the Company elects to participate. The EPP was subsequently amended on January 1, 2018. The tranches are not to exceed a maximum of \$2.0 million of capital expenditures in the aggregate for each year. Participants in the EPP are required to fund their proportion of development costs and ongoing operating expenses of those specific wellbores. Compensation expense is measured by the allocable amount of the value of the assigned wellbore leasehold costs which has historically been immaterial.

In 2018, the Company authorized a \$2.0 million retention bonus, of which \$1.5 million is paid by funding participants' development and operating expenses under the EPP. Participants vest ratably in their interests in the underlying wells at December 31, 2018, 2019, and 2020 if still employed; thus, the Company recognized compensation expense of \$0.4 million in 2020 as the interests of the remaining participants vested or were deemed to vest.

On November 30, 2022, the Company repurchased the outstanding EPP working interest for \$4.9 million in accordance with the terms of the plan and terminated the EPP.

Note 10—Employment Agreements

The Company has executed employment agreements with two executives. The term of each agreement is through December 31, 2023, with an automatic renewal clause on a year-to-year basis. Both executives and Vitesse Management had the right to terminate the agreement effective December 31, 2022 if notice was given prior to December 31, 2021. Such notice was not given. Under the employment agreements, the executives have rights to minimum salaries and certain compensation agreements upon termination of employment, including executive base salary, accrued vacation pay earned, and unreimbursed expenses incurred up to the date of termination. In addition, for fiscal 2019 and thereafter, the executives qualify for defined minimum annual bonuses. Under the terms of the employment agreements, the executives also are subject to noncompetition and nonsolicitation agreements.

Also, as part of amendments to the respective employment agreements made in July 2018, the previously vested Founder MIUs (Note 13) were subjected to forfeiture if the executive were to terminate employment for any reason other than Good Reason (as defined). However, the forfeiture provision were reduced over time such that if the executive remained employed through December 31, 2020 the Founder MIUs are no longer subject to forfeiture.

Note 11—Leases

The Company is obligated under noncancelable leases primarily for facilities and equipment. Total expense under these operating leases was \$0.4 million, \$0.4 million and immaterial for the years ended December 31, 2022, November 30, 2021, November 30, 2020 and the month ended December 31, 2021, respectively.

Leases with an initial term of 12 months or less are not recorded on the consolidated balance sheets.

The Company's lease agreements do not provide an implicit borrowing rate; therefore, an internal incremental borrowing rate is determined based on information available at the lease commencement date for the purpose of determining the present value of lease payments. The right-of-use assets of \$0.2 million and \$0.5 million as of December 31, 2022 and 2021, respectively, are recorded within Other noncurrent assets on the consolidated balance sheets. The related lease obligations of \$0.2 million and \$0.5 million as of December 31, 2022 and 2021, respectively, are recorded within Other current liabilities and Other noncurrent liabilities on the consolidated balance sheets.

The Company entered into an agreement in December 2022 to lease office space in Greenwood Village, CO to be its future principal executive office space. The lessor is required to complete certain agreed upon tenant improvements and the lease is scheduled to commence when construction of the asset is completed in approximately October 2023

Note 12—Commitments and Contingencies

Litigation

From time to time, the Company may be involved in litigation relating to claims arising out of its operations in the normal course of business. As of the date of this report, management of the Company was unaware of any material legal proceedings against the Company. The Company maintains insurance to cover certain actions.

Note 13-Members' Equity and Unit-Based Compensation

The Company has two classes of membership units, with the following units authorized, issued, and outstanding as of December 31, 2022, December 31, 2021 and November 30, 2021:

	AUTHORIZED	ISSUED AND OUTSTANDING
Common units	450,000,000	450,000,000
Management incentive units	1,000,000	953,750

Common Units

Common units issued to date have been issued at \$1 per unit, with an aggregate capital commitment from all common members of \$450 million. There initially shall be five managers on the board of managers, with three managers designated by JFG (such designated managers are each a "Jefferies Manager") and two managers designated by 3B. For voting purposes, each manager is entitled to one vote, and the affirmative vote of a majority of the board of managers, including at least one Jefferies Manager, is required to ratify any significant decisions of the Company.

Certain executives of the Company, as a result of their ownership of 3B, were granted the right to put all of their common units back to the Company in exchange for their pro rata share of the oil and gas interests then owned by the Company beginning in May 2017 (the "Common Unit Exchange Option"). In connection with the Company Agreement, the terms of the Common Unit Exchange Option were modified, where it may only be exercised on January 1, 2021 or on the annual anniversary thereafter and subject to additional conditions. Such conditions include, but are not limited to, that the Company is not in the process of an initial public offering; common unit holders have either received distributions resulting in, or the fair value of the Company's net assets are such that the Company would achieve, a specified rate of return ("Flip Threshold"); and 3B reimburses the common unit holders for its pro rata share of liabilities in excess of cash balances at the time of exercise. Further, 3B must discharge any principal and interest outstanding related to the Initial Loans. As a result of the Common Unit Exchange Option resulting in the transfer of a portion of the oil and gas interests in proportion to 3B's percentage holding of the common units, the Common Unit Exchange Option is considered to be a transaction that does not occur at fair market value.

In addition to the Common Unit Exchange Option, in the event of termination of any or both of the executives that hold common units, the Company has the option to repurchase the common units held by 3B in exchange for cash (the "Common Unit Call Option"). The Common Unit Call Option would be executed at fair market value on the date of the transaction.

As a result of 3B's receipt of in-substance nonrecourse notes (the "Initial Loans") that are each collateralized by all of the common units held by 3B, for accounting purposes the Company has granted 3B an in-substance call option that is within the scope of accounting guidance related to share-based compensation (the "Common Unit Option Grant"), which was fully vested on the date of grant in 2014. Due to the nature and terms of the Common Unit Exchange Option described above, the Common Unit Option Grant is classified as a liability award, remeasured at fair market value at each reporting date with the change in fair market value recorded to earnings. As of December 31, 2022, the aggregate intrinsic value of the Common Unit Option Grant was de minimis, as the optionality was forfeited due to these executives agreeing to settle their common units in exchange for JFG forgiving the Initial Loans and any accrued interest upon completion of the Spin-Off on January 13, 2023.

Management Incentive Units

Management incentive units may be issued by the Company to eligible employees and/or consultants. All MIUs are nonvoting and provide the MIU holders the opportunity to participate in distributions after the common unit holders have received a return equal to the Flip Threshold (as defined). In connection with the Company Agreement, the terms and conditions of the MIUs were modified from the Company's original LLC agreement. Such modifications included, but were not limited to, a reset and change in the Flip Threshold, as well as changes to specific terms and conditions of MIU holder put rights and Company call rights.

MIUs have been granted to the founding members of management ("Founder MIUs") and certain other employees of the Company ("Non-Founder MIUs"). Holders of Non-Founder MIUs may put at least 25% percent of their vested MIUs to the Company for cash at estimated fair market value as of the date of the transaction, on or after January 1, 2022, subject to conditions that include, but are not limited to, continued employment and no pending initial public offering (the "Non-Founder MIU Put Option"). Holders of the Founder MIUs may put at least 10% percent of their vested MIUs to the Company on or after January 1, 2021 for either (1) cash at estimated fair market value as of the date of the transaction or (2) interests in the Company's oil and gas properties with a fair market value equal to the fair market value of the MIU as of the date of the transaction, subject to conditions that include, but are not limited to, the Company is not in the process of an initial public offering; common unit holders have either received distributions resulting in, or the fair value of the Company's net assets are such that the common unit holders would achieve the Flip Threshold, and the 2018 Notes have been repaid or are to be repaid out of proceeds from the exercise of the put option (the "Founder MIU Put Option"). In addition, the Company has the right to repurchase Founder MIUs and Non-Founder MIUs at fair market value upon the termination of employment for any reason (the "MIU Call Option"). With respect to the Flip Threshold, as of April 2018 management determined that the achievement of the Flip Threshold was probable.

MIUs are subject to vesting requirements and forfeiture provisions specific to the Founder MIUs and Non-Founder MIUs, as outlined in the Company Agreement, employment agreement, grant letters, and other supporting MIU documentation. All unvested MIUs vest upon a final exit event (as defined), and are cancelled in the event of termination of the grantee. In the event of termination for Cause (as defined) all vested MIUs are forfeited for no consideration.

The Company accounts for Non-Founder MIUs as liability-based awards until the respective holder has borne the risk of unit ownership, at which point the value of the liability is reclassified outside of permanent equity. While the awards are classified as liabilities, compensation expense is recorded through the vesting period, and changes in the estimated fair market value of the liability, are recorded in earnings. Once reclassified outside of permanent equity increases in the estimated fair market value of the award are recorded through members' equity. During the years ended December 31, 2022, November 30, 2021 and November 30, 2020 and the month ended December 31, 2021, the Company recorded an increase of \$1.5 million, a reduction of \$1.5 million, an increase of \$1.0 million and an reduction of \$1.0 million respectively, through members' equity to adjust the Non-Founder MIUs to fair market value.

A summary of the Company's activity related to Non-Founder MIUs for the years ended the years ended December 31, 2022, November 30, 2021 and November 30, 2020 and the month ended December 31, 2021, is presented below:

	FOR THE YEAR ENDED DECEMBER 31,	FOR THE MONTH ENDED DECEMBER 31,	FOR THE YEARS ENI	DED NOVEMBER 30,
	2022	2021	2021	2020
Nonvested at period end	28,750	45,000	45,000	82,500
Granted during the period	_	_	_	50,000
Vested during the period	16,250	_	37,500	50,000
Forfeited during the period	_	_	_	_
Fair value of MIUs vested during the period	\$0.2 million	\$ —	\$ 0.7 million	\$ 0.7 million

As of December 31, 2022, there was no unrecognized compensation cost related to nonvested unit-based compensation arrangements.

As a result of each of the management founders' receipt of an in-substance nonrecourse note (the "2018 Notes") that are each collateralized by all of Founder MIUs held by the respective executive, for accounting purposes the Company has granted each of the management founders an in-substance call option that is within the scope of accounting guidance related to share-based compensation (the "Founder MIU Option Grant"). Due to the nature and terms of the Founder MIU Put Option described above, the Founder MIU Option Grant is classified as a liability award, remeasured at fair market value at each reporting date with the change in fair market value recorded to earnings.

Total compensation cost (income) recognized in the consolidated statements of operations within Unit-based compensation for the years ended the years ended December 31, 2022, November 30, 2021 and November 30, 2020 and the month ended December 31, 2021 is as follows:

	FOR THE ENDED DE	CEMBER	 THE MONTH DECEMBER 31,	FOR	THE YEARS EN	DED NO	OVEMBER 30,
(in thousands)	202	2	2021		2021		2020
Common Unit Option Grant	\$	(2,089)	\$ 383	\$	(569)	\$	(1,308)
Founder MIU Option Grant		(8,680)	2,170		1,625		700
Non-Founder MIUs		3	75		353		64
Total	\$	(10,766)	\$ 2,628	\$	1,409	\$	(544)

As of December 31, 2022, the intrinsic value of the Founder MIU Option Grant and the Common Unit Option Grant, was determined to be de minimis given the limited amount of time until the instruments were settled and prevailing economic factors. The Option Grants were forfeited on January 13, 2023 with these executives agreeing to settle their common units and Founder MIUs in exchange of JFG forgiving the 2018 Notes and the Initial Notes and any accrued interest. The December 31, 2022 liability and the factors considered in valuing the liability at December 31, 2022 are excluded from the following tables due to the immaterial nature of these items. The liability recorded in the consolidated balance sheets within Unit-based compensation as of December 31, 2021 and November 30, 2021 is as follows:

	DECEMBER 31	NO	OVEMBER 30,
thousands)	2021		2021
Common Unit Option Grant	\$ 2,	90 \$	1,706
Founder MIU Option Grant	8,	79	6,510
Non-Founder MIUs		11	136
Total	\$ 10,	80 \$	8,352

Measurement of unit-based compensation

The Company records the Non-founder MIUs, Founder MIU Option Grant, and Common Unit Option Grant at fair value at the date of grant and at each balance sheet date, which results in compensation cost being measured at fair value. As noted above, vested Non-founder MIUs, where the respective holder has borne the risk of ownership, are recorded within temporary equity, with changes in fair value recorded within members' equity.

The fair value of each of the Founder MIU Option Grant and the Common Unit Option Grant (collectively "the Options") are estimated using a Black Scholes Model that uses the assumptions noted in the following tables. As the Company doesn't have publicly-traded equity we incorporated data from a group of publicly-traded peer companies when estimating fair value, and because when estimating fair value management incorporates ranges of assumptions for inputs, those ranges are disclosed. Expected volatilities are based on the historical volatility of our identified peer group of companies. The expected term of the Options is determined based on the Time to Exit/Liquidity Event. The risk-free rate for periods within the expected life of the option is interpolated from the US constant maturity treasury rate, for a term corresponding to the expected term.

	DECEMBER 31,	NOVEMBER 30,	
Founder MIU Option Grant	2021	2021	2020
Expected volatility	105% - 140%	125% - 170%	130% - 145%
Weighted-average volatility	140%	150%	137.5%
Expected dividends/distributions	0%	0%	0%
Expected term (in years)	0.5	1	2
Risk-free rate	0.69%	0.24%	0.16%

	DECEMBER 31,	NOV	EMBER 30,
Common Unit Option Grant	2021	2021	2020
Expected volatility	55%	50%	60% - 65%
Weighted-average volatility	50%	50%	62.5%
Expected dividends/distributions	0%	0%	0%
Expected term (in years)	0.5	1	2
Risk-free rate	0.69%	0.24%	0.16%

Distributions

Distributions of funds associated with common units follow a prescribed framework, which is outlined in detail in the Company Agreement. In general, distributions are first allocated to those unitholders based on their allocable share, as defined in the Company Agreement. Each unitholder will then receive a distribution in accordance with the tiered waterfall, as defined in the Company Agreement. The Company made \$36.0 million, \$12.0 million, \$0.0 million and \$6.0 million of distributions on common units during the years ended December 31, 2022, November 30, 2021, November 30, 2020 and the month ended December 31, 2021, respectively.

Earnings Per Unit

We have two classes of equity in the form of common units and MIUs that are vested and where the holder has borne the risks and rewards of ownership at which point the MIU is reclassified from liabilities to outside of permanent equity. Both common units and temporary equity classified MIUs are considered common units, and distributions are made in accordance with the Company Agreement. As such, we present earnings per unit ("EPU") for both classes of equity. In calculating EPU we apply the two-class method. Under the two-class method net income (loss) attributable to common units is allocated to common units and other participating securities in proportion to the claim on earnings of each participating security after giving effect to distributions declared during the period, if any. The following table sets forth the computation of basic and diluted net income (loss) per unit:

	FOR THE YEAR ENDED FOR THE MONTH DECEMBER 31, ENDED DECEMBER 31,		FOR THE YEARS EN	DED NOVEMBER 30,	
	2022	2021	2021	2020	
Common Units					
Net income (loss)	118,903	(7,359)	18,114	(8,857)	
less: income allocable to participating securities					
In-substance options on common units (Common Unit Option Grant)	(3,006)	_	(458)	_	
In-substance options on Founder MIUs (Founder MIU Option Grant)	_	_	_	_	
Non-Founder MIUs classified as temporary equity	_	_	_	_	
Non-Founder MIUs classified as liabilities	_	_	_	_	
Net income (loss) attributable to common unitholders	115,897	(7,359)	17,656	(8,857)	
Weighted Average Common Units Outstanding (in 000s)	450,000	450,000	450,000	450,000	
less: Common Units accounted for as in-substance options	(11,375)	(11,375)	(11,375)	(11,375)	
Weighted Average Common Units Outstanding (in 000s)	438,625	438,625	438,625	438,625	
Basic and Diluted EPU	\$ 0.26	\$ (0.02)	\$ 0.04	\$ (0.02)	
Temporary Equity Classified MIUs					
Income allocable to Non-Founder MIUs classified as temporary equity	\$ —	\$	\$ —	\$ —	
MIUs classified in temporary equity (in 000s)	250	234	234	196	
Basic and Diluted EPU	\$ —	\$	\$ —	\$ —	

Supplemental Oil and Gas Information (Unaudited)

Oil and Natural Gas Exploration and Production Activities

Oil and natural gas sales reflect the market prices of net production sold or transferred with appropriate adjustments for any contractual provisions. Production expenses include lifting costs incurred to operate and maintain productive wells and related equipment including such costs as operating labor, repairs and maintenance, materials, supplies and fuel consumed. Production taxes include ad valorem and severance taxes. Depletion of crude oil and natural gas properties relates to capitalized costs incurred in acquisition, exploration, and development activities. Results of operations do not include interest expense and general corporate amounts. The results of operations for the Company's crude oil and natural gas production activities are provided in the Company's related consolidated statements of operations. Capitalized costs relating the Company's oil and natural gas producing activities as of December 31, 2022, December 31, 2021 and November 30, 2021 are provided in the Company's consolidated balance sheets.

Costs Incurred

The costs incurred in crude oil and natural gas acquisition, exploration and development activities are highlighted in the table below.

	THE YEAR D DECEMBER 31,	R THE MONTH ED DECEMBER 31,	FOR	THE YEARS EN	DED N	OVEMBER 30,
(In thousands)	 2022	2021		2021		2020
Costs Incurred for the Year:						
Proved Property Acquisition and Other	\$ 28,547	\$ 117	\$	6,210	\$	9,234
Development	63,284	3,015		36,769		36,859
Total	\$ 91,831	\$ 3,132	\$	42,979	\$	46,093

Oil and Natural Gas Reserve Data

The following tables present the Company's net proved crude oil and natural gas reserves as prepared by Cawley, and include changes as estimated by the Company's engineering staff. The Company emphasizes that reserves are approximations and are expected to change as additional information becomes available. Reservoir engineering is a subjective process of estimating underground accumulations of crude oil and natural gas that cannot be measured in an exact way, and the accuracy of any reserve estimate is a function of the quality of available data and of engineering and geological interpretation and judgment.

	NATURAL GAS (MMcf)	OIL (MBbl)	MBoe
Proved Developed and Undeveloped Reserves at November 30, 2019	87,324	41,271	55,825
Revisions of Previous Estimates	(5,723)	(8,094)	(9,048)
Extensions, Discoveries and Other Additions	2,199	729	1,096
Acquisition of Reserves	6,638	1,799	2,905
Production	(5,609)	(2,599)	(3,534)
Proved Developed and Undeveloped Reserves at November 30, 2020	84,829	33,106	47,244
Revisions of Previous Estimates	(4,181)	(2,998)	(3,695)
Extensions, Discoveries and Other Additions	2,648	899	1,340
Acquisition of Reserves	1,793	959	1,258
Production	(7,065)	(2,436)	(3,614)
Proved Developed and Undeveloped Reserves at November 30, 2021	78,024	29,530	42,534
Revisions of Previous Estimates	231	80	119
Extensions, Discoveries and Other Additions	_	_	_
Acquisition of Reserves	8	7	8
Production	(582)	(220)	(317)
Proved Developed and Undeveloped Reserves at December 31, 2021	77,681	29,397	42,344
Revisions of Previous Estimates	1,959	(100)	226
Extensions, Discoveries and Other Additions	2,561	1,419	1,846
Acquisition of Reserves	5,187	2,304	3,168
Production	(7,274)	(2,575)	(3,787)
Proved Developed and Undeveloped Reserves at December 31, 2022	80,114	30,445	43,797

	NATURAL GAS (MMcf)	OIL (MBbl)	MBoe
Proved Developed Reserves:			
November 30, 2019	39,059	18,928	25,438
November 30, 2020	47,418	17,841	25,744
November 30, 2021	58,437	17,764	27,504
December 31, 2021	58,058	17,612	27,288
December 31, 2022	58,897	17,290	27,106
Proved Undeveloped Reserves:			
November 30, 2019	48,264	22,342	30,386
November 30, 2020	37,410	15,265	21,500
November 30, 2021	19,586	11,765	15,030
December 31, 2021	19,623	11,785	15,055
December 31, 2022	21,217	13,155	16,691

Proved reserves are estimated quantities of crude oil and natural gas, which geological and engineering data indicate with reasonable certainty to be recoverable in future years from known reservoirs under existing economic and operating conditions. Proved developed reserves are proved reserves that can be expected to be recovered through existing wells with existing equipment and operating methods. Proved undeveloped reserves are included for reserves for which there is a high degree of confidence in their recoverability and they are scheduled to be drilled within the next five years.

Notable changes in proved reserves for the year ended December 31, 2022 included the following:

- Acquisitions. In 2022, total acquisitions of of 3.2 MMBoe were primarily attributable to asset acquisitions of oil and gas properties (see Note 3).
- Revisions to previous estimates. In 2022, revisions to previous estimates increased proved reserves by a net amount of 0.2 MMBoe. Included in these revisions were 1.3 MMBoe of upward adjustments caused by higher crude oil and natural gas prices, 0.3 MMBoe of downward adjustments related to the removal of undeveloped drilling locations related to the SEC 5-year development rule, 0.3 MMBoe of downward adjustments related to changes in development plan, and 0.5 MMBoe of downward adjustments attributable to well performance when comparing the Company's reserve estimates at December 31, 2022 to December 31, 2021.
- Extensions and discoveries. In 2022, total extensions and discoveries of 1.8 MMBoe were attributable to additions of 1.6 MMBoe of proved developed reserves and 0.2 MMBoe of proved undeveloped reserves, respectively, in the Williston Basin.

Notable changes in proved reserves for the month ended December 31, 2021 included the following:

■ Revisions to previous estimates. In the month ended December 31, 2021, revisions to previous estimates increased proved reserves by a net amount of 0.1 MMBoe that were primarily related to upward adjustments caused by higher crude oil and natural gas prices.

Notable changes in proved reserves for the year ended November 30, 2021 included the following:

- Revisions to previous estimates. In 2021, revisions to previous estimates increased proved developed and decreased proved undeveloped reserves by a net amount of 6.7 MMBoe. Included in these revisions were 4.3 MMBoe of upward adjustments caused by higher crude oil and natural gas prices and 6.9 MMBoe of downward adjustments related to the removal of undeveloped drilling locations due to a slower recovery of rig activity than expected in the Williston Basin, 0.5 MMBoe of downward adjustments related to the removal of drilled uncompleted wells in the Central Rockies related to the SEC 5-year development rule and 0.6 MMBoe of downward adjustments attributable to well performance when comparing the Company's reserve estimates at November 30, 2021 to November 30, 2020.
- Extensions and discoveries. In 2021, total extensions and discoveries of 1.3 MMBoe were attributable to additions of proved undeveloped locations in the Williston Basin.

Notable changes in proved reserves for the year ended November 30, 2020 included the following:

- Revisions to previous estimates. In 2020, revisions to previous estimates decreased proved developed and undeveloped reserves by a net amount of 0.0 MMBoe. Included in these revisions were 9.7 MMBoe of downward adjustments caused by lower crude oil and natural gas prices largely attributable to the impacts of the global coronavirus pandemic, a 1.2 MMBoe upward adjustment attributable to well performance when comparing the Company's reserve estimates at November 30, 2020 to November 30, 2019 and 0.6 MMBoe of downward adjustments related to the removal of undeveloped drilling locations related to the SEC 5-year development rule.
- Extensions and discoveries. In 2020, total extensions and discoveries of 1.0 MMBoe were attributable to additions of proved undeveloped locations in the Williston Basin

Standardized Measure of Discounted Future Net Cash Inflows and Changes Therein

The following table presents a standardized measure of discounted future net cash flows relating to proved crude oil and natural gas reserves, and the changes in standardized measure of discounted future net cash flows relating to proved crude oil and natural gas were prepared in accordance with the provisions of ASC 932 Extractive Activities—Oil and Gas. Future cash inflows were computed by applying average prices of crude oil and natural gas for the last 12 months to estimated future production. Future production and development costs were computed by estimating the expenditures to be incurred in developing and producing the proved crude oil and natural gas reserves at the end of the year (including asset retirement costs), based on year-end costs and assuming continuation of existing economic conditions. Future income tax expenses were calculated by applying appropriate year-end tax rates to future pretax cash flows relating to proved crude oil and natural gas reserves, less the tax basis of properties involved and tax credits and loss carry forwards relating to crude oil and natural gas producing activities. Income taxes for the Company are zero due to the Company's tax status as a pass-through entity. Future net cash flows are then discounted at the rate of 10%. Actual future cash inflows may vary considerably, and the standardized measure does not represent the fair value of the Company's crude oil and natural gas reserves.

	DECEMBER 31,			NOVEMBER 30,				
(in thousands)		2022	(T)	2021 Fransition Period)		2021		2020
Future Cash Inflows	\$	3,420,665	\$	2,206,162	\$	2,151,098	\$	1,405,418
Future Production Costs		(965,151)		(823,223)		(816,329)		(713,495)
Future Development Costs		(276,399)		(244,913)		(230,101)		(245,128)
Future Income Tax Expense		_		_		_		_
Future Net Cash Inflows	\$	2,179,115	\$	1,138,026	\$	1,104,668	\$	446,795
10% Annual Discount for Estimated Timing of Cash Flows	\$	(999,131)	\$	(509,625)	\$	(503,055)	\$	(255,617)
Standardized Measure of Discounted Future Net Cash Flows	\$	1,179,984	\$	628,401	\$	601,613	\$	191,178

The twelve-month average prices were adjusted to reflect applicable transportation and quality differentials on a well-by-well basis to arrive at realized sales prices used to estimate the Company's reserves. The price of other liquids is included in natural gas. The prices for the Company's reserve estimates were as follows:

	_	NATURAL GAS \$/Mcf	OIL \$/Bbl
December 31, 2022	\$	6.36	\$ 94.14
December 31, 2021	\$	3.60	\$ 66.55
November 30, 2021	\$	3.46	\$ 64.81
November 30, 2020	\$	1.94	\$ 40.45

Changes in the Standardized Measure of Discounted Future Net Cash Flows at 10% per annum follow:

	DECEM	BER 31,	NOVEN	1BER 30,
(in thousands)	 2022	2021 (Transition Period)	2021	2020
Beginning of Period	\$ 628,401	\$ 601,613	\$ 191,178	\$ 504,029
Sales of Oil and Natural Gas Produced, Net of Production Costs	(226,666)	(12,854)	(126,733)	(49,948)
Extensions and Discoveries	41,373	_	17,911	2,332
Previously Estimated Development Cost Incurred During the Period	714	_	16,924	22,308
Net Change of Prices and Production Costs	575,120	32,271	415,685	(322,506)
Change in Future Development Costs	(3,758)	(11,048)	22,606	79,816
Revisions of Quantity and Timing Estimates	18,140	2,153	(17,833)	(115,228)
Accretion of Discount	62,840	5,013	19,118	50,403
Change in Income Taxes	_	_	_	_
Purchases of Minerals in Place	122,421	117	23,272	17,304
Other	(38,601)	11,136	39,485	2,668
End of Period	\$ 1,179,984	\$ 628,401	\$ 601,613	\$ 191,178

DESCRIPTION OF REGISTRANT'S SECURITIES REGISTERED PURSUANT TO SECTION 12 OF THE SECURITIES EXCHANGE ACT OF 1934

The following description of the capital stock of Vitesse Energy, Inc. (the "Company," "we," "our" or "us) is based upon the Company's amended and restated certificate of incorporation, the Company's amended and restated bylaws and applicable provisions of law. We have summarized certain portions of the Company's amended and restated certificate of incorporation and amended and restated bylaws below. The summary is not complete and is subject to, and is qualified in its entirety by express reference to, the provisions of applicable law and to the Company's amended and restated certificate of incorporation and amended and restated bylaws.

Authorized Capital Stock

The authorized capital stock of the Company consists of 95,000,000 shares of common stock, par value \$0.01 per share and 5,000,000 shares of preferred stock, par value \$0.01 per share.

Common Stock

Dividend Rights. Holders of shares of our common stock are entitled to receive dividends when and if declared by our board of directors out of funds legally available for that purpose, subject to any statutory or contractual restrictions on the payment of dividends and to the preferential rights of any preferred stock that may be outstanding. The timing, declaration, amount of and payment of any dividends will be within the discretion of our board of directors and will depend upon many factors, including our financial condition, earnings, capital requirements of our operating subsidiaries, covenants associated with certain of our debt service obligations, legal requirements or limitations, industry practice, and other factors deemed relevant by our board of directors. We have not adopted, and do not currently expect to adopt, a separate written dividend policy to reflect our board of director's policy.

Voting Rights. The holders of our common stock are entitled to one vote for each share held of record on all matters submitted to a vote of the stockholder: The holders of common stock do not have cumulative voting rights in the election of directors.

Liquidation Rights. Subject to the preferential liquidation rights of any preferred stock that may be outstanding, upon our liquidation, dissolution or winding-up, the holders of our common stock will be entitled to share ratably in our assets legally available for distribution to our stockholders.

Fully Paid. The issued and outstanding shares of our common stock are fully paid and non-assessable. Any additional shares of common stock that we may issue in the future will also be fully paid and non-assessable.

The holders of our common stock do not have preemptive rights or preferential rights to subscribe for shares of our capital stock, have no conversion rights, and are not subject to further calls or assessment by us. There are no redemption or sinking fund provisions applicable to the common stock.

Preferred Stock

Our amended and restated certificate of incorporation authorizes our board of directors to designate and issue from time to time one or more series of preferred stock without stockholder approval. Our board of directors may fix and determine the designation, relative rights, preferences and limitations of the shares of each such series of preferred stock. There are no present plans to issue any shares of preferred stock.

Anti-Takeover Effects of Certain Provisions in Our Amended and Restated Certificate of Incorporation, Amended and Restated Bylaws, and Delaware Law

Some provisions of Delaware law, our amended and restated certificate of incorporation and our amended and restated bylaws described below, contain provisions that could make the following transactions more difficult: acquisitions of us by means of a tender offer, a proxy contest or otherwise; or removal of our incumbent officers and directors. These provisions may also have the effect of preventing changes in our management.

Amended and Restated Certificate of Incorporation and Amended and Restated Bylaws

Certain provisions in our amended and restated certificate of incorporation and amended and restated bylaws summarized below may be deemed to have an anti-takeover effect and may delay, deter or prevent a tender offer or takeover attempt that a stockholder might consider to be in its best interests, including attempts that might result in a premium being paid over the market price for the shares held by stockholders. These provisions are intended to enhance the likelihood of continuity and stability in the composition of our board of directors and to discourage certain types of transactions that may involve an actual or threatened change of control. These include provisions that:

- prevent our stockholders from calling a special meeting or acting by written consent;
- · require advance notice of any stockholder nomination for the election of directors or any stockholder proposal;
- provide for a plurality voting standard in contested director elections;
- authorize only our board of directors to fill director vacancies and newly created directorships;
- · authorize our board of directors to adopt, amend or repeal our amended and restated bylaws without stockholder approval; and
- authorize our board of directors to issue one or more series of "blank check" preferred stock.

Section 203 of the DGCL

We are subject to Section 203 of the DGCL, which prohibits a Delaware corporation from engaging in a business combination with any interested stockholder for a period of three years following the date the person became an interested stockholder, unless:

- the transaction is approved by the board of directors before the date the interested shareholder attained that status: upon consummation of the transaction that resulted in the shareholder becoming an interested shareholder, the interested shareholder owned at least 85% of the voting stock of the corporation outstanding at the time the transaction commenced; or
- on or after such time the business combination is approved by the board of directors and authorized at a meeting of shareholders by at least two-thirds of the outstanding voting stock that is not owned by the interested shareholder.

In general, Section 203 of the DGCL defines an "interested stockholder" as an entity or person who, together with the entity's or person's affiliates, beneficially owns, or is an affiliate of the corporation and within three years prior to the time of determination of interested stockholder status did own, 15% or more of the outstanding voting stock of the corporation. A Delaware corporation may "opt out" of these provisions with an express provision in its certificate of incorporation. We have not opted out of Section 203 of the DGCL in our amended and restated certificate of incorporation.

Limitation on Liability of Directors and Indemnification of Directors and Officers

Under Delaware law, a corporation may indemnify any individual made a party or threatened to be made a party to any type of proceeding, other than an action by or in the right of the corporation, because he or she is or was an officer, director, employee or agent of the corporation or was serving at the request of the corporation as an officer, director, employee or agent of another corporation or entity against expenses, judgments, fines and amounts paid in settlement actually and reasonably incurred in connection with such proceeding if (1) he or she acted in good faith and in a manner he or she reasonably believed to be in or not opposed to the best interests of the corporation or (2) in the case of a criminal proceeding, he or she had no reasonable cause to believe that his or her conduct was unlawful. A corporation may indemnify any individual made a party or threatened to be made a party to any threatened, pending or completed action or suit brought by or in the right of the corporation because he or she was an officer, director, employee or agent of the corporation, or is or was serving at the request of the corporation as a director, officer, employee or agent of another corporation or other entity, against expenses actually and reasonably incurred in connection with such action or suit if he or she acted in good faith and in a manner he or she reasonably believed to be in or not opposed to the best interests of the corporation, provided that such indemnification will be denied if the individual is found liable to the corporation unless, in such a case, the court determines the person is nonetheless entitled to indemnification for such expenses. A corporation must indemnify a present or former director or officer who successfully defends himself or herself in a proceeding to which he or she was a party because he or she was a director or officer of the corporation against expenses actually and reasonably incurred by him or her. Expenses incurred by an officer or director, or any employees or agents as deemed appropriate by the board of directors, in defending civil or criminal proceedings may be paid by the corporation in advance of the final disposition of such proceedings upon receipt of an undertaking by or on behalf of such director, officer, employee or agent to repay such amount if it shall ultimately be determined that he or she is not entitled to be indemnified by the corporation. The Delaware law regarding indemnification and expense advancement is not exclusive of any other rights which may be granted by our amended and restated certificate of incorporation or our amended and restated bylaws, a vote of stockholders or disinterested directors, agreement or otherwise.

Under Delaware law, termination of any proceeding by conviction or upon a plea of nolo contendere or its equivalent does not, of itself, create a presumption that such person is prohibited from being indemnified.

Delaware law permits a corporation to adopt a provision in its certificate of incorporation eliminating or limiting the personal liability of a director or officer in his or her capacity as such, to the corporation or its stockholders for monetary damages for breach of fiduciary duty as a director or officer, except that such provision may not limit the liability of (1) a director or officer for any breach of the director's or officer's duty of loyalty to the corporation or its stockholders, (2) a director or officer for acts or omissions not in good faith or that involve intentional misconduct or a knowing violation of law, (3) a director for unlawful payment of dividends or stock purchases or redemptions, (4) a director or officer for any transaction from which the director or officer derived an improper personal benefit, or (5) an officer in any action by or in right of the corporation. Our amended and restated certificate of incorporation provides that, to the fullest extent permitted under Delaware law, no director or officer of the Company shall be liable to us or our stockholders for monetary damages for breach of fiduciary duty as a director or officer.

Our amended and restated certificate of incorporation allows indemnification by the Company to the fullest extent permitted by law. Our amended and restated bylaws require indemnification, to the fullest extent permitted by law, of any person who was or is made a party or is threatened to be made a party to or is otherwise involved in any threatened, pending or completed action, suit or proceeding, whether civil, criminal, administrative, or investigative (a "proceeding") by reason of the fact that such person (or a person for whom such person is the legal representative) (i) is or was a director or officer of the Company (or any of its direct or indirect wholly owned subsidiaries), or (ii) while a director or officer of the Company, is or was serving at the request of the Company as a director, officer, employee, trustee, or agent of another corporation or of a partnership, limited liability company, joint venture, trust, other enterprise, or nonprofit entity, including service with respect to an employee benefit plan (a "Covered Person"), against all liability, loss, and reasonable expenses (including, without limitation, reasonable attorneys' fees, judgments, fines, ERISA excise taxes and penalties, and amounts paid in settlement) incurred or suffered by such Covered Person in connection with such proceeding; provided that the foregoing shall not apply to a Covered Person with respect to a proceeding that was commenced by such Covered Person except under certain circumstances.

In addition, our amended and restated bylaws provides that the Company must pay the reasonable expenses (including reasonable attorneys' fees) incurred by a Covered Person in defending any proceeding in advance of its final disposition; provided, however, that to the extent required by applicable law, such payment of expenses in advance of the final disposition of

the proceeding shall be made only upon receipt of an undertaking by the Covered Person to repay all amounts advanced if it should be ultimately determined by final judicial decision from which there is no further right to appeal that the Covered Person is not entitled to be indemnified.

The indemnification rights provided in our amended and restated certificate of incorporation and amended and restated bylaws are not exclusive of any other right to which persons seeking indemnification may otherwise be entitled.

As permitted by Delaware law, our amended and restated certificate of incorporation authorizes us to purchase and maintain insurance to protect any current or former director or officer against claims and liabilities that such persons may incur in such capacities.

Exclusive Forum

Our amended and restated certificate of incorporation provides that, unless we consent in writing to the selection of an alternative forum, the Court of Chancery of the State of Delaware will be the sole and exclusive forum for:

- · any derivative action or proceeding brought on behalf of the Company;
- any action or proceeding asserting a claim of breach of a fiduciary duty owed by any current or former director, officer or other employee or stockholder of the Company to the Company or its stockholders;
- any action or proceeding asserting a claim arising pursuant to, or seeking to enforce any right, obligation or remedy under, any provision of Delaware law or the Company's amended and restated certificate of incorporation or amended and restated bylaws;
- any action or proceeding asserting a claim governed by the internal affairs doctrine or any other action asserting an "internal corporate claim" as that term is defined in Section 115 of the DGCL; or
- · any action or proceeding as to which the DGCL confers jurisdiction on the Court of Chancery of the State of Delaware.

However, if and only if the Court of Chancery of Delaware does not have jurisdiction, the action or proceeding may be brought in any other state or U.S. federal court located within the State of Delaware. Further, our amended and restated certificate of incorporation provides that, unless we consent in writing to the selection of an alternative forum, to the fullest extent permitted by law, the U.S. federal district courts will be the sole and exclusive forum for any complaint asserting a cause of action arising under U.S. federal securities laws.

Transfer Agent and Registrar

Our transfer agent and registrar for our common stock is American Stock Transfer & Trust Company, LLC. Its address is 6201 15th Avenue, Brooklyn, New York 11219.

New York Stock Exchange Listing

Our common stock is listed on the NYSE under the ticker symbol "VTS."

VITESSE ENERGY, INC. 2022 LONG TERM INCENTIVE PLAN

RESTRICTED STOCK UNIT GRANT NOTICE (INDEPENDENT DIRECTORS)

Pursuant to the terms and conditions of the Vitesse Energy, Inc. 2022 Long Term Incentive Plan (the "Plan"), Vitesse Energy, Inc., a Delaware corporation (the "Company"), hereby grants to the individual listed below ("you" or the "Participant") the number of Restricted Stock Units (the "RSUs") set forth below. This award of RSUs (this "Award") is subject to the terms and conditions set forth herein and in the Restricted Stock Unit Agreement attached hereto as Exhibit A (the "Agreement") and the Plan, each of which is incorporated herein by reference. Capitalized terms used but not defined herein shall have the meanings set forth in the Plan.

Participant:

Date of Grant:

2 400 01 01 4110	
Total Number of Restricted Stock Units:	
Vesting Commencement Date:	
Vesting Schedule:	Subject to <u>Section 2(b)</u> of the Agreement, the Plan and the other terms and conditions se forth herein, the restrictions on a number of the RSUs granted pursuant to this Agreement wil expire and such RSUs will vest on the day prior to the next annual meeting of the Company following the Date of Grant; provided, that you remain Participant's service as a member of the Board remains continuous at all times from the Date of Grant through such vesting date Shares of Stock will be issued (or a cash payment will be paid) with respect to the RSUs as se forth in <u>Section 4</u> of the Agreement (which shares of Stock if issued will be transferable and nonforfeitable).

By your signature below, you agree to be bound by the terms and conditions of the Plan, the Agreement and this Restricted Stock Unit Grant Notice (this "Grant Notice"). You acknowledge that you have reviewed the Agreement, the Plan and this Grant Notice in their entirety and fully understand all provisions of the Agreement, the Plan and this Grant Notice. You hereby agree to accept as binding, conclusive and final all decisions or interpretations of the Committee regarding any questions or determinations that arise under the Agreement, the Plan or this Grant Notice. This Grant Notice may be executed in one or more counterparts (including portable document format (.pdf) and facsimile counterparts), each of which shall be deemed to be an original, but all of which together shall constitute one and the same agreement.

[Signature Page Follows]

IN WITNESS WHEREOF , the Company has caused this Grant Notice to be executed by an officer thereunto duly authorized, and the Participant has executed this Grant Notice, effective for all purposes as provided above.
VITESSE ENERGY, INC.
By:
Signature Page to Restricted Stock Unit Grant Notice and Award Agreement

PARTICIPANT	
Name: [FULL NAME]	
Date Accepted:	
	_
	Signature Page to Restricted Stock Unit Grant Notice and Award Agreement

EXHIBIT A

RESTRICTED STOCK UNIT AGREEMENT

This Restricted Stock Unit Agreement (together with the Grant Notice to which this Agreement is attached, this "Agreement") is made as of the Date of Grant set forth in the Grant Notice to which this Agreement is attached by and between Vitesse Energy, Inc., a Delaware corporation (the "Company"), and [FULL NAME] (the "Participant"). Capitalized terms used but not specifically defined herein shall have the meanings specified in the Plan or the Grant Notice.

1. Award. In consideration of the Participant's service as a non-employee director of the Company or its Affiliates and for other good and valuable consideration, the receipt and sufficiency of which is hereby acknowledged, effective as of the Date of Grant set forth in the Grant Notice (the "Date of Grant"), the Company hereby grants to the Participant the number of RSUs set forth in the Grant Notice on the terms and conditions set forth in the Grant Notice, this Agreement and the Plan, which is incorporated herein by reference as a part of this Agreement. In the event of any inconsistency between the Plan and this Agreement, the terms of the Plan shall control. To the extent vested, each RSU represents the right to receive one share of Stock or an amount of cash equal to the Fair Market Value of one share of Stock, subject to the terms and conditions set forth in the Grant Notice, this Agreement and the Plan. Unless and until the RSUs have become vested in the manner set forth in the Grant Notice, the Participant will have no right to receive any Stock, cash or other payments in respect of the RSUs. Prior to settlement of this Award, the RSUs and this Award represent an unsecured obligation of the Company, payable only from the general assets of the Company.

Vesting of RSUs.

- (a) Except as otherwise set forth in Section 2(b), the RSUs shall vest in accordance with the vesting schedule set forth in the Grant Notice. If Participant's service as a non-employee director of the Company or an Affiliate terminates for any reason prior to the vesting of all of the RSUs (but after giving effect to any accelerated vesting pursuant to Section 2(b) below), any unvested RSUs (and all rights arising from such RSUs and from being a holder thereof) will terminate automatically without any further action by the Company and will be forfeited without further notice and at no cost to the Company.
- (b) Notwithstanding anything in the Grant Notice, this Agreement or the Plan to the contrary, the RSUs shall immediately become fully vested upon the occurrence of any of the following: (i) if Participant's service as a non-employee director terminates because either (y) the Participant is not nominated for reelection to the Board or (z) Participant is not reelected by the stockholders at the next annual meeting of the Company and the Board accepts the resignation of such Participant or (ii) the consummation of a Change in Control.
- 3. <u>Dividend Equivalents</u>. In the event that the Company declares and pays a dividend in respect of its outstanding shares of Stock and, on the record date for such dividend, the Participant holds RSUs granted pursuant to this Agreement that have not been settled, the Company shall record the amount of such dividend in a bookkeeping account and pay to the Participant an amount in cash equal to the cash dividends the Participant would have received if the Participant was the holder of record, as of such record date, of a number of shares of Stock equal to the number of RSUs held by the Participant that have not been settled as of such record date (the "*Dividend Equivalents*"), with such payment to be made on or promptly following the date that the Company pays such dividend (however, in no event shall the Dividend Equivalents be paid later than 30 days following the date on which the Company pays such dividend to its shareholders generally.

4. Settlement of RSUs.

- (a) Stock will become issuable (which Stock will be fully transferable when issued, except to the extent provided in Section 14 of the Agreement) and Dividend Equivalents payable on the date elected by the Participant on a timely submitted Settlement Election Form, attached hereto as **Exhibit B**, and, if no such form is timely submitted by the Participant, then on the date of vesting of the Restricted Stock Units (the "**Settlement Event**"); provided, however, the Committee may determine, in its sole discretion, that all or a portion of RSUs may be settled with a cash payment equal to the Fair Market Value of the shares of Stock being settled in cash, determined as of the Settlement Event. Absent a provision in the Agreement or the Plan to the contrary, Stock (or, if applicable, cash) and Dividend Equivalents with respect to vested Restricted Stock Units will be delivered to you no later than 45 days following the Settlement Event.
- (b) All shares of Stock issued hereunder shall be delivered either by delivering one or more certificates for such shares to the Participant or by entering such shares in book-entry form, as determined by the Committee in its sole discretion. If Company settles the RSUs in cash, all of the RSUs subject to this Award shall be canceled and terminated. The value of shares of Stock shall not bear any interest owing to the passage of time. Neither this Section 4 nor any action taken pursuant to or in accordance with this Agreement shall be construed to create a trust or a funded or secured obligation of any kind.
- (c) If the Participant is subject to any Company "blackout" policy or other trading restriction imposed by the Company on the date a distribution would otherwise be made pursuant to Section 4(a), such distribution shall be instead made on the earlier of (i) the date that the Participant is not subject to any such policy or restriction and (ii) the date that is one day prior to the date that is two and one-half months following the end of the calendar year in which the vesting date occurred
- 5. Tax Consequences. The Participant acknowledges that there may be adverse tax consequences upon the receipt, vesting or settlement of this Award or disposition of the underlying shares and that the Participant has been advised, and hereby is advised, to consult a tax advisor. The Participant represents that the Participant is in no manner relying on the Board, the Committee, the Company or an Affiliate or any of their respective managers, directors, officers, employees or authorized representatives (including, without limitation, attorneys, accountants, consultants, bankers, lenders, prospective lenders and financial representatives) for tax advice or an assessment of such tax consequences.
- 6. <u>Leave of Absence</u>. With respect to the Award, the Company may, in its sole discretion, determine that if the Participant is on a leave of absence for any reason the Participant will be considered to still be providing services for the Company, provided that rights to the RSUs during a leave of absence will be limited to the extent to which those rights were earned or vested when the leave of absence began.
- 7. Non-Transferability. During the lifetime of the Participant, the RSUs may not be sold, pledged, assigned or transferred in any manner other than by will or the laws of descent and distribution, unless and until the shares of Stock underlying the RSUs have been issued, and all restrictions applicable to such shares have lapsed. Neither the RSUs nor any interest or right therein shall be liable for the debts, contracts or engagements of the Participant or his or her successors in interest or shall be subject to disposition by transfer, alienation, anticipation, pledge, encumbrance, assignment or any other means, whether such disposition be voluntary or involuntary or by operation of law by judgment, levy, attachment, garnishment or any other legal or equitable proceedings (including bankruptcy), and any attempted disposition thereof shall be

null and void and of no effect, except to the extent that such disposition is permitted by the preceding sentence.

- 8. Compliance with Applicable Law. Notwithstanding any provision of this Agreement to the contrary, the issuance of shares of Stock hereunder will be subject to compliance with all applicable requirements of applicable law with respect to such securities and with the requirements of any stock exchange or market system upon which the Stock may then be listed. No shares of Stock will be issued hereunder if such issuance would constitute a violation of any applicable law or regulation or the requirements of any stock exchange or market system upon which the Stock may then be listed. In addition, shares of Stock will not be issued hereunder unless (a) a registration statement under the Securities Act is in effect at the time of such issuance with respect to the shares to be issued or (b) in the opinion of legal counsel to the Company, the shares to be issued are permitted to be issued in accordance with the terms of an applicable exemption from the registration requirements of the Securities Act. The inability of the Company to obtain from any regulatory body having jurisdiction the authority, if any, deemed by the Company's legal counsel to be necessary for the lawful issuance and sale of any shares of Stock hereunder will relieve the Company of any liability in respect of the failure to issue such shares as to which such requisite authority has not been obtained. As a condition to any issuance of Stock hereunder, the Company may require the Participant to satisfy any requirements that may be necessary or appropriate to evidence compliance with any applicable law or regulation and to make any representation or warranty with respect to such compliance as may be requested by the Company.
- 9. <u>Legends</u>. If a stock certificate is issued with respect to shares of Stock issued hereunder, such certificate shall bear such legend or legends as the Committee deems appropriate in order to reflect the restrictions set forth in this Agreement and to ensure compliance with the terms and provisions of this Agreement, the rules, regulations and other requirements of the SEC, any applicable laws or the requirements of any stock exchange on which the Stock is then listed. If the shares of Stock issued hereunder are held in book-entry form, then such entry will reflect that the shares are subject to the restrictions set forth in this Agreement.
- 10. **Rights as a Stockholder**. The Participant shall have no rights as a stockholder of the Company with respect to any shares of Stock that may become deliverable hereunder unless and until the Participant has become the holder of record of such shares of Stock, and no adjustments shall be made for dividends in cash or other property, distributions or other rights in respect of any such shares of Stock, except as otherwise specifically provided for in the Plan or this Agreement.
- 11. No Right to Continued Service or Awards. Nothing in the adoption of the Plan, nor the award of the RSUs thereunder pursuant to the Grant Notice and this Agreement, shall confer upon the Participant the right to continue in service of the Company or any Affiliate, or any other entity, or affect in any way the right of the Company or any such Affiliate, or any other entity to terminate such service relationship at any time. The grant of the RSUs is a one-time benefit and does not create any contractual or other right to receive a grant of Awards or benefits in lieu of Awards in the future. Any future Awards will be granted at the sole discretion of the Company.
- 12. <u>Notices</u>. All notices and other communications under this Agreement shall be in writing and shall be delivered to the parties at the following addresses (or at such other address for a party as shall be specified by like notice):

If to the Company, unless otherwise designated by the Company in a written notice to the Participant (or other holder):

Vitesse Energy, Inc. Attn: General Counsel 9200 E Mineral Avenue, Suite 200 Centennial, CO 80112

Telephone: 720-361-2500

If to the Participant, at the Participant's last known address on file with the Company.

Any notice that is delivered personally or by overnight courier or telecopier in the manner provided herein shall be deemed to have been duly given to the Participant when it is mailed by the Company or, if such notice is not mailed to the Participant, upon receipt by the Participant. Any notice that is addressed and mailed in the manner herein provided shall be conclusively presumed to have been given to the party to whom it is addressed at the close of business, local time of the recipient, on the fourth day after the day it is so placed in the mail.

- 13. Consent to Electronic Delivery; Electronic Signature. In lieu of receiving documents in paper format, the Participant agrees, to the fullest extent permitted by law, to accept electronic delivery of any documents that the Company may be required to deliver (including prospectuses, prospectus supplements, grant or award notifications and agreements, account statements, annual and quarterly reports and all other forms of communications) in connection with this and any other Award made or offered by the Company. Electronic delivery may be via a Company electronic mail system or by reference to a location on a Company intranet to which the Participant has access. The Participant hereby consents to any and all procedures the Company has established or may establish for an electronic signature system for delivery and acceptance of any such documents that the Company may be required to deliver, and agrees that his or her electronic signature is the same as, and shall have the same force and effect as, his or her manual signature.
- 14. **Agreement to Furnish Information**. The Participant agrees to furnish to the Company all information requested by the Company to enable it to comply with any reporting or other requirement imposed upon the Company by or under any applicable statute or regulation.
- 15. Entire Agreement; Amendment. This Agreement constitutes the entire agreement of the parties with regard to the subject matter hereof, and contains all the covenants, promises, representations, warranties and agreements between the parties with respect to the RSUs granted hereby; provided, however, that the terms of this Agreement shall not modify and shall be subject to the terms and conditions of any employment, consulting or severance agreement between the Company (or an Affiliate or other entity) and the Participant in effect as of the date a determination is to be made under this Agreement. Without limiting the scope of the preceding sentence, except as provided therein, all prior understandings and agreements, if any, among the parties hereto relating to the subject matter hereof are hereby null and void and of no further force and effect. The Committee may, in its sole discretion, amend this Agreement from time to time in any manner that is not inconsistent with the Plan; provided, however, that except as otherwise provided in the Plan or this Agreement, any such amendment that materially reduces the rights of the Participant shall be effective only if it is in writing and signed by both the Participant and an authorized officer of the Company.
- 16. <u>Severability and Waiver</u>. If a court of competent jurisdiction determines that any provision of this Agreement is invalid or unenforceable, then the invalidity or unenforceability of such provision shall not affect the validity or enforceability of any other provision of this Agreement, and all other provisions shall remain in full force and effect. Waiver by any party of any breach of this Agreement or failure to exercise any right hereunder shall not be deemed to be a waiver of any other breach or right. The failure of any party to take

action by reason of such breach or to exercise any such right shall not deprive the party of the right to take action at any time while or after such breach or condition giving rise to such rights continues.

- 17. <u>Clawback</u>. Notwithstanding any provision in the Grant Notice, this Agreement or the Plan to the contrary, to the extent required by (a) applicable law, including the requirements of the Dodd-Frank Wall Street Reform and Consumer Protection Act of 2010, any SEC rule or any applicable securities exchange listing standards or (b) any policy that may be adopted or amended by the Board from time to time, all shares of Stock issued hereunder shall be subject to forfeiture, repurchase, recoupment or cancellation to the extent necessary to comply with such law(s) or policy.
- 18. <u>Insider Trading Policy</u>. The terms of the Company's insider trading policy, if any, with respect to shares of Stock are incorporated herein by reference.
- 19. Governing Law. THIS AGREEMENT SHALL BE GOVERNED BY AND CONSTRUED IN ACCORDANCE WITH THE LAWS OF THE STATE OF DELAWARE APPLICABLE TO CONTRACTS MADE AND TO BE PERFORMED THEREIN, EXCLUSIVE OF THE CONFLICT OF LAWS PROVISIONS OF DELAWARE LAW. With respect to any claim or dispute related to or arising under this Agreement, Participant hereby consents to the exclusive jurisdiction, forum and venue of the state and federal courts (as applicable) located in New Castle County, Delaware. The parties hereto waive, to the fullest extent permitted by law, any defenses to venue and jurisdiction in New Castle County, Delaware.
- 20. <u>Successors and Assigns</u>. The Company may assign any of its rights under this Agreement without the Participant's consent. This Agreement will be binding upon and inure to the benefit of the successors and assigns of the Company. Subject to the restrictions on transfer set forth herein and in the Plan, this Agreement will be binding upon the Participant and the Participant's beneficiaries, executors, administrators and the Person(s) to whom the RSUs may be transferred by will or the laws of descent or distribution.
- Headings; References; Interpretation. Headings are for convenience only and are not deemed to be part of this Agreement. The words "hereof," "herein" and "hereunder" and words of similar import, when used in this Agreement, shall refer to this Agreement as a whole and not to any particular provision of this Agreement. All references herein to Sections shall, unless the context requires a different construction, be deemed to be references to the Sections of this Agreement. The word "or" as used herein is not exclusive and is deemed to have the meaning "and/or." All references to "including" shall be construed as meaning "including without limitation." Unless the context requires otherwise, all references herein to a law, agreement, instrument or other document as amended, supplemented, modified and restated from time to time to the extent permitted by the provisions thereof. All references to "dollars" or "\$" in this Agreement refer to United States dollars. Whenever the context may require, any pronouns used herein shall include the corresponding masculine, feminine or neuter forms, and the singular form of nouns and pronouns shall include the plural and vice versa. Neither this Agreement nor any uncertainty or ambiguity herein shall be construed or resolved against any party hereto, whether under any rule of construction or otherwise. On the contrary, this Agreement has been reviewed by each of the parties hereto and shall be construed and interpreted according to the ordinary meaning of the words used so as to fairly accomplish the purposes and intentions of the parties hereto.
- 22. <u>Counterparts</u>. The Grant Notice may be executed in one or more counterparts, each of which shall be deemed an original and all of which together shall constitute one instrument. Delivery of an executed counterpart of the Grant Notice by facsimile or portable

document format (.pdf) attachment to electronic mail shall be effective as delivery of a manually executed counterpart of the Grant Notice.

23. Section 409A. This Agreement is intended to comply with the Nonqualified Deferred Compensation Rules or an exemption thereunder and shall be construed and interpreted in a manner that is consistent with the requirements for avoiding additional taxes or penalties under the Nonqualified Deferred Compensation Rules. To the extent that the Committee determines that the RSUs may not be exempt from the Nonqualified Deferred Compensation Rules, then, if the Participant is deemed to be a "specified employee" within the meaning of the Nonqualified Deferred Compensation Rules, as determined by the Committee, at a time when the Participant becomes eligible for settlement of the RSUs upon his "separation from service" within the meaning of the Nonqualified Deferred Compensation Rules, then to the extent necessary to prevent any accelerated or additional tax under the Nonqualified Deferred Compensation Rules, such settlement will be delayed until the earlier of: (a) the date that is six months following the Participant's separation from service and (b) the Participant's death. Notwithstanding the foregoing, the Company makes no representations that the payments and benefits provided under this Agreement comply with the Nonqualified Deferred Compensation Rules and in no event shall the Company be liable for all or any portion of any taxes, penalties, interest or other expenses that may be incurred by the Participant on account of non-compliance with the Nonqualified Deferred Compensation Rules.

EXHIBIT B

VITESSE ENERGY, INC. 2022 LONG TERM INCENTIVE PLAN RESTRICTED STOCK UNIT TIME OF SETTLEMENT ELECTION FORM

Please complete this Time of Settlement Election Form (this "Form") and return a signed copy to the General Counsel of Vitesse Energy, Inc. (the "Company"). Any capitalized terms used but not defined in this Form shall have the meaning set forth in the Vitesse Energy, Inc. 2022 Long Term Incentive Plan (the "Plan"), the Restricted Stock Unit Agreement (the "Award Agreement"), or the Grant Notice (the "Grant Notice").

Name:

NOTE: This Form relates to your initial award of Restricted Stock Units (the "Initial Award"). You will become eligible to participate in the non-qualified deferred compensation plan (within the meaning of the Nonqualified Deferred Compensation Rules) pursuant to which you may defer the settlement of Restricted Stock Units as of the Date of Grant (as defined in the applicable Grant Notice and currently estimated to be [___]¹) of the Initial Award. You may complete and return this Form any time prior to [____]²; however, if you wish to defer the settlement of the entire Initial Award you must return the Form no later than the Date of Grant of the Initial Award. If you return this Form after the Date of Grant of the Initial Award but prior to [____]³ you may only defer a pro-rata portion of the Initial Award calculated by multiplying the number of Restricted Stock Units included in the Initial Award by a fraction, the numerator of which is the number of days from the date of your election through the last vesting date for the Initial Award and the denominator of which is the total number of days from the Date of Grant of the Initial Award until the last vesting date for the Initial Award. If you do not wish to make a deferral election, no action is required on your part and the Initial Award will be settled at the time specified in your Award Agreement and Grant Notice.

1. Settlement of Restricted Stock Units

Irrespective of your election below, the Restricted Stock Units will continue to be subject to the terms of the Plan, the Award Agreement, and the Grant Notice for the Initial Award in addition to this Form. In order to defer the settlement of the Initial Award you must select a settlement date below as of which you will receive the shares of Stock in settlement of the Restricted Stock Units granted as the Initial Award and any Dividend Equivalents that accrued with respect to the Initial Award, if any.

Recognizing that such election is contingent in all respects upon the prior vesting of the Initial Award, I hereby irrevocably elect to receive the Stock and any Dividend Equivalents issuable pursuant to the Initial Award upon the earliest to occur of (i) a separation from service by reason of my death, (ii) a Change in Control (as defined in the Plan and subject to any limitations described in my Grant Notice or Award Agreement), or (select one or both of the following):

¹ [NTD: Insert estimated Date of Grant.]

² [NTD: Insert date that is 30 days following Date of Grant.]

³ [NTD: Insert date that is 30 days following Date of Grant.]

$\mathbf{U}_{\mathbf{J}}$	pon,, or	if such date is not a business day, the first business day following such date.
O	the date I incur a separation from	rement, resignation or removal from the Board of Directors (or, if later, the 60 th day following a service with the Company, determined in accordance with the Nonqualified Deferred is not a business day, the first business day following such date.
2. Signatu	ure	
Notice is su Form will b	ubject to the rights of the Company's	e Stock and Distribution Equivalents pursuant to the Award Agreement and Grant s creditors in the event of the Company's insolvency. I further understand that this Date of Grant of the Initial Award and (ii) receipt of this Form by the Company and,
	ng this Form, I hereby acknowledge my ward Agreement, and the Grant Notice.	understanding of and agreement with the terms and provisions set forth in this Form, the
DIRECTO	R VITESSE ENERGY, INC.	
By: By: _	_	
Name: Na	ame:	

Date: ___ Title: ____

Date: ___

Subsidiaries of the Registrant

Subsidiary Name	State of Formation or Organization
Vitesse Energy, LLC	Delaware
Vitesse Oil, LLC	Delaware
Vitesse Management Company LLC	Delaware
Vitesse Oil, Inc.	Delaware

CONSENT OF INDEPENDENT REGISTERED PUBLIC ACCOUNTING FIRM

We consent to the incorporation by reference in Registration Statement No. 333- 269202 on Form S-8 of our report dated February 16, 2023, relating to the financial statements of Vitesse Energy, Inc. appearing in this Annual Report on Form 10-K for the year ended December 31, 2022.

/s/ Deloitte & Touche LLP

Denver, Colorado February 16, 2023

CONSENT OF INDEPENDENT REGISTERED PUBLIC ACCOUNTING FIRM

We consent to the incorporation by reference in Registration Statement No. 333- 269202 on Form S-8 of our report dated February 16, 2023, relating to the financial statements of Vitesse Energy, LLC appearing in this Annual Report on Form 10-K for the year ended December 31, 2022.

/s/ Deloitte & Touche LLP

Denver, Colorado February 16, 2023

CONSENT OF CAWLEY, GILLESPIE & ASSOCIATES, INC.

Vitesse Energy, Inc. 9200 E. Mineral Circle, Suite 200 Centennial, CO 80112

The undersigned hereby consents to the incorporation by reference in this Registration Statement No. 333- 269202 on Form S-8 for Vitesse Energy, Inc. of information from, and the inclusion of, our report dated January 9, 2023, with respect to the estimates of reserves and future net revenues of Vitesse Energy, LLC, as of December 31, 2022, which is included as an exhibit to the Annual Report on Form 10-K for the year ended December 31, 2022 of Vitesse Energy, Inc. filed with the Securities and Exchange Commission.

CAWLEY, GILLESPIE & ASSOCIATES, INC.

/s/ W. Todd Brooker, P.E. President

Austin, Texas February 16, 2023

CERTIFICATION OF CHIEF EXECUTIVE OFFICER PURSUANT TO RULE 13A-14(A) AND RULE 15D-14(A) OF THE SECURITIES EXCHANGE ACT OF 1934, AS AMENDED

I, Robert W. Gerrity, certify that:

- 1. I have reviewed this Annual Report on Form 10-K of Vitesse Energy, Inc. (the "registrant");
- 2. Based on my knowledge, this report does not contain any untrue statement of a material fact or omit to state a material fact necessary to make the statements made, in light of the circumstances under which such statements were made, not misleading with respect to the period covered by this report;
- 3. Based on my knowledge, the financial statements, and other financial information included in this report, fairly present in all material respects the financial condition, results of operations and cash flows of the registrant as of, and for, the periods presented in this report;
- 4. The registrant's other certifying officer(s) and I are responsible for establishing and maintaining disclosure controls and procedures (as defined in Exchange Act Rules 13a-15(e) and 15d-15(e)) for the registrant and have:
 - a. Designed such disclosure controls and procedures, or caused such disclosure controls and procedures to be designed under our supervision, to ensure that material information relating to the registrant, including its consolidated subsidiaries, is made known to us by others within those entities, particularly during the period in which this report is being prepared;
 - b. Evaluated the effectiveness of the registrant's disclosure controls and procedures and presented in this report our conclusions about the effectiveness of the disclosure controls and procedures, as of the end of the period covered by this report based on such evaluation; and
 - c. Disclosed in this report any change in the registrant's internal control over financial reporting that occurred during the registrant's most recent fiscal quarter (the registrant's fourth fiscal quarter in the case of an annual report) that has materially affected, or is reasonably likely to materially affect, the registrant's internal control over financial reporting; and
- 5. The registrant's other certifying officer(s) and I have disclosed, based on our most recent evaluation of internal control over financial reporting, to the registrant's auditors and the audit committee of the registrant's board of directors (or persons performing the equivalent functions):
 - a. All significant deficiencies and material weaknesses in the design or operation of internal control over financial reporting which are reasonably likely to adversely affect the registrant's ability to record, process, summarize and report financial information; and
 - b. Any fraud, whether or not material, that involves management or other employees who have a significant role in the registrant's internal control over financial reporting.

Date: February 16, 2023 /s/ Robert W. Gerrity
Robert W. Gerrity

Chairman and Chief Executive Officer

CERTIFICATION OF CHIEF FINANCIAL OFFICER PURSUANT TO RULE 13A-14(A) AND RULE 15D-14(A) OF THE SECURITIES EXCHANGE ACT OF 1934, AS AMENDED

I, David R. Macosko, certify that:

- 1. I have reviewed this Annual Report on Form 10-K of Vitesse Energy, Inc.(the "registrant");
- Based on my knowledge, this report does not contain any untrue statement of a material fact or omit to state a material fact necessary to make the statements made, in light of the circumstances under which such statements were made, not misleading with respect to the period covered by this report;
- Based on my knowledge, the financial statements, and other financial information included in this report, fairly present in all material respects the financial condition, results of operations and cash flows of the registrant as of, and for, the periods presented in this report;
- The registrant's other certifying officer(s) and I are responsible for establishing and maintaining disclosure controls and procedures (as defined in Exchange Act Rules 13a-15(e) and 15d-15(e)) for the registrant and have:
 - Designed such disclosure controls and procedures, or caused such disclosure controls and procedures to be designed under our supervision, to ensure that material information relating to the registrant, including its consolidated subsidiaries, is made known to us by others within those entities, particularly during the period in which this report is being prepared;
 - Evaluated the effectiveness of the registrant's disclosure controls and procedures and presented in this report our conclusions about the effectiveness of the b. disclosure controls and procedures, as of the end of the period covered by this report based on such evaluation; and
 - Disclosed in this report any change in the registrant's internal control over financial reporting that occurred during the registrant's most recent fiscal quarter (the c. registrant's fourth fiscal quarter in the case of an annual report) that has materially affected, or is reasonably likely to materially affect, the registrant's internal control over financial reporting; and
- The registrant's other certifying officer(s) and I have disclosed, based on our most recent evaluation of internal control over financial reporting, to the registrant's auditors and the audit committee of the registrant's board of directors (or persons performing the equivalent functions):
 - All significant deficiencies and material weaknesses in the design or operation of internal control over financial reporting which are reasonably likely to adversely affect the registrant's ability to record, process, summarize and report financial information; and
 - b. Any fraud, whether or not material, that involves management or other employees who have a significant role in the registrant's internal control over financial reporting.

/s/ David R. Macosko David R. Macosko Date: February 16, 2023

Chief Financial Officer

CERTIFICATION OF CHIEF EXECUTIVE OFFICER AND CHIEF FINANCIAL OFFICER UNDER SECTION 906 OF THE SARBANES OXLEY ACT OF 2002, 18 U.S.C. § 1350

In connection with the Annual Report on Form 10-K of Vitesse Energy, Inc. (the "Company"), as filed with the Securities and Exchange Commission on the date hereof (the "Report"), Robert W. Gerrity, Chief Executive Officer of the Company, and David R. Macosko, Chief Financial Officer of the Company, each certify, pursuant to 18 U.S.C. Section 1350, as adopted pursuant to Section 906 of the Sarbanes-Oxley Act of 2002, that, to his knowledge:

- (1) the Report fully complies with the requirements of Section 13(a) or 15(d) of the Securities Exchange Act of 1934, as amended; and
- (2) the information contained in the Report fairly presents, in all material respects, the financial condition and results of operations of the Company.

Date: February 16, 2023

/s/ Robert W. Gerrity
Robert W. Gerrity
Chairman and Chief Executive Officer

Date: February 16, 2023

/s/ David R. Macosko David R. Macosko Chief Financial Officer

CAWLEY, GILLESPIE & ASSOCIATES, INC.

PETROLEUM CONSULTANTS

13640 BRIARWICK DRIVE, SUITE 100 AUSTIN, TEXAS 78729-1107 512-249-7000 306 WEST SEVENTH STREET, SUITE 302 FORT WORTH, TEXAS 76102-4987 817-336-2461 www.cgaus.com 1000 LOUISIANA STREET, SUITE 1900 HOUSTON, TEXAS 77002-5008 713-651-9944

January 9, 2023

Mrs. Shanna Ash Vitesse Energy, LLC 9200 E. Mineral Circle, Suite 200 Centennial, CO 80112

> Re: Evaluation Summary – SEC Pricing Vitesse Energy, LLC
> Certain Interests in Colorado, Montana,
> North Dakota and Wyoming Properties
> Total Proved Reserves
> As of December 31, 2022

> > Pursuant to the Guidelines of the Securities and Exchange Commission for Reporting Corporate Reserves and Future Net Revenue

Dear Mrs. Ash,

As requested, this report was prepared on January 9th, 2023 for *Vitesse Energy, LLC* ("Vitesse Energy") for the purpose of submitting our estimates of proved reserves and forecasts of economics attributable to the subject interests and for public disclosure by Vitesse or its affiliates in filings made with the Securities and Exchange Commission (the "SEC") in accordance with the disclosure requirements set forth in the SEC regulations. We evaluated 100% of Vitesse Energy's reserves, which are made up of Denver-Julesburg ("DJ") Basin, Powder River ("PR") Basin and Williston Basin oil and gas properties located in Colorado, Montana, North Dakota and Wyoming. This evaluation was prepared using constant prices and costs and conforms to Item 1202(a)(8) of Regulation S-K and other rules of the *Securities and Exchange Commission* (SEC). A composite summary of the values by reserve category is presented below:

Net Reserves Oil Gas Total	- Mbbl - MMcf - MBOE	Proved Developed Producing 17,042.8 58,612.3 26,811.5	Proved Developed Shut-In 106.4 166.0 134.1	Proved Developed Non-Producing 141.1 118.8 160.9	Proved Developed <u>Summary</u> 17,290.4 58,897.1 27,106.6	Proved <u>Undeveloped</u> 13,154.6 21,217.3 16,690.8	Total Proved <u>Summary</u> 30,444.9 80,114.3 43,797.3
Future Revenue							
Oil	- M\$	1,557,227.3	9,734.6	12,893.0	1,579,854.7	1,201,276.2	2,781,132.8
Gas	- M\$	469,401.6	1,324.5	909.6	471,635.7	167,896.6	639,532.4
Severance Taxes	- M\$	157,104.9	988.4	1,300.0	159,393.3	121,900.8	281,294.1
Ad Valorem Taxes	- M\$	4,322.5	0.0	0.0	4,322.5	204.0	4,526.5
Operating Expenses	- M\$	453,925.2	2,401.2	1,930.4	458,256.9	221,073.8	679,330.4
Future Development Costs	- M\$	0.0	0.0	691.8	691.8	258,636.5	259,328.3
Abandonment Costs	- M\$	13,390.8	69.2	31.4	13,491.4	3,579.5	17,070.9
Net Operating Income	- M\$	1,397,885.1	7,600.1	9,849.0	1,415,334.8	763,778.5	2,179,112.4

Discounted at 10% - M\$ 782,754.9 4,204.3 6,576.4 793,535.4 386,447.6 1,179,984.3

Discounted at 10/0 -145 /02,/34.7 4,204.3 0,3/0.4 //3,333.4 300,44/.0 1,1//,704.3

Vitesse Energy, LLC January 9, 2023 Page 2

Proved Developed ("PD") reserves are the summation of the Proved Developed Producing ("PDP"), Proved Developed Shut-In ("PDSI") and Proved Developed Non-Producing ("PDNP") reserve estimates. Proved Developed reserves were estimated at 17,290.4 Mbbl oil and 58,897.1 MMcf gas (or 27,106.6 MBOE). Of the Proved Developed reserves, 26,945.6 MBOE were attributed to producing zones in existing wells and 160.9 MBOE were attributed to zones in existing wells not producing. Probable Undeveloped ("PROB") and Possible Undeveloped ("POSS") reserves were not evaluated in this report.

Future revenue was calculated prior to deducting state production taxes and ad valorem taxes. Future net cash flow (net operating income) was calculated after deducting these taxes, future capital costs and operating expenses, but before federal income taxes. Future net cash flow has been discounted at an annual rate of ten (10) percent, in accordance with SEC guidelines, to determine its "present worth". Present worth indicates the time value of money and should not be construed to represent an estimate of the fair market value of the properties by Cawley, Gillespie & Associates, Inc. ("CG&A").

The oil reserves include oil and condensate. Oil volumes are expressed in barrels (42 U.S. gallons). Gas volumes are expressed in thousands of standard cubic feet (Mcf) at contract temperature and pressure base. BOE (barrels of oil equivalent) is expressed as oil volumes in barrels plus gas volumes in Mcf divided by six (6) to convert to barrels.

Hydrocarbon Pricing

The base SEC oil and gas prices calculated for December 31, 2022 were \$94.14/bbl and \$6.357/MMBtu, respectively. As specified by the SEC, a company must use a 12-month average price calculated as the unweighted arithmetic average of each first-day-of-the-month price within the 12-month period prior to the end of the reporting period. The oil price is based upon WTI-Cushing spot prices (EIA) and the natural gas price was based on Henry Hub spot prices (Platts Gas Daily) starting January 3, 2022 and ending December 1, 2022.

Adjustments to oil and gas prices were applied as received from Vitesse Energy. Oil price differentials include adjustments for basis differential, transportation, and/or crude quality corrections. Gas price differentials include adjustments for basis differential and the BTU heating value of gas. Gas shrinkage was applied as provided and includes compression, processing, flaring and utilization losses.

After these pricing adjustments, the net realized prices over the life of the proved properties was estimated to be \$91.35/bbl for oil and \$7.983/Mcf for gas.

Economic Parameters

Ownership was accepted as furnished and has not been independently confirmed. CG&A performed a detailed audit of oil and gas price differentials, gas shrinkage, ad valorem taxes, severance taxes, lease operating expenses and future development costs as calculated and prepared by Vitesse Energy, and confirmed all commercial parameters appear to be reasonable and appropriate for this evaluation. Lease operating expenses were calculated based on historical lease operating statements. All economic parameters, including lease operating expenses and future development costs, were held constant (not escalated) throughout the life of these properties.

SEC Conformance and Regulations

The reserve classifications and the economic considerations used herein conform to the criteria of the SEC. The reserves and economics are predicated on regulatory agency classifications, rules, policies, laws, taxes and royalties currently in effect except as noted herein. Government policies and market conditions

different from those employed in this report may cause (1) the total quantity of oil or gas to be recovered, (2) actual production rates, (3) prices received, or (4) operating and capital costs to vary from those presented in

Vitesse Energy, LLC January 9, 2023 Page 3

this report. However, we do not anticipate nor are we aware of any legislative changes or restrictive regulatory actions that may impact the recovery of reserves.

This evaluation includes 1,128 commercial proved undeveloped locations. Each of these drilling locations proposed as part of Vitesse Energy's development plans conforms to the proved undeveloped standards as set forth by the SEC. In our opinion, the operators of these drills have indicated they have reasonably certain intent to complete this development plan within the next five (5) years. Furthermore, Vitesse Energy and the other operators have demonstrated through their actions that they have the proper company staffing, financial backing and prior development success to ensure this development plan will be fully executed.

Reserve Estimation Methods

Reserves for proved developed producing wells were estimated using production performance methods for the vast majority of properties. Certain new producing properties with very little production history were forecast using a combination of production performance and analogy to similar production, both of which are considered to provide a relatively high degree of accuracy.


All reserve estimates involve an assessment of the uncertainty relating to the likelihood that the actual remaining quantities recovered will be greater or less than the estimated quantities determined as of the date the estimate is made. The uncertainty depends mainly on the amount of the reliable geologic and engineering data available at the time of the estimate and the interpretation of such data, as well as the inherent uncertainties attributable to variations in reservoir and rock quality, offset drainage, mechanical wellbore integrity among others. The relative degree of uncertainty may be conveyed by placing reserves into one of two principal classifications, either proved or unproved. Unproved reserves are less certain to be recovered than proved reserves, and may be further sub-classified as probable and possible reserves to denote progressively increasing uncertainty in their recoverability. This report addresses only the proved reserves attributable to the properties evaluated herein.

Non-producing reserve estimates, for both developed and undeveloped properties, were forecast using either volumetric or analogy methods, or a combination of both. These methods provide a relatively high degree of accuracy for predicting proved developed non-producing and undeveloped reserves for Vitesse Energy's properties, due to the mature nature of their properties targeted for development and an abundance of subsurface control data. The assumptions, data, methods and procedures used herein are appropriate for the purpose served by this report.

General Discussion

The estimates and forecasts were based upon interpretations of data furnished by your office and available from our files. To some extent information from public records has been used to check and/or supplement these data. The basic engineering and geological data were subject to third party reservations and qualifications. Nothing has come to our attention, however, that would cause us to believe that we are not justified in relying on such data. All estimates represent our best judgment based on the data available at the time of preparation. Due to inherent uncertainties in future production rates, commodity prices and geologic conditions, it should be realized that the reserve estimates, the reserves actually recovered, the revenue derived therefrom and the actual cost incurred could be more or less than the estimated amounts.

An on-site field inspection of the properties has not been performed. The mechanical operation or condition of the wells and their related facilities have not been examined nor have the wells been tested by Cawley, Gillespie & Associates, Inc. Possible environmental liability related to the properties has not been investigated nor considered.



Vitesse Energy, LLC January 9, 2023 Page 4

Cawley, Gillespie & Associates, Inc. is a Texas Registered Engineering Firm (F-693), made up of independent registered professional engineers and geologists that have provided petroleum consulting services to the oil and gas industry for over 60 years. This evaluation was supervised by W. Todd Brooker, President at Cawley, Gillespie & Associates, Inc. and a State of Texas Licensed Professional Engineer (License #83462). We do not own an interest in the properties or *Vitesse Energy, LLC* and are not employed on a contingent basis. We have used all methods and procedures that we consider necessary under the circumstances to prepare this report. Our work-papers and related data utilized in the preparation of these estimates are available in our office.

Yours very truly,

CAWLEY, GILLESPIE & ASSOCIATES, INC.
TEXAS REGISTERED ENGINEERING FIRM F-693

W. Todd Brooker, P. E.

President